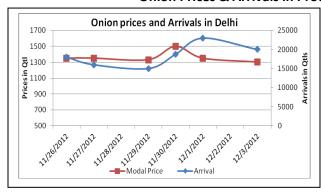
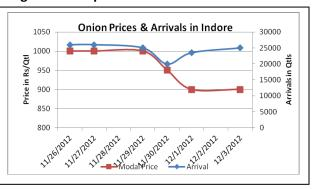
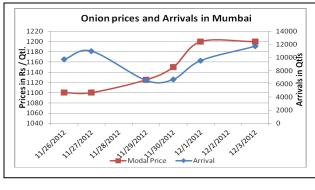
## **Onion Fundamentals:**

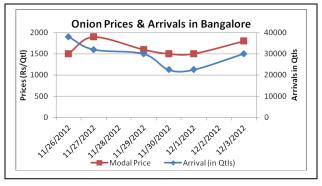
- In Hyderabad, onion is coming from local region and Maharashtra region which are contributing approximately 40% and 60%. Fresh onion is able to fetch a price of Rs 1500- Rs 1800/ quintal.
- In Lasalgaon market both fresh and stocked onion are arriving in market which are contributing approximately 40% and 60% respectively.
- According to trade sources major export demand is coming from Colombo, Dubai, Singapore and Malaysia where approximately 500 ton of onion is being supplied on weekly basis.
- In Bangalore, approximately 90% of fresh onions are arriving in market whereas rests 10% are stored onion. According to trade sources, prices are hovering in the range of Rs 1600 to Rs 2000/ quintal.

## **Onion Prices & Arrivals in Producing & Consumption Centers**









(Source: AGRIWATCH)

## Onion Prices & Arrivals in Major Mandis as on 03/12/2012

Mandi	Lasalgaon	Pimpalgaon	Pune	Mumbai	Indore	Bangalore	Belgaum
Price (in Qtl)	950	1250-1350	Closed	800-1500	500-1300	1600-2000	700-1700
Arrivals (in Qtl)	15000	20000	Closed	11740	25000	30000	9000

Onion Prices & Arrivals in Major Mandis as on 01/12/2012

Mandi	Lasalgaon	Pimpalgaon	Pune	Mumbai	Indore	Bangalore	Belgaum
Price (in Qtl)	900-1150	-	-	800-1500	500-1300	1400-1600	700-1700
Arrivals (in Qtl)	10000	-	-	9550	23500	22500	9000

\*Pimpalgaon and Pune markets remain closed on Saturday (Source: AGRIWATCH)





Onion Prices in major markets – Mandi vs. Retail as on 3<sup>rd</sup> December 2012

Centre Name	Min. Price (Rs/Qtl)	Max. Price (Rs/Qtl)	Model Price (Rs/Qtl)	Arrival (MT.)	Retail Price (Rs/Qtl)
ABOHAR	950	1270	1110	82	2000
AGRA	1000	1200	1100	120	2000
AHMEDABAD	500	1250	675	261	1700
AMRITSAR	1250	1600	1450	150	2000
BANGALORE	1800	2000	1900	1400	2500
BHOPAL	700	800	750	38	900
CHANDIGARH	800	1000	900	80	2000
CHENNAI	2000	2200	2100	520	2400
DEHRADUN	1680	1800	1750	32	2500
DELHI	1050	1687	1370	470	2000
GANGATOK	2000	2400	2300	3	2800
GUWAHATI	1800	2100	2050	95	2600
JAMMU	1600	1800	1700	90	2200
KOLKATA	1575	2000	1788	464	2500
LUCKNOW	800	900	850	27	1200
MUMBAI	800	1500	1200	1174	2000
PATNA	1300	1700	1500	45	2400
RAIPUR	1300	1600	1500	30	2000
RANCHI	1260	1600	1400	180	2000
SHIMLA	1600	1800	1700	11	2200
SRINAGAR	1500	1850	1750	150	2000
SURAT	1000	1100	1050	250	1600
TRIVANDRUM	2000	2200	2100	40	2700

(Source: NHB)

## Disclaimer

The information contained in this document has been compiled by Agriwatch from sources believed to be reliable, such as NHB, Agmarknet, etc. and directly from traders in mandis. However, users of this data are requested to use the information with due caution and crosscheck with other sources. This document is not, and should not be construed as an offer to sell or buy any commodities. This document may not be reproduced, distributed or published without the express consent of SFAC



