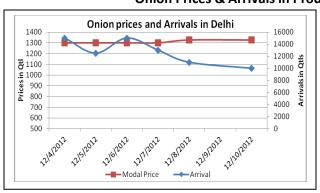
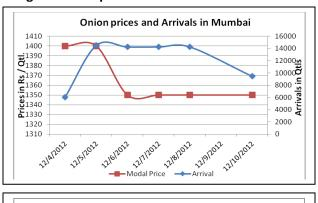
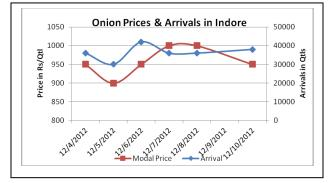
#### **Onion Fundamentals:**

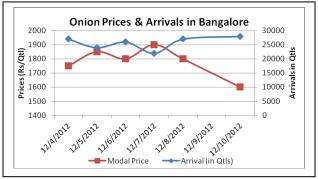
- In Jalandhar (Punjab), onion is coming from Nasik, Rajasthan and Indore. Prices are hovering in the range of Rs 1200 to Rs 1700/ quintal.
- According to NHRDF, harvesting of kharif onion in Ferozpur Jhirka area of Haryana and some parts of Odisha has started and arriving in the markets.
- In Kanpur, onion is coming from Maharashtra region only. Contribution of fresh onion to the total arrival is approximately 70% which is able to fetch a price of Rs 1600- Rs 1700/ quintal.
- In Delhi, fresh onion is coming from Maharashtra, Gujarat and Rajasthan which are contributing approximately 80% to the total arrival. According to trade sources, stored onion is coming from Maharashtra region only which is of average quality.

## **Onion Prices & Arrivals in Producing & Consumption Centers**









(Source: AGRIWATCH)

# Onion Prices & Arrivals in Major Mandis as on 10/12/2012

Mandi	Lasalgaon	Pimpalgaon	Pune	Mumbai	Indore	Bangalore	Belgaum
Price (in Qtl)	1400-1600	1300-1350	1200-1400	1000-1700	500-1400	1400-1800	800-1900
Arrivals (in Qtl)	9000	18000	5000	9450	38000	28000	5000

Onion Prices & Arrivals in Major Mandis as on 08/12/2012

Mandi	Lasalgaon	Pimpalgaon	Pune	Mumbai	Indore	Bangalore	Belgaum
Price (in Qtl)	1350-1400	Closed	Closed	1000-1700	500-1500	1600-2000	800-1900
Arrivals (in Qtl)	9000	Closed	Closed	14250	36000	27000	5000

(Source: AGRIWATCH)





# Onion Prices in major markets – Mandi vs. Retail as on 10<sup>th</sup> December 2012

Centre Name	Min. Price (Rs/Qtl)	Max. Price (Rs/Qtl)	Modal Price (Rs/Qtl)	Arrival (MT.)	Retail Price (Rs/Qtl)
AGRA	800	1000	900	160	1800
AMRITSAR	1200	1400	1300	150	2500
BARAUT	1200	1300	1250	2	1700
BHOPAL	750	850	800	55	900
CHANDIGARH	1200	1400	1300	75	2200
GANGATOK	2000	2400	2300	4	2800
GUWAHATI	2140	2350	2320	110	2800
JAIPUR	1000	1100	1055	158	1600
JAMMU	1700	1800	1750	90	2100
LUCKNOW	1200	1400	1300	13	1700
MUMBAI	1000	1700	1350	945	2000
NAGPUR	1000	1500	1300	260	1800
NASIK	1300	1400	1360	80	1600
PATNA	1200	1800	1500	60	2400
PIMALGAON	1250	1350	1310	50	1600
PUNE	1000	1500	1250	973	1700
RAIPUR	1250	1600	1500	27	2000
RANCHI	1500	1800	1680	200	2200
SHIMLA	1900	2200	2000	12	2500
SRINAGAR	1650	1900	1700	160	2000
TRIVANDRUM	2000	2200	2100	40	2700

(Source: NHB)

## Disclaimer

The information contained in this document has been compiled by Agriwatch from sources believed to be reliable, such as NHB, Agmarknet, etc. and directly from traders in mandis. However, users of this data are requested to use the information with due caution and crosscheck with other sources. This document is not, and should not be construed as an offer to sell or buy any commodities. This document may not be reproduced, distributed or published without the express consent of SFAC



