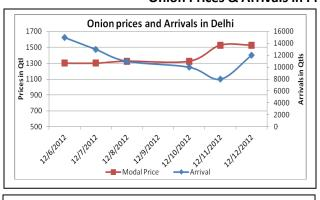
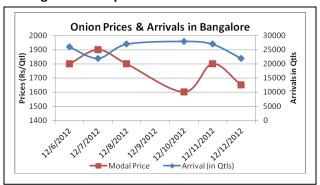
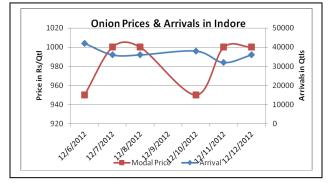
#### **Onion Fundamentals:**

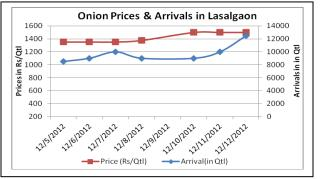
- In Bangalore, onion is arriving in market from local region only where fresh onion is contributing approximately 85% to the total arrival. Prices are hovering in the range of Rs 1650 to Rs 1850/quintal.
- In Belgaum (Karnataka), onion is coming from local region and Maharashtra region which are contributing approximately 85% and 15% respectively. According to trade sources, prices are expected to rise in a couple of weeks.
- In Ludhiana, onion is mainly coming from Alwar (Rajasthan) and Nasik region. Prices are hovering in the range of Rs 1100 to Rs 1400/ quintal.
- Meanwhile in retail market Prices of onion are hovering in the range of Rs 900 to Rs 2400/ quintal.
  Maximum prices were seen in Chennai at Rs 2400/ quintal and lowest prices were recorded in Bhopal at Rs 900/ quintal.

### **Onion Prices & Arrivals in Producing & Consumption Centers**









(Source: AGRIWATCH)

## Onion Prices & Arrivals in Major Mandis as on 12/12/2012

Mandi	Lasalgaon	Pimpalgaon	Pune	Mumbai	Indore	Bangalore	Belgaum
Price (in Qtl)	1450-1550	1300-1400	1400-1600	1000-1700	500-1500	1500-1800	800-1900
Arrivals (in Qtl)	12500	20000	8000	10700	36000	22000	6000

Onion Prices & Arrivals in Major Mandis as on 11/12/2012

Mandi	Lasalgaon	Pimpalgaon	Pune	Mumbai	Indore	Bangalore	Belgaum
Price (in Qtl)	1450-1550	1350-1400	1400-1600	1100-1700	500-1500	1600-2000	800-1900
Arrivals (in Qtl)	10000	17500	7000	5300	32000	27000	5000

(Source: AGRIWATCH)





# Onion Prices in major markets – Mandi vs. Retail as on 11<sup>th</sup> December 2012

Centre Name	Min. Price (Rs/Qtl)	Max. Price (Rs/Qtl)	Modal Price (Rs/Qtl)	Arrival (MT.)	Retail Price (Rs/Qtl)
INATITE	1800	2000	1910	90	2200
AGRA	600	800	700	128	1200
AHMEDABAD	650	1400	1025	256	1600
AMRITSAR	750	900	850	170	1500
BANGALORE	1200	1400	1300	3500	1800
BARAUT	1000	1100	1050	2	1400
BHOPAL	750	850	800	60	900
CHANDIGARH	950	1100	1025	60	2000
CHENNAI	1800	2000	1900	450	2400
DEHRADUN	1232	1388	1375	30	2000
DELHI	625	1625	1125	330	2000
GANGATOK	1500	1700	1600	4	2200
GUWAHATI	1550	1650	1600	100	2000
HYDERABAD	700	900	800	140	1300
JAIPUR	1200	1300	1260	110	1600
JAMMU	1400	1600	1500	82	2000
KOLKATA	1000	1750	1375	3264	2000
LUCKNOW	1050	1250	1150	30	1700
MUMBAI	1000	1400	1200	1540	2000
NAGPUR	1250	1375	1313	260	1800
NASIK	1100	1300	1210	70	1500
PATNA	1000	1100	1050	165	1800
PIMALGAON	1150	1250	1210	80	1450
RAIPUR	950	1300	1260	39	1800
RANCHI	1175	1500	1380	250	1800
SHIMLA	1600	1800	1700	14	2000
SRINAGAR	1250	1500	1400	100	2000
SURAT	1200	1300	1250	240	2000
TRIVANDRUM	1600	1800	1700	30	2200

(Source: NHB)

#### Disclaimer

The information contained in this document has been compiled by Agriwatch from sources believed to be reliable, such as NHB, Agmarknet, etc. and directly from traders in mandis. However, users of this data are requested to use the information with due caution and crosscheck with other sources. This document is not, and should not be construed as an offer to sell or buy any commodities. This document may not be reproduced, distributed or published without the express consent of SFAC



