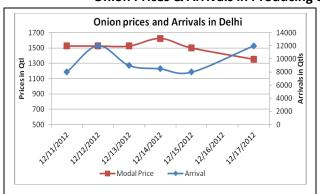
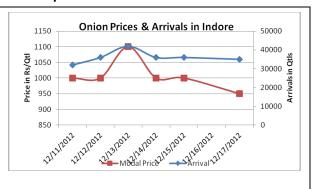
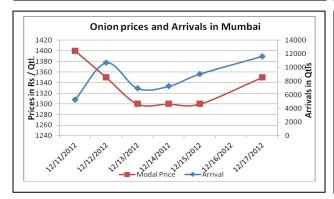
Onion Fundamentals:

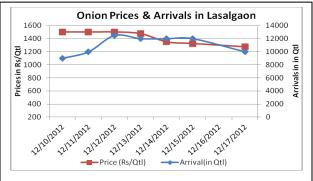
- In Lasalgaon (Maharashtra), most of the trades took place at Rs1380/ quintal because of fresh and good quality of onion available in market. As in the starting of this month, prices were ruling around Rs 1300/ quintal.
- According to trade sources in Maharashtra, arrivals have decreased compared to previous year. This is due to drop in kharif onion production. This is getting reflected in the prices which are high.
- In Bangalore, onion is arriving in market from local region only where fresh onion is contributing approximately 85% to the total arrival. Prices are hovering in the range of Rs 1650 to Rs 1850/ quintal.
- Meanwhile in retail market and wholesale market, fresh onion is arriving in market from Maharashtra,
 Rajasthan and Madhya Pradesh.

Onion Prices & Arrivals in Producing & Consumption Centers









(Source: AGRIWATCH)

Onion Prices & Arrivals in Major Mandis as on 17/12/2012

Mandi	Lasalgaon	Pimpalgaon	Pune	Mumbai	Indore	Bangalore	Belgaum
Price (in Qtl)	1250-1300	1100-1200	600-1500	1100-1600	500-1400	1500-1800	1000-1900
Arrivals (in Qtl)	10000	24000	15000	11650	35000	24000	4000

Onion Prices & Arrivals in Major Mandis as on 15/12/2012

Mandi	Lasalgaon	Pimpalgaon	Pune	Mumbai	Indore	Bangalore	Belgaum
Price (in Qtl)	1300-1350	Closed	Closed	-	500-1500	1400-1800	1000-1900
Arrivals (in Qtl)	12000	Closed	Closed	-	36000	26000	4000

(Source: AGRIWATCH)





Onion Prices in major markets – Wholesale vs. Retail as on 14th December 2012

NORTH ZONE	Retail Price (Rs/Kg)	Wholesale Price (Rs/Qtl)	WEST ZONE	Retail Price (Rs/Kg)	Wholesale Price (Rs/Qtl)
CHANDIGARH	14	1300	RAIPUR	16	1300
DELHI	20	988	PANAJI	NR	NR
HISAR	20	1800	AHMEDABAD	12	800
KARNAL	14	1200	RAJKOT	15	1355
SHIMLA	22	1800	BHOPAL	NR	NR
MANDI	17	1600	INDORE	15	950
SRINAGAR	20	NR	GWALIOR	15	1200
JAMMU	20	1600 JABALPUR		8	600
AMRITSAR	19	1700	MUMBAI	20	1400
LUDHIANA	NR	NR	NAGPUR	20	933
BATHINDA	NR	NR	JAIPUR	18	1000
LUCKNOW	15	1200	JODHPUR	12	800
KANPUR	16	1400	КОТА	8	600
VARANASI	20		1800	SOUTH ZONE	
AGRA	15	1300	PORT BLAIR	30	2500
DEHRADUN	20	1300	HYDERABAD	16	1400
EAST ZONE			VIJAYWADA	20	1850
PATNA	14	1200	BENGALURU	23	2100
BHAGALPUR	NR	NR	DHARWAD	21	1900
RANCHI	24	NR	T.PURAM	45	4100
BHUBANESHWAR	22	1900	ERNAKULAM	54	4900
CUTTACK	21	1800	KOZHIKODE	51	4400
SAMBALPUR	20	1700	PUDUCHERRY	20	1800
KOLKATA	22	1400	CHENNAI	22	1800
SILIGURI	24	1900	DINDIGUL	20	1700

Disclaimer

The information contained in this document has been compiled by Agriwatch from sources believed to be reliable, such as NHB, Agmarknet, etc. and directly from traders in mandis. However, users of this data are requested to use the information with due caution and crosscheck with other sources. This document is not, and should not be construed as an offer to sell or buy any commodities. This document may not be reproduced, distributed or published without the express consent of SFAC



