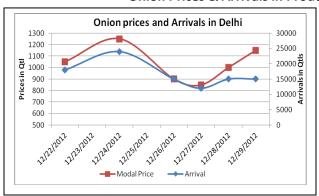
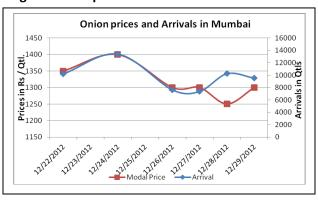
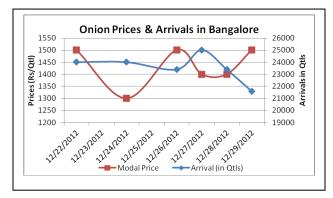
#### **Onion Fundamentals:**

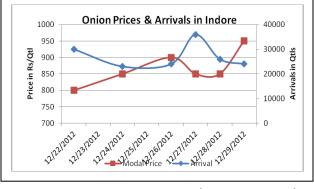
- According to trade sources in Maharashtra, prices have improved this week after being volatile throughout last week. Also, there was demand from Kolkata and Bangladesh this week.
- According to news sources, export demand is good especially from Srilanka. Exports to the South-East
  Asian region has been hit by problems at JNPT. As cargo movement at JNPT has affected due to
  workers strike.
- In Delhi, onion is mainly coming from Nasik and Khairthal near Alwar in Rajasthan. Average prices have increased to Rs 1100/ quintal from Rs 900/ quintal in last three days. The reason for increase in price is because of foggy weather which is creating problem in transportation.
- In Belgaum (Karnataka), onion is arriving in market from local region and Maharashtra region which are contributing approximately 85% and 15% respectively.

## **Onion Prices & Arrivals in Producing & Consumption Centers**









(Source: AGRIWATCH)

## Onion Prices & Arrivals in Major Mandis as on 29/12/2012

Mandi	Lasalgaon	Pimpalgaon	Pune	Mumbai	Indore	Bangalore	Belgaum
Price (in Qtl)	1200-1400	Closed	Closed	1100-1500	500-1400	1400-1600	600-1700
Arrivals (in Qtl)	16000	Closed	Closed	9550	24000	21600	4000

# Onion Prices & Arrivals in Major Mandis as on 28/12/2012

Mandi	Lasalgaon	Pimpalgaon	Pune	Mumbai	Indore	Bangalore	Belgaum
Price (in Qtl)	1200-1400	1150-1250	800-1600	1000-1500	500-1200	1200-1600	Closed
Arrivals (in Qtl)	16000	20000	10000	10250	26000	23400	Closed

(Source: AGRIWATCH)





Onion Prices in major markets – Wholesale vs. Retail as on 29<sup>th</sup> December 2012

Centre	Wholesale Prices (Rs/ qtl)	Retail Price (Rs/ kg)	Centre	Wholesale Prices (Rs/ qtl)	Retail Price (Rs/ kg)
NORTH ZONE			EAST ZONE		
CHANDIGARH	1300	14	PATNA	1600	18
DELHI	975	22	BHAGALPUR	1800	20
HISAR	1800	20	RANCHI	NR	22
KARNAL	1300	15	BHUBANESHWAR	1700	20
SHIMLA	1600	20	CUTTACK	1680	20
MANDI	1500	18	SAMBALPUR	1500	18
SRINAGAR	NR	25	KOLKATA	1300	18
JAMMU	1650	20	SILIGURI	1500	18
AMRITSAR	1600	20	NORTH-EAST ZONE		
LUDHIANA	NR	NR	ITANAGAR	NR	NR
BATHINDA	1200	18	GUWAHATI	1800	24
LUCKNOW	1200	15	SHILLONG	NR	NR
KANPUR	1400	16	AIZWAL	NR	NR
VARANASI	1800	20	DIMAPUR	NR	NR
AGRA	1300	15	AGARTALA	2300	22
DEHRADUN	1500	21	SOUTH ZONE		
WEST ZONE			PORT BLAIR	2500	36
RAIPUR	NR	NR	HYDERABAD	1600	18
PANAJI	NR	NR	VIJAYWADA	1733	19
AHMEDABAD	800	12	BENGALURU	2000	22
RAJKOT	1200	14	DHARWAD	1950	22
BHOPAL	1000	12	T.PURAM	4500	50
INDORE	NR	14	ERNAKULAM	4900	53
GWALIOR	NR	NR	KOZHIKODE	4200	50
JABALPUR	NR	NR	PUDUCHERRY	1800	20
MUMBAI	1300	18	CHENNAI	1600	20
NAGPUR	955	19	DINDIGUL	1700	20

(Source: State Civil Supplies Dept)

#### Disclaimer

The information contained in this document has been compiled by Agriwatch from sources believed to be reliable, such as NHB, Agmarknet, etc. and directly from traders in mandis. However, users of this data are requested to use the information with due caution and crosscheck with other sources. This document is not, and should not be construed as an offer to sell or buy any commodities. This document may not be reproduced, distributed or published without the express consent of SFAC



