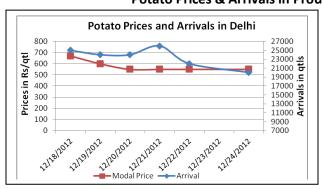
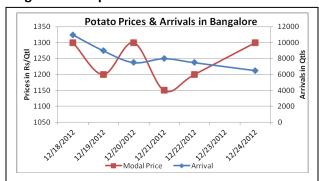
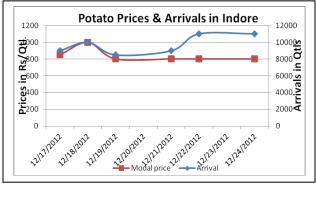
Potato Fundamentals:

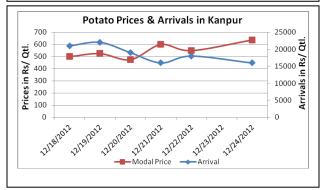
- In U.P, prices have increased to 1300/ quintal from 975/ quintal because of unfavorable weather condition for harvesting (fog) in last 2-3 days. If this fog happens to continue, prices may rise ahead as it is obstacle for harvesting of new crop.
- In MCX, potato futures prices have jumped by 15-20/Qtl in last 2-3 days due to delay in harvesting because of foggy & chilled weather in UP and Punjab region.
- In Sirsaganj and Shikohabad region of U.P, cold storage potatoes are still left and expected to get over by end of this week. Prices are hovering in the range of Rs 900- Rs 1000/ quintal.
- In Indore, average prices are moving in the range of Rs 800/ quintal and arrivals are moving in the range of 9000- 11000 quintals from last 3-4 days.

Potato Prices & Arrivals in Producing & Consumption Centers









(Source: AGRIWATCH)

Potato Prices & Arrivals in major Mandi as on 24/12/2012

Mandi	Ludhiana	Khandauli	Farrukhabad	Kanpur	Indore	Ahmedabad	Bangalore
Price (in QtI)	Closed	1200-1300	400-450	625-650	500-1100	500-1200	800-1800
Arrivals (in Qtl)		5000	10800	16000	11000	12033	1000

Potato Prices & Arrivals in major Mandi as on 22/12/2012

Mandi	Ludhiana	Khandauli	Farrukhabad	Kanpur	Indore	Ahmedabad	Bangalore
Price (in QtI)	360-400	1100-1300	350-450	500-600	500-1100	500-1250	600-1800
Arrivals (in Qtl)	4000	6000	22500	18000	11000	15071	7500

(Source: Agriwatch)





26 December, 2012

MCX- Potato Futures Analysis: (as on 24th Dec 2012)

Symbol	Exchange	Expiry Date	Today's Close Price	Previous Close Price	Net Change	Today's Open Interest	Previous Day Open Interest	Change
POTATO	MCX	15-Mar-13	732	715.6	16.40	16650	16080	570
POTATO	MCX	15-Apr-13	690.2	676.2	14.00	10950	10740	210
POTATO	MCX	15-May-12	690.6	673.5	17.10	13800	13530	270
				Total				1050

(Source: MCX)

Daily Price Chart of MCX- Agra March Contract:



(Source: AGRIWATCH)

In MCX, March contract prices have broken the long term resistance of 731 levels. It is expected that markets participants are interested and taking buying positions. Now the support is level of 726 and prices are expected to increase ahead as Relative Strength Index (RSI) is in upward direction. Derivative data also shows buy positions build up in all contracts through increase in open interest and prices.





Potato Prices in major markets – Wholesale vs. Retail as on 24th December 2012

Centre	Wholesale	Retail Price	Centre	Wholesale Prices	• •	
	Prices (Rs/ qtl)	(Rs/ kg)		(Rs/ qtl)	kg)	
NORTH ZONE			EAST ZONE			
CHANDIGARH	900	10	PATNA	1300	15	
DELHI	550	15	BHAGALPUR	1000	12	
HISAR	800	9	RANCHI	NR	NR	
KARNAL	810	10	BHUBANESHWAR	820	12	
SHIMLA	2000	14	CUTTACK	800	10	
MANDI	1400	16	SAMBALPUR	800	14	
SRINAGAR	NR	20	KOLKATA	1100	13	
JAMMU	700	15	SILIGURI	800	12	
AMRITSAR	1100	15	NORTH-EAST ZONE			
LUDHIANA	NR	NR	ITANAGAR	NR	NR	
BATHINDA	400	9	GUWAHATI	1000	14	
LUCKNOW	800	10	SHILLONG	1300	18	
KANPUR	600	8	AIZWAL	2200	30	
VARANASI	1500	16	DIMAPUR	1500	20	
AGRA	900	10	AGARTALA	1450	19	
DEHRADUN	900	14	SOUTH ZONE			
WEST ZONE			PORT BLAIR	2100	24	
RAIPUR	1400	16	HYDERABAD	1600	18	
PANAJI	NR	NR	VIJAYWADA	1567	18	
AHMEDABAD	1300	18	BENGALURU	1700	19	
RAJKOT	1325	16	DHARWAD	1600	18	
BHOPAL	1300	15	T.PURAM	2700	30	
INDORE	NR	12	ERNAKULAM	2500	27	
GWALIOR	900	10	KOZHIKODE	2000	23	
JABALPUR	NR	NR	PUDUCHERRY	2000	22	
MUMBAI	1050	15	CHENNAI	1600	20	
NAGPUR	1305	19	DINDIGUL	2300	25	
JAIPUR	600	11	THIRUCHIRAPALLI	1900	20	

(Source: State Civil Supplies Dept)

Disclaimer

The information contained in this document has been compiled by Agriwatch from sources believed to be reliable, such as NHB, Agmarknet, etc. and directly from traders in mandis. However, users of this data are requested to use the information with due caution and crosscheck with other sources. This document is not, and should not be construed as an offer to sell or buy any commodities. This document may not be reproduced, distributed or published without the express consent of SFAC



