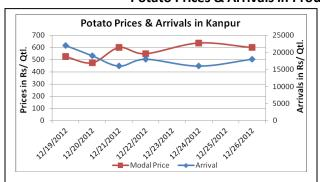
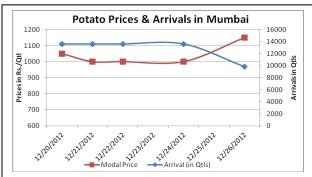
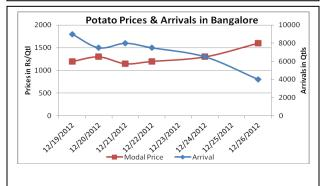
#### **Potato Fundamentals:**

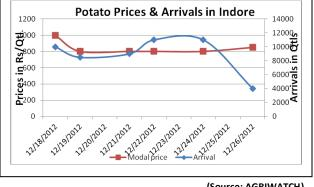
- In MCX, potato futures prices have jumped to 743 level from a level of 715 in last 2-3 days due to delay in harvesting because of foggy & chilled weather in UP and Punjab region.
- In Sirsaganj and Shikohabad region of U.P, cold storage potatoes are still left and expected to get over by end of this week. Prices are hovering in the range of Rs 900- Rs 1000/ quintal.
- In Kanpur, potato rabi crop area is almost similar like last year. According to trade sources, prices are hovering in the range of Rs 600 to Rs 750/ quintal.
- In Hyderabad, potatoes are coming from local region and Agra which are contributing approximately 25% and 75% to the total arrival. According to trade sources, potatoes from Agra are able to fetch maximum prices of Rs 1300/ quintal.

#### **Potato Prices & Arrivals in Producing & Consumption Centers**









(Source: AGRIWATCH)

#### Potato Prices & Arrivals in major Mandi as on 26/12/2012

| Mandi             | Ludhiana | Khandauli | Farrukhabad | Kanpur  | Indore   | Ahmedabad | Bangalore |
|-------------------|----------|-----------|-------------|---------|----------|-----------|-----------|
| Price (in Qtl)    | 400-500  | 800-1100  | 370-435     | 550-650 | 500-1200 | 500-1250  | 1000-2200 |
| Arrivals (in Qtl) | 2500     | 15000     | 11500       | 18000   | 40000    | 7827      | 4000      |

## Potato Prices & Arrivals in major Mandi as on 24/12/2012

| Mandi             | Ludhiana | Khandauli | Farrukhabad | Kanpur  | Indore   | Ahmedabad | Bangalore |
|-------------------|----------|-----------|-------------|---------|----------|-----------|-----------|
| Price (in Qtl)    | Closed   | 1200-1300 | 400-450     | 625-650 | 500-1100 | 500-1200  | 800-1800  |
| Arrivals (in Qtl) |          | 5000      | 10800       | 16000   | 11000    | 12033     | 1000      |

(Source: Agriwatch)





27 December, 2012

## MCX- Potato Futures Analysis: (as on 26th Dec 2012)

| Symbol | Exchange | Expiry Date | Today's<br>Close Price | Previous<br>Close Price | Net Change | Today's<br>Open<br>Interest | Previous<br>Day Open<br>Interest | Change |
|--------|----------|-------------|------------------------|-------------------------|------------|-----------------------------|----------------------------------|--------|
| POTATO | MCX      | 15-Mar-13   | 744                    | 732                     | 12.00      | 17100                       | 16650                            | 450    |
| POTATO | MCX      | 15-Apr-13   | 695.5                  | 690.2                   | 5.30       | 11010                       | 10950                            | 60     |
| POTATO | MCX      | 15-May-12   | 698                    | 690.6                   | 7.40       | 15240                       | 13800                            | 1440   |
|        |          |             |                        | Total                   |            |                             |                                  | 1950   |

(Source: MCX)

### **Daily Price Chart of MCX- Agra March Contract:**



(Source: AGRIWATCH)





# Potato Prices in major markets – Wholesale vs. Retail as on 26<sup>th</sup> December 2012

| Centre     | Wholesale Prices<br>(Rs/ qtl) | Retail Price<br>(Rs/ kg) | Centre          | Wholesale<br>Prices (Rs/<br>qtl) | Retail Price<br>(Rs/kg) |
|------------|-------------------------------|--------------------------|-----------------|----------------------------------|-------------------------|
| NORTH ZONE |                               |                          | EAST ZONE       |                                  |                         |
| CHANDIGARH | 800                           | 9                        | PATNA           | 1100                             | 13                      |
| DELHI      | 725                           | 13                       | BHAGALPUR       | 1000                             | 12                      |
| HISAR      | NR                            | NR                       | RANCHI          | NR                               | NR                      |
| KARNAL     | NR                            | NR                       | BHUBANESHWAR    | 850                              | 12                      |
| SHIMLA     | 750                           | 10                       | CUTTACK         | 830                              | 12                      |
| MANDI      | 1400                          | 16                       | SAMBALPUR       | 900                              | 12                      |
| SRINAGAR   | NR                            | 20                       | KOLKATA         | 1200                             | 13                      |
| JAMMU      | 700                           | 16                       | SILIGURI        | 800                              | 10                      |
| AMRITSAR   | 700                           | 11                       | NORTH-EAST ZONE |                                  |                         |
| LUDHIANA   | 800                           | 10                       | ITANAGAR        | NR                               | NR                      |
| BATHINDA   | 400                           | 9                        | GUWAHATI        | 900                              | 14                      |
| LUCKNOW    | 800                           | 10                       | SHILLONG        | NR                               | NR                      |
| KANPUR     | 600                           | 8                        | AIZWAL          | NR                               | NR                      |
| VARANASI   | 1500                          | 16                       | DIMAPUR         | NR                               | NR                      |
| AGRA       | 900                           | 10                       | AGARTALA        | 1650                             | 19                      |
| DEHRADUN   | 900                           | 14                       | SOUTH ZONE      |                                  |                         |
| WEST ZONE  |                               |                          | PORT BLAIR      | NR                               | NR                      |
| RAIPUR     | 1400                          | 16                       | HYDERABAD       | 1600                             | 18                      |
| PANAJI     | NR                            | NR                       | VIJAYWADA       | 1550                             | 17                      |
| AHMEDABAD  | 1300                          | 18                       | BENGALURU       | 1700                             | 19                      |
| RAJKOT     | 1200                          | 15                       | DHARWAD         | 1600                             | 18                      |
| BHOPAL     | 1300                          | 15                       | T.PURAM         | 2500                             | 27                      |
| INDORE     | 900                           | NR                       | ERNAKULAM       | 2500                             | 27                      |
| GWALIOR    | NR                            | NR                       | KOZHIKODE       | 2000                             | 23                      |
| JABALPUR   | 800                           | 10                       | PUDUCHERRY      | 2000                             | 22                      |
| MUMBAI     | 1050                          | 15                       | CHENNAI         | 1600                             | 20                      |
| NAGPUR     | 1305                          | 19                       | DINDIGUL        | 2300                             | 25                      |
| JAIPUR     | NR                            | NR                       | THIRUCHIRAPALLI | 1900                             | 16                      |

(Source: State Civil Supplies Dept)

#### Disclaimer

The information contained in this document has been compiled by Agriwatch from sources believed to be reliable, such as NHB, Agmarknet, etc. and directly from traders in mandis. However, users of this data are requested to use the information with due caution and crosscheck with other sources. This document is not, and should not be construed as an offer to sell or buy any commodities. This document may not be reproduced, distributed or published without the express consent of SFAC



