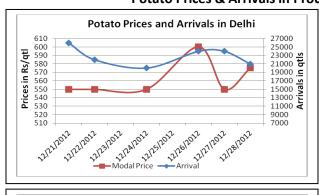
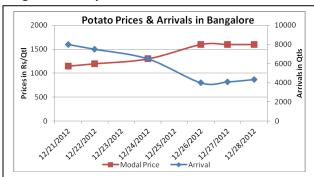
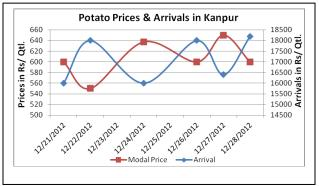
Potato Fundamentals:

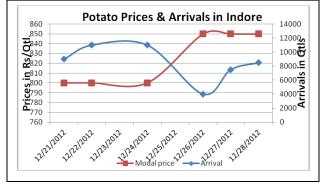
- In Khandauli (U.P), fresh potato prices are hovering in the range of Rs 800- Rs 1000/ quintal whereas cold storage potato prices are in the range of Rs 1000- Rs 1200/ quintal.
- According to trade sources in Khandauli (U.P), cold storage potatoes which are about to over are fetching highest price because of their high demand from Karnataka region.
- In Delhi potatoes are coming from Punjab, U.P and Bihar which are contributing approximately 75%, 10% and 5% respectively.
- In West Bengal, still 1%-2% of potatoes are still left in cold storages. Fresh Potato crop from local region has started arriving in market and it is expected that it will pick up pace in a couple of weeks.

Potato Prices & Arrivals in Producing & Consumption Centers









(Source: AGRIWATCH)

Potato Prices & Arrivals in major Mandi as on 28/12/2012

| Mandi | Ludhiana | Khandauli | Farrukhabad | Kanpur | Indore | Ahmedabad | Bangalore |
|-------------------|----------|-----------|-------------|---------|----------|-----------|-----------|
| Price (in QtI) | 400-460 | 800-1200 | 400-430 | 550-650 | 500-1200 | 700-1250 | 1300-1900 |
| Arrivals (in Qtl) | 3000 | 21000 | 32000 | 18200 | 8500 | 8292 | 4350 |

Potato Prices & Arrivals in major Mandi as on 27/12/2012

| | • | | • | | | | |
|-------------------|----------|-----------|-------------|---------|----------|-----------|-----------|
| Mandi | Ludhiana | Khandauli | Farrukhabad | Kanpur | Indore | Ahmedabad | Bangalore |
| Price (in QtI) | 400-480 | 800-1000 | 400-445 | 600-700 | 500-1200 | 650-1250 | 1000-2200 |
| Arrivals (in Qtl) | 3500 | 10000 | 37500 | 16400 | 7500 | 7089 | 4100 |

(Source: Agriwatch)





MCX- Potato Futures Analysis: (as on 28th Dec 2012)

| Symbol | Exchange | Expiry Date | Today's Close Price | | Net Change | Today's Open Interest | Previous Day Open Interest | Change |
|--------|----------|-------------|------------------------|-------|------------|-----------------------------|----------------------------------|--------|
| POTATO | MCX | 15-Mar-13 | 767.1 | 758 | 9.10 | 19410 | 18060 | 1350 |
| POTATO | MCX | 15-Apr-13 | 724.5 | 716.1 | 8.40 | 10950 | 11580 | -630 |
| POTATO | MCX | 15-May-12 | 723.2 | 717 | 6.20 | 20100 | 18420 | 1680 |
| | | | | Total | | | | 2400 |

(Source: MCX)

In MCX, March and May future contracts prices and open interest are continuously increasing from last 3-4 days which suggest long build up that means market participants are taking buy positions in all the contracts. In MCX, April contract prices are increasing and open interest is declining which suggests short covering in market due to rise in prices.

Daily Price Chart of MCX- Agra March Contract:



(Source: AGRIWATCH)

The technical chart of Potato March contract shows clear upward movement and prices could go up to 780-790 level if the fundamental reason of delay in harvesting and transport due to foggy weather is not clear. On lower side, support would be found near 740 levels which was strong resistance earlier.





Potato Prices in major markets – Wholesale vs. Retail as on 28th December 2012

| Centre | Wholesale Prices (Rs/ qtl) | Retail Price (Rs/ kg) | Centre | Wholesale Prices (Rs/ qtl) | Retail Price (Rs/ kg) |
|------------|-------------------------------|--------------------------|-----------------|-------------------------------|--------------------------|
| NORTH ZONE | | | EAST ZONE | | |
| CHANDIGARH | 800 | 9 | PATNA | 1100 | 13 |
| DELHI | 638 | 13 | BHAGALPUR | NR | NR |
| HISAR | 800 | 9 | RANCHI | NR | 12 |
| KARNAL | 700 | 9 | BHUBANESHWAR | 870 | 12 |
| SHIMLA | 750 | 10 | CUTTACK | 830 | 12 |
| MANDI | 1400 | 16 | SAMBALPUR | 840 | 12 |
| SRINAGAR | NR | 20 | KOLKATA | 1000 | 12 |
| JAMMU | 700 | 18 | SILIGURI | 800 | 10 |
| AMRITSAR | 700 | 11 | NORTH-EAST ZONE | | |
| LUDHIANA | NR | NR | ITANAGAR | NR | NR |
| BATHINDA | 400 | 9 | GUWAHATI | 900 | 14 |
| LUCKNOW | 800 | 10 | SHILLONG | NR | NR |
| KANPUR | 600 | 8 | AIZWAL | NR | NR |
| VARANASI | 1000 | 11 | DIMAPUR | NR | NR |
| AGRA | 900 | 10 | AGARTALA | 1650 | 19 |
| DEHRADUN | 800 | 12 | SOUTH ZONE | | |
| WEST ZONE | | | PORT BLAIR | 2100 | 24 |
| RAIPUR | NR | NR | HYDERABAD | 1600 | 18 |
| PANAJI | NR | NR | VIJAYWADA | 1550 | 17 |
| AHMEDABAD | 1300 | 18 | BENGALURU | 1700 | 19 |
| RAJKOT | 1250 | 15 | DHARWAD | 1500 | 17 |
| BHOPAL | 1300 | 15 | T.PURAM | 2500 | 27 |
| INDORE | NR | NR | ERNAKULAM | 2500 | 27 |
| GWALIOR | NR | NR | KOZHIKODE | 2000 | 23 |
| JABALPUR | NR | NR | PUDUCHERRY | 2100 | 24 |
| MUMBAI | 1150 | 17 | CHENNAI | 1600 | 20 |
| NAGPUR | 1305 | 19 | DINDIGUL | 2300 | 25 |
| JAIPUR | 600 | 11 | THIRUCHIRAPALLI | 1900 | 16 |

(Source: State Civil Supplies Dept)

Disclaimer

The information contained in this document has been compiled by Agriwatch from sources believed to be reliable, such as NHB, Agmarknet, etc. and directly from traders in mandis. However, users of this data are requested to use the information with due caution and crosscheck with other sources. This document is not, and should not be construed as an offer to sell or buy any commodities. This document may not be reproduced, distributed or published without the express consent of SFAC



