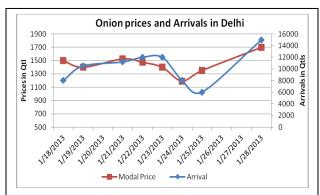
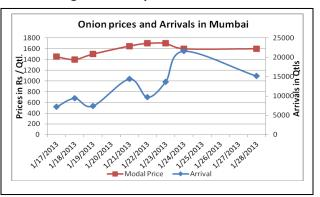
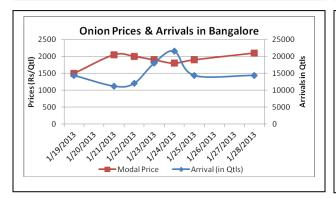
Onion Fundamentals:

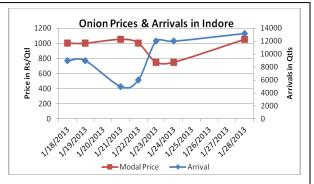
- In Pune, prices in wholesale market have dropped to Rs 1600/ quintal from Rs 1700/ quintal in last 2-3 days but retail prices are still hovering in the range of Rs 2500 to Rs 3000/ quintal
- According to news sources, government is all set to levy MEP at \$700 a ton to discourage exports from India as of high prices in domestic markets. Currently, exporters are executing orders from the Middle East importers at \$420 a ton. At \$700, therefore, Indian orders which already been low would be shifted to the countries like Pakistan.
- In Gujarat, onion is coming from local region only. 'Red' variety onion is fetching a price of Rs 1040 to Rs 1625/ quintal whereas 'White' variety onion is able to fetch a price of Rs 850 to Rs 1375/ quintal.

Onion wholesale Prices & Arrivals in Producing & Consumption Centers









(Source: AGRIWATCH)

Onion Prices & Arrivals in Major Mandis as on 28/01/2013

Mandi	Lasalgaon	Pimpalgaon	Pune	Mumbai	Indore	Bangalore	Belgaum
Price (in Qtl)	1700-1900	1600-1700	1600-1900	1300-1900	500-1600	1800-2400	800-2000
Arrivals (in Qtl)	19000	16000	16000	15150	13200	14400	5000

Onion Prices & Arrivals in Major Mandis as on 25/01/2013

Mandi	Lasalgaon	Pimpalgaon	Pune	Mumbai	Indore	Bangalore	Belgaum
Price (in Qtl)	1700-1800	1600-1650	1400-2000	Close	Close	1600-2200	800-2000
Arrivals (in Qtl)	10000	8500	15000	Close	Close	14400	5000

(Source: AGRIWATCH)





Onion Prices in major markets – Wholesale vs. Retail as on 28th January 2013

Centre	Wholesale Prices (Rs/ qtl)	Retail Price (Rs/ kg)	Centre	Wholesale Prices (Rs/ qtl)	Retail Price (Rs/ kg)
NORTH ZONE	_		EAST ZONE		
CHANDIGARH	1600	20	PATNA	2950	18
DELHI	1575	26	BHAGALPUR	2000	16
HISAR	1800	20	RANCHI	2100	20
KARNAL	1600	19	BHUBANESHWAR	2500	24
SHIMLA	1800	22	CUTTACK	2000	NR
MANDI	1600	18	SAMBALPUR	NR	22
SRINAGAR	NR	25	KOLKATA	NR	20
JAMMU	NR	NR	SILIGURI	NR	24
AMRITSAR	1700	21	NORTH-EAST ZONE	2100	
LUDHIANA	NR	NR	ITANAGAR	1800	NR
BATHINDA	1200	18	GUWAHATI	1500	22
LUCKNOW	1500	20	SHILLONG	1400	26
KANPUR	1800	20	AIZWAL		NR
VARANASI	1800	20	DIMAPUR		30
AGRA	1200	18	AGARTALA		24
DEHRADUN	NR	NR	SOUTH ZONE		
WEST ZONE			PORT BLAIR	2950	34
RAIPUR	1300	15	HYDERABAD	2000	22
PANAJI	NR	NR	VIJAYWADA	2100	23
AHMEDABAD	800	12	BENGALURU	2500	27
RAJKOT	1425	16	DHARWAD	2000	21
BHOPAL	1000	12	T.PURAM	NR	NR
INDORE	1200	16	ERNAKULAM	NR	NR
GWALIOR	1600	20	KOZHIKODE	NR	NR
JABALPUR	1800	20	PUDUCHERRY	2100	22
MUMBAI	1700	28	CHENNAI	1800	23
NAGPUR	990	18	DINDIGUL	1500	17
JAIPUR	1200	20	THIRUCHIRAPALLI	1400	_ 16

(Source: State Civil Supplies Dept)

Disclaimer

The information contained in this document has been compiled by Agriwatch from sources believed to be reliable, such as NHB, Agmarknet, etc. and directly from traders in mandis. However, users of this data are requested to use the information with due caution and crosscheck with other sources. This document is not, and should not be construed as an offer to sell or buy any commodities. This document may not be reproduced, distributed or published without the express consent of SFAC



