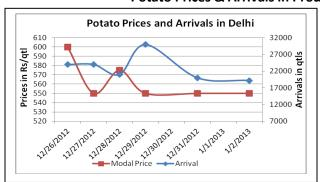
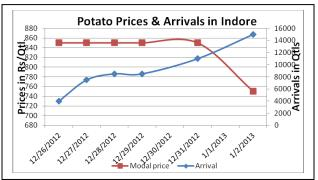
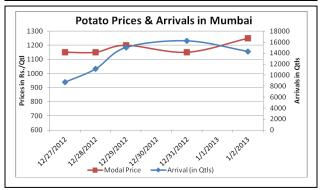
#### **Potato Fundamentals:**

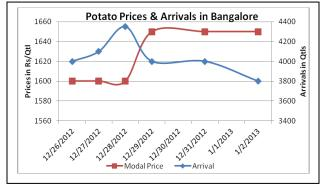
- In Azadpur market of Delhi, potato is coming from Sambhal (UP) and Punjab region. Laukar variety of Punjab is fetching higher price of Rs. 650-800/Qtl and UP side potato is sold in the range of Rs. 600-650/Qtl.
- Cold and foggy weather still continue in northen india, which is creating problem in transportation & harvesting. Labour reluctant to work in such cold weather.
- In Khandauli (Agra), arrivals have declined by approximately 50% because of the weather. Prices have increased by approximately Rs100/ quintal.
- In MCX, potato futures for March delivery are trading near 765/qtl from last 2-3 days. Potato futures have increased by Rs. 40-50/Qtl in last one week due to tight supply situation.

#### **Potato Prices & Arrivals in Producing & Consumption Centers**









(Source: AGRIWATCH)

## Potato Prices & Arrivals in major Mandi as on 03/01/2013

Mandi	Ludhiana	Khandauli	Farrukhabad	Kanpur	Indore	Ahmedabad	Bangalore
Price (in QtI)	440-540	800-1000	400-450	550-750	500-1000	700-1450	1400-2100
Arrivals (in Qtl)	3000	7200	48000	11200	17500	8748	1500

## Potato Prices & Arrivals in major Mandi as on 02/01/2013

Mandi	Ludhiana	Khandauli	Farrukhabad	Kanpur	Indore	Ahmedabad	Bangalore
Price (in QtI)	400-480	800-1000	400-431	550-700	500-1000	700-1400	1400-1900
Arrivals (in Qtl)	2500	8800	32000	14400	15000	9406	1500

(Source: Agriwatch)





04 January, 2013

MCX- Potato Futures Analysis: (as on 2<sup>nd</sup> Jan 2012)

Symbol	Exchange	Expiry Date	Today's Close Price	Previous Close Price	Net Change	Today's Open Interest	Previous Day Open Interest	Change
POTATO	MCX	15-Mar-13	764.6	767.5	-2.90	19110	19650	-540
POTATO	MCX	15-Apr-13	723	726.5	-3.50	10920	10950	-30
POTATO	MCX	15-May-12	721	724	-3.00	22350	21900	450
				Total				-120

(Source: MCX)

## **Daily Price Chart of MCX- Agra March Contract:**



(Source: AGRIWATCH)

Potato future for March delivery is trading near resistance zone of Rs. 765-770 from last 3-4 days. Yesterday's candlestic chart shows that price could come down in coming days if 770 level is not breached. Derivative data also shows decrease in open interest with decrease in price which indicates market participants are booking profit and do not expect price to go further higher.





# Potato Prices in major markets – Wholesale vs. Retail as on 3<sup>nd</sup> December 2012

Centre Wholesale Prices (Rs/qtl)		Retail Price (Rs/ kg)		Wholesale Prices (Rs/ qtl)	Retail Price (Rs/ kg)	
NORTH ZONE			EAST ZONE			
CHANDIGARH	800	8	PATNA	NR	NR	
DELHI	675	11	BHAGALPUR	NR	NR	
HISAR	800	9	RANCHI	NR	NR	
KARNAL	700	9	BHUBANESHWAR	980	12	
SHIMLA	NR	NR	CUTTACK	1050	13	
MANDI	1400	16	SAMBALPUR	900	13	
SRINAGAR	NR	20	KOLKATA	900	12	
JAMMU	700	15	SILIGURI	800	10	
AMRITSAR	700	10	NORTH-EAST ZONE			
LUDHIANA	NR	NR	ITANAGAR	NR	NR	
BATHINDA	NR	6	GUWAHATI	750	10	
LUCKNOW	800	10	SHILLONG	NR	NR	
KANPUR	600	8	AIZWAL	NR	NR	
VARANASI	900	10	DIMAPUR	NR	NR	
AGRA	900	10	AGARTALA	1650	20	
DEHRADUN	800	12	SOUTH ZONE			
WEST ZONE			PORT BLAIR	2100	24	
RAIPUR	1400	16	HYDERABAD	1800	20	
PANAJI	NR	NR	VIJAYWADA	1733	19	
AHMEDABAD	1300	18	BENGALURU	2000	22	
RAJKOT	1400	16	DHARWAD	1550	18	
BHOPAL	1300	15	T.PURAM	2500	27	
INDORE	1000	15	ERNAKULAM	2500	27	
GWALIOR	900	NR	KOZHIKODE	2000	23	
JABALPUR	800	NR	PUDUCHERRY	2000	22	
MUMBAI	1250	20	CHENNAI	1500	20	
NAGPUR	1400	17	DINDIGUL	2300	25	
JAIPUR	500	10	THIRUCHIRAPALLI	1900	20	

(Source: State Civil Supplies Dept)

#### Disclaimer

The information contained in this document has been compiled by Agriwatch from sources believed to be reliable, such as NHB, Agmarknet, etc. and directly from traders in mandis. However, users of this data are requested to use the information with due caution and crosscheck with other sources. This document is not, and should not be construed as an offer to sell or buy any commodities. This document may not be reproduced, distributed or published without the express consent of SFAC



