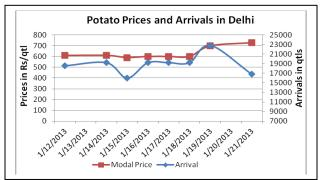
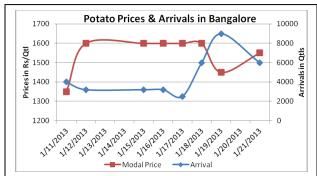
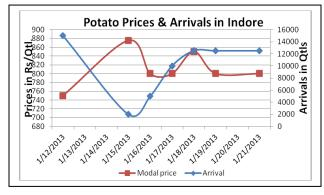
Potato Fundamentals:

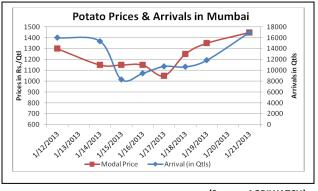
- In MCX, Prices of March contract have fallen by Rs 28.30 and closed at 809.1 as compared to previous day closing price at 837.3. Prices have fallen down due to improvement in weather condition and low speculations.
- In M.P, potato is coming from local region only. Prices are hovering between Rs 800 to Rs 900/ quintal from last one week. Prices are expected to remain range for couple of days.
- In Bangalore, potatoes are arriving in market from Hyderabad, Indore and local region. Among all these local region potato are able to fetch highest price of Rs 1400 to Rs 1600/ quintal.
- In retail market of Guwahati, prices of potatoes are hovering in the range of Rs 1200/ quintal which are lowest prices as compared to other markets of North East.

Potato Wholesale Prices & Arrivals trend in Consumption Centers









(Source: AGRIWATCH)

Potato Prices & Arrivals in major Mandi as on 21/01/2013

Mandi	Ludhiana	Khandauli	Farrukhabad	Kanpur	Indore	Ahmedabad	Bangalore
Price (in QtI)	500-550	600-700	461	575-775	500-1100	650-900	1200-1900
Arrivals (in Qtl)	2500	3520	40000	12800	12500	13999	15000

Potato Prices & Arrivals in major Mandi as on 19/01/2013

Mandi	Ludhiana	Khandauli	Farrukhabad	Kanpur	Indore	Ahmedabad	Bangalore
Price (in QtI)	500-540	600-700	505-525	550-750	500-1100	700-1050	1100-1800
Arrivals (in Qtl)	2500	2000	12000	18000	12500	12694	9000

(Source: Agriwatch)





MCX- Potato Futures Analysis: (as on 21st Jan 2013)

Symbol	Exchange	Expiry Date	Today's Close Price	Previous Close Price	Net Change	Today's Open Interest	Previous Day Open Interest	Change
POTATO	MCX	15-Mar-13	809.1	837.3	-28.20	16830	17520	-690
POTATO	MCX	15-Apr-13	800	831.8	-31.80	10710	9030	1680
POTATO	MCX	15-May-12	803.3	836.8	-33.50	17880	18330	-450
				Total				540

(Source: MCX)

Daily Price Chart of MCX- Agra March Contract:



(Source: AGRIWATCH RESEARCH)





Potato Prices in major markets - Wholesale vs. Retail as on 21st January 2013

Centre	Wholesale Prices (Rs/ qtl)	Retail Price (Rs/ kg)	Centre	Wholesale Prices (Rs/ qtl)	Retail Price (Rs/ kg)
NORTH ZONE			EAST ZONE		
CHANDIGARH	NR	NR	PATNA	NR	NR
DELHI	750	10	BHAGALPUR	NR	NR
HISAR	NR	NR	RANCHI	NR	NR
KARNAL	NR	NR	BHUBANESHWAR	NR	NR
SHIMLA	NR	NR	CUTTACK	NR	NR
MANDI	NR	NR	SAMBALPUR	NR	NR
SRINAGAR	NR	NR	KOLKATA	700	10
JAMMU	NR	NR	SILIGURI	800	10
AMRITSAR	600	10	NORTH-EAST ZONE		
LUDHIANA	NR	NR	ITANAGAR	1000	15
BATHINDA	NR	NR	GUWAHATI	NR	12
LUCKNOW	800	10	SHILLONG	1300	18
KANPUR	600	8	AIZWAL	NR	NR
VARANASI	900	10	DIMAPUR	1500	20
AGRA	700	10	AGARTALA	1100	16
DEHRADUN	DEHRADUN NR NR		SOUTH ZONE		
WEST ZONE			PORT BLAIR	NR	24
RAIPUR	1400	16	HYDERABAD	1600	18
PANAJI	NR	NR	VIJAYWADA	1617	18
AHMEDABAD	1300	18	BENGALURU	1800	20
RAJKOT	935	12	DHARWAD	1650	18
BHOPAL	1300	15	T.PURAM	2500	27
INDORE	1050	15	ERNAKULAM	2300	25
GWALIOR	NR	NR	KOZHIKODE	1800	24
JABALPUR	1200	14	PUDUCHERRY	2000	22
MUMBAI	1150	18	CHENNAI	1500	20
NAGPUR	1300	15	DINDIGUL	2300	25
JAIPUR	NR	NR	THIRUCHIRAPALLI	1800	19

(Source: State Civil Supplies Dept)

Disclaimer

The information contained in this document has been compiled by Agriwatch from sources believed to be reliable, such as NHB, Agmarknet, etc. and directly from traders in mandis. However, users of this data are requested to use the information with due caution and crosscheck with other sources. This document is not, and should not be construed as an offer to sell or buy any commodities. This document may not be reproduced, distributed or published without the express consent of SFAC



