

# **RED CHILLI**

### **Fundamentals:**

- Guntur Red chilli market was reported closed today. Market sentiment was reported same as on yesterday.
- Pakistan, Bangladesh and China' export demand supporting the prices to gain in the market.
- Red chilli Teja variety demand was reported higher from EU in the worldwide market.

## Red Chilli Spot Market Prices: (Rs/Qtl)

#### Grade 22-09-11 21-09-11 Change Centre Closed 8200-334 8800 Guntur Closed 9200-Teja 9500

## Supply in bags (1 bag = 45 Kg)

Parameter	Centre	22-09-11	21-09-11	Change
Arrivals	Guntur	-	35000	-
Off-take	Guntur	-	20000	-

### NCDEX- STOCK POSITION

Stocks	Demat 21-09-11	In-Process 21-09-11	Total 21-09-11	FED 19-09-11
Guntur	6999	0	6999	5441
Warangal	45	0	45	45

NB: FED expiry for Guntur is 05-October-2011. FED expiry for Warangal is 05-October- 2011. (Quantity in MT)

#### **NCDEX-FUTURES MARKET**

Contract	+/-\$	Open	High	Low	Close
Oct-11	22	8468	8490	8382	8452
Nov-11	-70	8490	8490	8346	8396
Dec-11	-20	8200	8248	8160	8196

Contract	Volume	Change	OI	Change
Oct-11	2,170	-720	6475	-720
Nov-11	695	290	2485	-100
Dec-11	195	-65	910	125

Spread	Oct-11	Nov-11	Dec-11
Basis	-	-	-
Oct-11	-	-	-
Nov-11	-	-	-

NB: Spread was done by taking Spot prices at Guntur for 334 quality.



## **TURMERIC**

#### **Fundamentals:**

- Steady sentiments were reported in today's Erode market amid higher arrivals.
- However, Nizam market was reported down today amid lower arrivals due to truckers strike.
- Sources revealed that UAE export demand as well as continuous local demand for Gattah variety may support the prices to gain.
- · However, Anticipation of better turmeric production and higher carry in stock for the next season pressurizing the prices to go down.

## **Turmeric Spot Market Prices: (Rs/Qtl)**

#### **NCDEX-FUTURES MARKET**

Grade	Centre	22-09-11	21-09-11	Change	Contract	+/-\$	Open	High	Low	Close
Finger		4200-	4200-		Oct-11	-192	4846	4866	4610	4610
3 -	Erode	5200 4200-	5200 4200-	Unch	Nov-11	-194	4850	4934	4670	4670
Gattah		4700	4700	Unch	Dec-11	-196	4928	4960	4714	4714
Nizam	Nizamabad	5100	5200- 5300	-150						

## Arrival & Off-take in bags (1 bag = 90 Kg)

Parameter	Centre	22-09-11	21-09-11	Change
Arrivals	Cuo do	7000	4500	+2500
Off-take	Erode	6300	3000	+3300
Arrivals	Nizamabad	400	1000	-600
Off-take	INIZAIIIADAU	400	1000	-600

## **NCDEX- STOCK POSITION**

Stocks	Demat	In-Process	Total	FED
SIUCKS	21-09-11	21-09-11	21-09-11	19-09-11
Cuddapah	30	0	30	30
Erode	60	20	80	60
Nizamabad	55	0	55	55
Sangli	2842	0	2842	1075
Warangal	2536	30	2566	2486

NB: FED expiry for Erode, Nizamabad and Sangli is 05-Octber-2011 and for Cuddapah and Warangal is 05-December-2011.

(Quantity in MT)

Contract	Volume	Change	OI	Change
Oct-11	15,265	7,410	18,845	-460
Nov-11	4,975	1,795	6,925	450
Dec-11	2,055	5	4,025	465

Spread	Oct-11	Nov-11	Dec-11	
Basis	490	430	386	
Oct-11		60	104	
Nov-11			44	

NB: Spread was done by taking Spot prices at Nizam for Nizam grade



## **CORIANDER SEED**

#### **Fundamentals:**

- Steady sentiments were reported in Kota market.
- However, Baran and Ramganj market was reported down today due to lower demand.
- In Rajasthan, maximum quantity of coriander stock was found at around 35-40 lakh bags (1 bag = 40 kg) in this period which is equal to last year stock quantity.
- Stockists and export demand was reported lower at higher price level due to huge quantity of stock in the market.

## Coriander Prices: (Rs/Qtl)

#### Grade Centre 22-09-11 21-09-11 Change -100 3600-3700-Badami 3750 3850 Ramganj 3800-3900--150 Eagle 3900 4100 4000-4000-Unch Badami 4050 4050 Kota Eagle 4150 4150 Unch -150 3800-3950-Badami 3900 4050 Baran 3900-4050--150 Eagle 4000 4150

#### Arrival & Supply in bags (1 bag = 40 kg)

	Centre	22-09-11	21-09-11	Change
Arrivals	Pamaani	6000	8000	-2000
Off-take	Ramganj	6000	8000	-2000
Arrivals	l/ata	7000	6000	+1000
Off-take	Kota	7000	6000	+1000
Arrivals	Baran	5500	8000	-2500
Off-take	Daiall	5500	8000	-2500

#### **NCDEX- STOCK POSITION**

Ctooks	Demat	In-Process	Total	FED
Stocks	21-09-11	21-09-11	21-09-11	19-09-11
Guna	499	0	499	449
Jaipur	2329	0	2329	109
Kota	19515	750	20265	1290
Ramganj	3458	110	3568	90

**NB:** FED expiry for Jaipur is 05-October-2011, For Kota and Ramganj is 05-October-2011.

(Quantity in MT)

#### **NCDEX-FUTURES MARKET**

Contract	+/-\$	Open	High	Low	Close
Oct-11	-56	5549	5549	5452	5480
Nov-11	-53	5621	5621	5551	5571
Dec-11	-92	5600	5623	5580	5600

Contract	Volume	Change	OI	Change
Oct-11	9,160	3,210	19,700	-2,870
Nov-11	5,040	3,970	11,840	3,290
Dec-11	210	210	580	100

Spread	Oct-11	Nov-11	Dec-11
Basis	-1455	-1546	-1575
Oct-11		91	120
Nov-11			29

**NB:** Spread was done by taking Spot prices at Kota for Badami grade.



## **BLACK PEPPER**

## **Fundamentals:**

- Steady sentiments were reported in Delhi pepper market.
- However, In Kochi market prices were up in today's spot market.
- Sources revealed that higher export demand from US supporting the prices to gain.
- Global scarcity of stock also supporting the prices to move up.
- Sources revealed that, pepper prices will move up in coming days due to lower stock position in the domestic and global markets amid higher demand in winter season.

## Black Pepper Spot Market Prices: (Rs/Qtl)

#### **NCDEX-FUTURES MARKET**

Grade	Centre	22-09-11	21-09-11	Change	Contract	+/-\$	Open	High	Low	Close
Ungarbled	l/o.ah:	33700	33500	+200	Oct-11	115	37050	37190	36535	37100
Garbled	Kochi	34700	34500	+200	Nov-11	120	37570	37755	37100	37685
Unpolished		35000	35000	Unch	Dec-11	165	38050	38235	37530	38195
Number	Delhi	38000	38000	Unch	Jan-12	130	39365	39365	37705	38475
11.5		36000	36000	Official						

### **Arrivals & Off-take in Tonnes**

Parameter	Centre	22-09-11	21-09-11	Change
Arrivals	IZ L. !	-	-	<u> </u>
Off-take	Kochi	-	-	-
Arrivals	Dolhi	-	-	-
Off-take	Delhi	-	-	-

Stocks	Demat 21-09-11	In-Process 21-09-11	Total 21-09-11	FED 19-09-11
Calicut	240	20	260	140
Kochi	4541	88	4629	945

NB: FED expiry for Calicut and Kochi is combination of 05-October-2011 and 05-October-2011.

(Quantity in MT)

Volume	Change	OI	Change
7,211	-619	10,362	144
1,122	370	1,644	395
89	-61	358	25
16	-1	30	-1
	7,211 1,122 89	7,211 -619 1,122 370 89 -61	7,211 -619 10,362 1,122 370 1,644 89 -61 358

Spread	Oct-11	Nov-11	Dec-11	Jan-11
Basis	-3400	-3985	-4495	-4775
Oct-11		585	1095	1375
Nov-11			510	790
Dec-11				280

NB: Spread was done by taking Spot prices at Kochi for Ungarbled grade.



## **CUMIN SEED**

## **Fundamentals:**

- Exporters are reported inactive in the domestic market at higher price level.
- Expectation of better sowing in the upcoming Rabi season may pressurize the prices to go down.
- In the global market, Syrian and Turkey's cumin seed is being quoted at USD 3,600 and USD 3,500 per ton
   (fob) respectively while; Indian cumin seed is quoted at USD 3,300 per ton (cnf) Singapore.

## Cumin Spot Market Prices: (Rs/Qtl)

#### Grade Centre 22-09-11 21-09-11 Change Loose Unjha 14000 Machine Unjha Cut 16000 **NCDEX** 15400-Unjha Quality 15500 14000-Loose Jodhpur 14500 14500 -250

## Arrival & Off-take in bags

Parameter	Centre	22-09-11	21-09-11	Change
Arrivals	Unjha	11500	-	-
Off-take	Unjha	8000	-	-
Arrivals	Jodhpur	-	-	-
Off-take	Jodhpur	-	-	-

Unjha 1 bag=55 kg Jodhpur 1 bag=80 kg

### NCDEX- STOCK POSITION

Stocks	Demat 21-09-11	In-Process 21-09-11	Total 21-09-11	FED 19-09-11
Jodhpur	695	33	728	220
Unjha	10560	289	10849	5002

**NB:** FED expiry for Jodhpur and Unjha is combination of 05-October-2011 and 05-October-2011.

(Quantity in MT)

## **NCDEX-FUTURES MARKET**

Contract	+/-\$	Open	High	Low	Close
Oct-11	-252	16010	16073	15715	15740
Nov-11	-256	16396	16481	16136	16152
Dec-11	-244	16850	16860	16550	16560

Contract	Volume	Change	OI	Change
Oct-11	8,337	-1,200	19,269	-1,947
Nov-11	2,478	-318	14,661	735
Dec-11	831	597	1,482	1,020

Spread	Oct-11	Nov-11	Dec-11
Basis	-1740	-2152	-2560
Oct-11		412	820
Nov-11			408

**NB:** Spread was done by taking Spot prices at Unjha for Loose grade.



## **CARDAMOM**

## **Fundamentals:**

- Festive season demand may support prices to move up in coming days.
- Cardamom arrivals expected to increase in coming days amid gradually picking up of harvesting.
- Sources revealed that 20% of harvesting was completed (second round) and third round of harvesting will start from September last week if weather will favourable.

## Cardamom Prices at Nedumkandam: (Rs/Kg)

### **MCX-FUTURES MARKET**

Auction Price	22-09-11	21-09-11	Change	Contract	+/-\$	Open	High	Low	Close
Small	-	986.00	-	Oct-11	-29.70	769.00	780.00	752.40	754.00
Siliali	-	682.66	-	Nov-11	-33.30	821.00	823.80	799.00	799.00
				Dec-11	-35.00	855.20	865.00	841.00	841.00
Arrival & Off-take	e in Kg			Jan-12	-36.50	886.20	892.50	874.80	874.80

Parameter	Centre	22-09-11	21-09-11	Change			
Arrivals	Nedumkandam	-	92118	-			
Off-take	nedumkandam	-	92118	-			
MCX- STOCK POSITION							

Stocks	Physical	Domet steels	Valid Total	EED
	stock	Demat stock	Stocks	FED
	21-09-11	21-09-11	21-09-11	21-09-11
	32.1	0.00	32.1	17.9

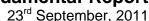
NB: FED expiry for Vandanmettu is 30-September-2011 and 31-October-2011.

(Quantity in MT)

Contract	Volume	Change	OI	Change
Oct-11	4,858	-1,581	3,849	-90
Nov-11	1,558	-258	1,943	149
Dec-11	596	139	971	126
Jan-12	284	101	394	96

Spread	Oct-11	Nov-11	Dec-11	Jan-11	
Basis	-	-	-	-	
Oct-11	-	-	-	-	
Nov-11	-	-	-	-	
Dec-11	_	_	_	_	

**NB:** Spread was done by taking Spot prices of Average quality prices.





## WHOLESALE PRICES FOR MINOR SPICES IN KERELA AND TAMIL NADU

Spino	Market	District/State	Vorioti	Crada	Price (Rs/Kg)	
Spice		District/State	Variety	Grade	Da	ite
					22-9-2011	21-9-2011
	Kochi	Ernakulum	Local	1	696	696
	Coimbatore	Coimbatore	Local	1	900	900
	Mettupalayam	Coimbatore	Local	1	950	950
Cardamom	Gandhi Market	Tiruchirapalli	Local	1	900	900
Cardamom	Madurai	Madurai	Dindigul	1	800	800
	Donnuti	Cuddoloro	Big	1	850	850
	Panruti	Cuddalore	Medium	1	700	700
	Thalaivasal	Salem	Local	1	1100	1100

					Price	Price (Rs/Kg)		
Spice	Market	District/State	Variety	Grade	D	ate		
					22-9-2011	21-9-2011		
			Black	1	325	317		
	Kochi	Ernakulum	Green	1	328	328		
			White	1	323	323		
	Coimbatore	Coimbatore	Local	1	300	300		
Pepper	Mettupalayam	Coimbatore	Local	1	260	260		
	Gandhi Market	Tiruchirapalli	Local	1	320-360	320-360		
	Madurai	Madurai	Dindigul	1	160	160		
	Panruti	Cuddalore	Local	1	330-335	330-335		
	Thalaivasal	Salem	Local	1	180	180		

	Market	District/State		Grade _	Price (R	Price (Rs/Kg)	
Spice			Variety		Dat	e	
					22-9-2011	21-9-2011	
	Kochi	Ernakulum	Local	1	76	76	
	Coimbatore	Coimbatore	Local	1	80	80	
	Mettupalayam	Coimbatore	Local	1	80	80	
Coriander	Condhi Markat	Tiruchirapalli	Half	1	74-94	74-94	
Coriandei	Gandhi Market		Muzhu	1	74-94	74-94	
	Panruti	Cuddalore	Local	1	58.75-63.75	58.75- 63.75	
	Thalaivasal	Salem	Local	1	55	55	



					Price (	Price (Rs/Kg)	
Spice	Market	District/State	Variety	Grade	Date		
					22-9-2011	21-9-2011	
	Kochi	Ernakulum	Local	1	500	500	
	Coimbatore	Coimbatore	Local	1	750	750	
	Mettupalayam	Coimbatore	Local	1	630	630	
Clove	Gandhi Market	Tiruchirapalli	Local	1	1200	1200	
	Madurai	Madurai	Dindigul	1	500	500	
	Panruti	Cuddalore	Local	1	1050	1050	
	Thalaivasal	Salem	Local	1	300	300	

		District/State	Variety	Grade	Price (Rs/Kg)	
Spice	Market				Da	Date
					22-9-2011	21-9-2011
	Kochi	Ernakulum	Local	1	110	110
	Coimbatore	Coimbatore	Local	1	120	120
	Mettupalayam	Coimbatore	Local	1	130	130
Fennel	Gandhi Market	Tiruchirapalli	Local	1	180	180
	Madurai	Madurai	Dindigul	1	100	100
	Panruti	Cuddalore	Local	1	110-160	110-160
	Thalaivasal	Salem	Local	1	90	90

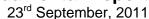
		District/State	Variety	Grade	Price (Rs/Kg) Date	
Spice	Market					
					22-9-2011	21-9-2011
	Kochi	Ernakulum	Local	1	100	100
	Coimbatore	Coimbatore	Local	1	130	130
	Mettupalayam	Coimbatore	Local	1	135	135
Cinnamon	Gandhi Market	Tiruchirapalli	Local	1	200	200
	Madurai	Madurai	Dindigul	1	-	-
	Panruti	Cuddalore	Local	1	130	130
	Thalaivasal	Salem	Local	1	110	110

		District/State	Variety		Price (Rs/Kg) Date	
Spice	Market			Grade		
					22-9-2011	21-9-2011
	Kochi	Ernakulum	Local	1	56	56
	Coimbatore	Coimbatore	Local	1	40	40
	Mettupalayam	Coimbatore	Local	1	40	40
Fenugreek	Gandhi Market	Tiruchirapalli	Local	1	60	60
	Madurai	Madurai	Dindigul	1	50	50
	Panruti	Cuddalore	Local	1	35-41	35-41
	Thalaivasal	Salem	Local	1	35	35



			Variety	Grade	Price (Rs/Kg)	
Spice	Market	District/State			Date	
					22-9-2011	21-9-2011
	Kochi	Ernakulum	Local	1	352	352
	Coimbatore	Coimbatore	Local	1	450	450
Nutmeg	Mettupalayam	Coimbatore	Local	1	420	420
_	Madurai	Madurai	Dindigul	1	460	460
	Panruti	Cuddalore	Local	1	860	860

				_	Price (	(Rs/Kg)
Spice	Market	District/State	Variety	Grade	Date	
					22-9-2011	21-9-201
	Kochi	Ernakulum	Nadan	1	60	60
	Coimbatore	Coimbatoro	Himachal	1	85-90	85-90
	Combatore	Combatore	M.P	1	55-60	55-60
			Hill	1	135	135
	Ottanchatram	Dindigul	Himachal-1	1	100	100
	Ottanionatiam	Dinaigai	Himachal-2	1	85	85
			Local	1	-	-
	Koyambedu	Chennai	MathiyaPradesh	1	80-100	55-80
	l lancour	Kuinhan airi	Local	1	60	60
	Hosur	Krishnagiri	M.P	1	70	70
			Local	1	50-60	50-60
	Gandhi Market	Tiruchirapalli	Malai Poondu	1	110-130	110-130
		Tiruchirapalli Bangalore	Thaivan	1	70-90	70-90
Garlic	ICD Madest		M.P	1	-	-
	K.R.Market		U.P	1	-	-
			Local first	1	80	80
	IZ	Th audies	Local second	2	70	70
	Kumbakonam	rnanjavur	Local third	3	-	-
			Seed	4	-	-
	Madurai	Madurai	Dindigul	1	70	70
			Himachal Pradesh(Big)	1	100	100
	Mettupalayam	Thanjavur  Thanjavur  Thanjavur  Thanjavur  Thanjavur  Thanjavur  Am  Coimbatore  M.P  M.P  M.P  1  55-60  Hill  1  135  Himachal-1  1  100  Himachal-2  1  85  Local  1  60  M.P  1  70  Local  1  70  Local  1  70-90  M.P  1  70-90  M.P  1  -  Local first  1  80  Local second  2  70  Local third  3  -  Seed  4  -  Madurai  Dindigul  1  70  Himachal  Pradesh(Big)  Jamnagar  1  Coty(Medium)  1  60-80  Cuddalore  Pune-New  1  48-68  Local  Local  1  60	-			
			Ooty(Medium)	1	60-80	60-80
	Panruti	Cuddalore	Pune-New	1	48-68	48-68
	Theleitree	Calam	Local	1	60	60
	Thalaivasal	Saiem	Nelagiri	1	80	80

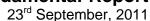




					Price	(Rs/Kg)
Spices	Market	District/State	Variety	Grade	Date	
					22-9-2011	21-9-2011
			Dry	1	58	58
	Kochi	Ernakulum  Coimbatore  Chennai  Krishnagiri	Vegetable- Fresh	1	28	28
	Coimbatore	Coimbatore	Mango	1	25	25
	Koyambedu	Channai	New	1	9-11	9-11
	Royallibedu	Chennai Krishnagiri	Mango	1	18-20	-
			Kodagu	1	25	25
	Hosur	Krishnagiri	New	1	28	28
			UP	1	30	30
	Gandhi Market	_		1	20	20
Ginger	IC D. Marilant	Pongoloro	Himachal	1	-	-
	K.R.Market	bangalore	Maran	1	-	-
	Kumbakonam	Thanjavur	Fresh	1	18	18
	Madurai Madurai		Local-Old	1	25	25
	Mettupalayam	Coimbatore	Karnataka- New	1	18	18
			Bangalore	1	33	33
	Panruti	Cuddalore	Bangalore- Mango	1	26	26
	Thalaivasal	Salem	New	1	25	25
	Halalvasal	Salem	Old	1	40	40

## WHOLESALE PRICES FOR MAJOR SPICES IN KARNATAKA

					Modal Price	(Rs/Quintal)
Spice	Market	District/State	Variety	Grade	Da	Date
					22-9-2011	21-9-2011
	Belthangadi	Dakshina Kannada			-	-
	Gonikoppal	Kodagu	u Other Average Innada	-	15000	
Black	Karkala	Udupi		Average	-	-
Pepper	Mangalore	Dakshina Kannada			-	-
	Sirsi	Uttara Kannada			-	-
	Yellapura	Uttara Kannada			-	-
	reliapura	Ottara Namilada			-	_





					Modal Price	(Rs/Quintal)
Spice	Market	District/State	Variety	Grade	Da	ite
					22-9-2011	21-9-2011
			Byadgi		10300	10300
			Guntur		8400	8400
	Bangalore	Bangalore				
Dry Chillies			Local	Average	4500	4500
			Mankattu		9000	9000
	Karkala	Udupi	Byadgi		-	-
	Mangalore	Dakshina Kannada	Other		-	-

Spice	Market	District/State	Variety	Grade		(Rs/Quintal) ate
-			-		22-9-2011	21-9-2011
	Gundlupet	Chamarajanagar	Local	Average	-	-
Turmeric	Bangalore	Bangalore	Turmeric Stick	Average	-	5400

**NA-Not Available** 

The information and opinions contained in the document have been compiled from sources believed to be reliable. The company does not warrant its accuracy, completeness and correctness. Use of data and information contained in this report is at your own risk. This document is not, and should not be construed as, an offer to sell or solicitation to buy any commodities. This document may not be reproduced, distributed or published, in whole or in part, by any recipient hereof for any purpose without prior permission from the Company. IASL and its affiliates and/or their officers, directors and employees may have positions in any commodities mentioned in this document (or in any related investment) and may from time to time add to or dispose of any such commodities (or investment). Please see the detailed disclaimer at http://www.agriwatch.com/Disclaimer.asp© 2005 Indian Agribusiness Systems Pvt Ltd.