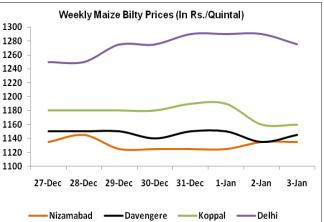
AGRIWATCH

Domestic Market Recap

Maize prices have surged in various maize markets during the week ended 20th December 2011. Arrivals of maize from Karnataka and AP markets are lowering downwards that weigh on to the maize prices last week. In addition to this, demand from Poultry and Starch Industries is strong.



On the Export front:

Exporters are asking for cargoes ranging from Rs 212150 to Rs 12200 FOR Chennai. More desperate exporters are ready to pay upto Rs 12300 to 12400 FOR Chennai.

Destination	By Road	By Rake	FOB in USD /Tonne
Chennai	12000 - 12200	11700	243
Tuticorin		11840	
Kakinada		11850	

Indian CIF Maize prices (~\$281.69) have surge due to increase in domestic prices of corn. Indian corn exporters are competing strongly with Brazil CIF (~283.1) and Argentina CIF (~280.7). Increased corn production in countries like Argentina and Brazil have dragged the maize prices downwards.

Indian CNF Rate Upto Thailand vs other Countries					
Argentina Brazil US India					
FOB	230.7	228.1	258.8	254	
Freight for Thailand	50	55	60	35	
Cost and Freight	280.7	283.1	318.80	289.10	

On export front: No business has been reported from Vietnam.

Indonesia Market: Business done in container at CFR USD 257 for Belawan port from Mumbai and Chennai. Business is likely to revive for container cargo to Indonesia.

Business has been reported for Port Klang at CFR 237. However, some exporters also quoting around USD 243 CFR. It is noticeable that a Panamax has arrived that carrying 70000 MT of Argentinean maize which will reduce the Indian Corn demand for a while. Argentina Corn FOB prices are lesser than Indian Corn prices which snatch the attention of corn buyers like Malaysia towards Argentina corn.

We expect that corn demand remains sluggish due to upcoming Christmas and New year occasion.

Indian corn exports will remain slow and an increase in exports will come only after mid - January.



Current Market Dynamics:

Firm sentiments were recorded in various corn spot markets during the week ended 20th December 2011. Improved demand from Poultry and Starch Industries and sluggish arrivals of maize led the maize prices upwards.

Prices have improved in Nizamabad market due to low arrivals this week. The arrivals in Nizamabad market were 3000 bags (100 kg each) which is much lesser than previous week's arrivals (~10600 bags). Meanwhile, maize prices in Delhi have surged sharply due to higher demand. Major reason for decline in maize arrivals is that the farmers are involved in sowing maize for Rabi season. However, market is expecting that arrivals of maize will increase after January as farmers expects to windup their sowing operations till then.

It is noticeable that new maize from Erode belt of Tamil Nadu has started arriving. However, higher moisture content in maize (~15-16%) becomes a concern.

Following are the few active buyers in southern states of country with their purchase prices -

Buyer	Purchase Prices (Rs/MT)		
VHL Hubli	11600		
Godrej Chitradurga	11600		
CP Banglore	12200		
CP Vellore	12400		

Considering the low arrivals and good domestic as well as export demand of corn, we expect prices of maize will move up in the coming week.



Maize Spot Market Prices (Rs. /Quintal)

		Today	Week Ago	Manth		
Market	Grade	3 th Jan, 2012		Month Ago	2 Month Ago	Year Ago
Delhi	Hybrid	1275	1250	1100	1100	1040
Koppal	Bilty	1160	1180	1100	1070	975
Davangere	Bilty	1145	1150	1116	1080	910
Nizamabad	Bilty	1135	1135	1070	1040	1035
Ahmadabad	Feed	1300	1300	1125	1160	990
Annauabau	Starch	1325	1325	1160	1160	1000

<u>Spot Price (Bilty) at Andhra Pradesh: Price Outlook</u> <u>Maize: Nizamabad (Bilty Price)</u>



- Maize Nizamabad spot prices has continued its bull run during the week ended 3rd January 2012.
- Prices are continuously trying to test 38.2% retracement level and come down which suggests that prices are not likely to sustain at higher level.
- Prices are likely to remain range bound between Rs 1100 to 1150 in the coming week.



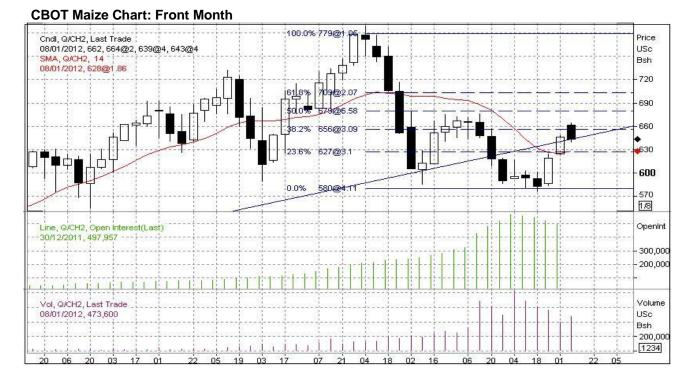
International Market: Highlights/Current Developments:

International corn prices have surged during week ending 20th December 2011. According to the Wasde report, World corn production has increased by 8.5 million tonnes and stood at 867.5 million tonnes which is 40 million tonnes higher compared to last year. USDA also cut the food and industrial usage of corn to 162.6 million tonnes and increased corn ending stocks to 21.53 million tonnes which increase the supply situation of corn in the market. This may have affected prices adversely.

Meanwhile, China's corn production has increased by 7 million tonnes from last month and stood at 191.75 million tonnes. In addition to it, Corn production in EU 27 also increased by 1 million tonnes.

Outlook:

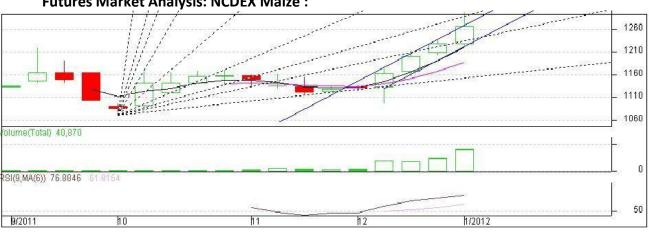
Increase in world ending stocks and higher corn production prospects from countries like China, Argentina, Brazil and EU 27 will increase the supply of corn in the market. Also, increasing dollar value kept the corn international prices on the lower side. We expect some further price decline in Corn CBOT prices in the coming week.



CBOT Corn Futures Outlook:

AGRIWATCH

- Corn prices find resistance at 38.2% retracement level as chart depicts. ≻
- Corn prices have witnessed short covering this week \geq
- ≻ Corn prices are likely to trade in a range between 630 to 660 in the coming week.
- Strategy: Buy from support level. ≻



Futures Market Analysis: NCDEX Maize :

(January Contract Weekly Chart)

- \geq Maize prices are moving upwards sharply as chart depicts.
- Increase in prices along with open interest indicates long positions are build up in the market.
- > 1215-1290 is the immediate trading range for the price. Breach of mentioned levels will give the prices a new direction.
- RSI is hovering in overbought region.
- Strategy: Buy from support level. \triangleright

Maize NCDEX (January)

Support & Resistance						
S2	S1	PCP	R1	R2		
1190	1215	1266	1297	-		

Disclaimer

The information and opinions contained in the document have been compiled from sources believed to be reliable. The company does not warrant its accuracy, completeness and correctness. Use of data and information contained in this report is at your own risk. This document is not, and should not be construed as, an offer to sell or solicitation to buy any commodities. This document may not be reproduced, distributed or published, in whole or in part, by any recipient hereof for any purpose without prior permission from the Company. IASL and its affiliates and/or their officers, directors and employees may have positions in any commodities mentioned in this document (or in any related investment) and may from time to time add to or dispose of any such commodities (or investment). Please see the detailed disclaimer at http://www.agriwatch.com/Disclaimer.asp © 2005 Indian Agribusiness Systems Pvt Ltd.