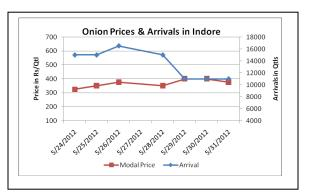
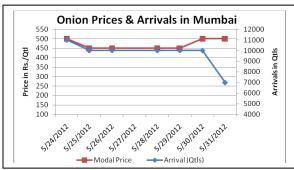
# **Onion Fundamentals:**

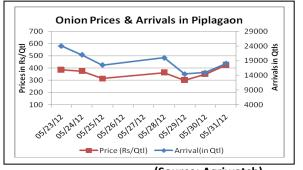
- In Indore market average onion arrival has dropped by 25% to 12000 quintals in last few days as farmers have stored the good quality onion in expectation of better price in near future.
- In Ludhiana, onion is mainly coming from Jodhpur and there will be continuous supply for next two months. Traders prefer Rajasthan side onion because of its location advantage.
- In consumption centers like Mumbai and Delhi, arrival of onion reported less today due to All India Strike
- Export demand is picking up from Gulf countries for Maharashtra side onion.
- In Bhavnagar (Gujarat) market, onion is mainly coming from local regions. As per trader's information Prices might start increasing after 20<sup>th</sup>June as store onion hit the market.

# Onion Prices & Arrivals in Producing & Consumption Centers









(Source: Agriwatch)

### Onion Prices & Arrivals in Major Mandis as on 31/05/2012

Mandi	Lasalgaon	Piplagaon	Pune	Mumbai	Indore	Bangalore	Belgaum
Price (in Qtl)	550-575	250-600		450-550	300-450	-	350-600
Arrivals (in Qtl)	7000	18000		7000	11000	-	5500

### Onion Prices & Arrivals in Major Mandis as on 30/05/2012

Mandi	Lasalgaon	Piplagaon	Pune	Mumbai	Indore	Bangalore	Belgaum
Price (in Qtl)	350-550	200-500	500-650	450-550	300-500	300-550	350-600
Arrivals (in Qtl)	11000	15000	7000	10000	11000	11000	5500

(Source: Agriwatch)





# Onion Prices in major markets - Mandi vs. Retail as on 30<sup>th</sup>May 2012

S. No.	Centre	Min Price	Max Price	Model Price	Arrival	Retail Price
3. 110.	Name	(Rs/QtI)	(Rs/QtI)	(Rs/QtI)	(MT.)	(Rs/QtI)
1	ABOHAR	350	430	390	130	800
2	AGRA	470	580	525	60	1000
3	AHMEDABAD	300	550	425	213	800
4	AMRITSAR	600	700	650	210	1000
5	BARAUT	800	900	850	6	1200
6	BHUBANESHWAR	700	750	725	300	1100
7	CHANDIGARH	500	650	600	100	1000
8	CHENNAI	700	900	800	520	1200
9	DELHI	350	700	525	1190	1200
10	GANGATOK	1200	1400	1300	2	1500
11	GUWAHATI	960	1100	1020	120	1500
12	JAIPUR	525	575	555	352	850
13	JAMMU	600	700	650	250	1200
14	KANPUR	350	450	400	70	1000
15	KOLKATA	563	750	657	128	1200
16	LASALGAON	420	460	440	260	660
17	LUCKNOW	500	600	550	30	1000
18	NAGPUR	300	500	400	390	1000
19	NASIK	450	500	480	210	700
20	PATNA	500	600	550	10	1100
21	PIMALGAON	425	475	455	250	675
22	PUNE	4000	6000	5000	833	8000
23	RANCHI	560	725	650	225	1000
24	SHIMLA	1000	1300	1250	23	1400
25	SRINAGAR	850	900	880	100	1300
26	SURAT	450	500	475	270	1000
27	TRIVENDRUM	950	1000	975	50	1500

(Source: NHB)

#### Disclaime

The information contained in this document has been compiled by Agriwatch from sources believed to be reliable, such as NHB, Agmarknet, etc. and directly from traders in mandis. However, users of this data are requested to use the information with due caution and crosscheck with other sources. This document is not, and should not be construed as an offer to sell or buy any commodities. This document may not be reproduced, distributed or published without the express consent of SFAC



