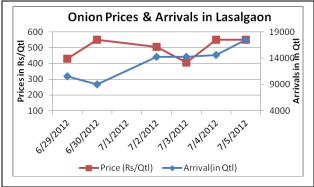
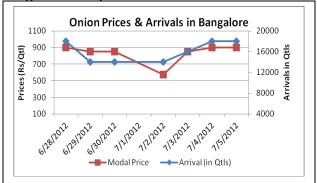
6 July 2012

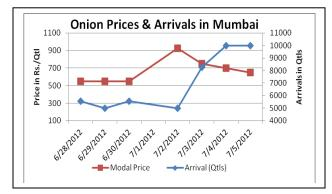
Onion Fundamentals:

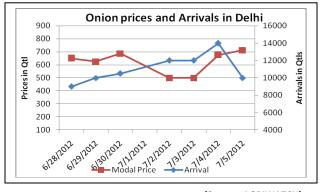
- Arrivals which were fallen earlier in Indore and Piplagaon have increased yesterday as farmers and stockiest have released more onion at higher price. Since rain has come in Maharashtra, kharif sowing will gather momentum.
- In Siliguri market onion is coming from different parts like Nasik, Indore and Rajasthan which contribute 25%, 40% and 35% respectively of the total arrivals. As per the trader prices are expected to increase further as market is strengthening.
- In Nasik, presently wholesale prices are trading between Rs 600- 650/Qtl which is 33% less than last year.
- In Bhavnagar (Gujarat) local produced onion will not be available in market after few days as this year production is 35% less compared to last year production. Prices are expected to increase here once the local stock gets over.

Onion Prices & Arrivals in Producing & Consumption Centers









(Source: AGRIWATCH)

Onion Prices & Arrivals in Major Mandis as on 5/07/2012

Mandi	Lasalgaon	Piplagaon	Pune	Mumbai	Indore	Bangalore	Belgaun
Price (in Qtl)	151-676	550-600	500-700	500-800	300-650	800-1000	400-925
Arrivals (in Qtl)	18000	22000	5000	10000	15000	18000	3500

Onion Prices & Arrivals in Major Mandis as on 4/07/2012

Mandi	Lasalgaon	Piplagaon	Pune	Mumbai	Indore	Bangalore	Belgaun
Price (in Qtl)	500-600	450-500	550-750	750	300-600	800-900	500-950
Arrivals (in Qtl)	20000	18000	5000	5550	10000	18000	2500

(Source: AGRIWATCH)





6 July 2012

Onion Prices in major markets – Mandi vs. Retail as on 5th July 2012

Centre Name	Min. Price (Rs/Qtl)	Max. Price (Rs/Qtl)	Model. Price (Rs/Qtl)	Arrival (MT.)	Retail Price (Rs/Qtl)
ABOHAR	520	680	600	118	1200
AGRA	475	530	505	110	1000
AMRITSAR	700	800	750	180	1200
CHANDIGARH	750	850	800	80	1000
CHENNAI	900	1100	1000	440	1500
GANGATOK	1200	1600	1400	3	1700
GUWAHATI	1200	1300	1250	110	1700
JAMMU	800	900	850	200	1200
KANPUR	450	650	550	720	1200
LASALGAON	400	500	460	270	700
LUCKNOW	700	800	750	36	1100
NAGPUR	650	750	700	320	1200
NASIK	450	550	520	270	750
PIMALGAON	450	550	520	260	750
PUNE	700	750	730	754	900
RAIPUR	600	750	650	33	1200
RANCHI	850	950	880	235	1100
SHIMLA	1000	1300	1200	15	1500
SRINAGAR	950	1050	1000	180	1500
SURAT	600	700	650	200	1000
TRIVENDRUM	1000	1100	1050	45	1600

(Source: NHB)

Disclaimer

The information contained in this document has been compiled by Agriwatch from sources believed to be reliable, such as NHB, Agmarknet, etc. and directly from traders in mandis. However, users of this data are requested to use the information with due caution and crosscheck with other sources. This document is not, and should not be construed as an offer to sell or buy any commodities. This document may not be reproduced, distributed or published without the express consent of SFAC



