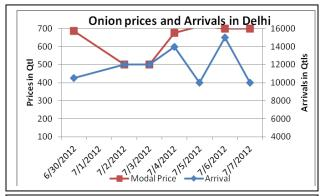
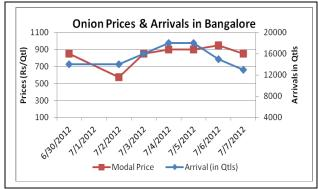
9 July 2012

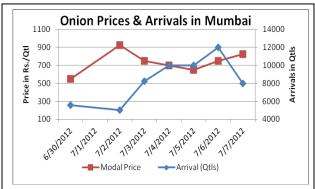
### **Onion Fundamentals:**

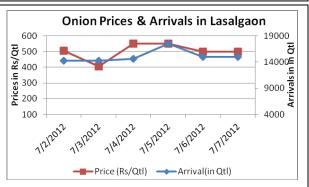
- Traders from Lasalgaon are speculating a price rise by end of July as demand is likely to pick up.
- Market of Bhavnagar (Gujarat) will not have locally produced onions in few days and will depend on onion from Maharashtra.
- Due to higher production in previous Rabi season and prevailing lower prices in Onion producing region, Govt. extended the onion export without any MEP. This would likely to support prices through increased demand in export market and traders interest to stock the onion.
- In Delhi, the arrival has been increasing but prices are still showing the upward trend which indicates good consumption demand.

## **Onion Prices & Arrivals in Producing & Consumption Centers**









(Source: AGRIWATCH)

### Onion Prices & Arrivals in Major Mandis as on 07/07/2012

Mandi	Lasalgaon	Piplagaon	Pune	Mumbai	Indore	Bangalore	Belgaun
Price (in Qtl)	350-650	-	-	700-950	300-600	800-900	500-850
Arrivals (in Qtl)	15000	-	-	8000	15000	13000	3500

### Onion Prices & Arrivals in Major Mandis as on 06/07/2012

Mandi	Lasalgaon	Piplagaon	Pune	Mumbai	Indore	Bangalore	Belgaun
Price (in Qtl)	350-650	550-600	600-700	600-900	300-600	900-1000	400-925
Arrivals (in Qtl)	15000	25000	4000	12000	12000	15000	3500





9 July 2012

(Source: AGRIWATCH)

# Onion Prices in major markets - Mandi vs. Retail as on 7<sup>th</sup> July 2012

S.No.	Centre Name	Min Price	Max Price	Avg Price	Arrivals	Retail Price (Rs/Qtl)
		(Rs/QtI)	(Rs/QtI)	(Rs/QtI)	(MT)	
1	ABOHAR	480	640	560	120	1000
2	AGRA	440	490	465	120	1000
3	AHMEDABAD	500	700	600	243	900
4	AMRITSAR	750	900	850	170	1200
5	BARAUT	1100	1200	1150	6	1600
6	BHOPAL	500	600	550	70	700
7	BHUBANESHWAR	800	900	850	300	1150
8	CHANDIGARH	600	700	650	70	900
9	CHENNAI	900	1100	1000	450	1500
10	DEHRADUN	782	877	817	30	1500
11	DELHI	700	800	750	1173	1500
12	GANGATOK	1200	1500	1400	2	1600
13	GUWAHATI	1150	1250	1200	130	1700
14	JAIPUR	675	725	705	358	1100
15	JAMMU	800	900	850	200	1300
16	LUCKNOW	650	750	700	42	1000
17	MUMBAI	500	800	700	1465	1000
18	PUNE	700	800	750	1019	1000
19	RAIPUR	600	760	660	30	1200
20	RANCHI	800	900	850	240	1100
21	SHIMLA	1100	1200	1150	16	1500
22	SRINAGAR	900	1000	970	200	1500
23	SURAT	500	700	600	225	1000

(Source: NHB)

#### Disclaimer

The information contained in this document has been compiled by Agriwatch from sources believed to be reliable, such as NHB, Agmarknet, etc. and directly from traders in mandis. However, users of this data are requested to use the information with due caution and crosscheck with other sources. This document is not, and should not be construed as an offer to sell or buy any commodities. This document may not be reproduced, distributed or published without the express consent of SFAC



