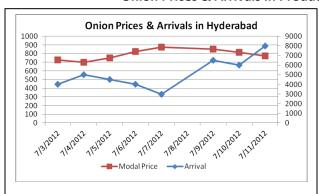
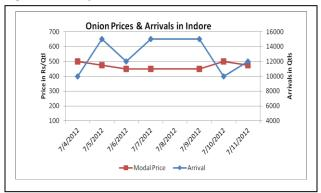
12 July 2012

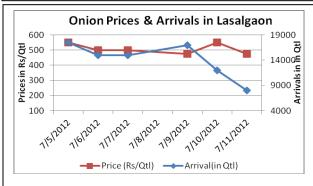
Onion Fundamentals:

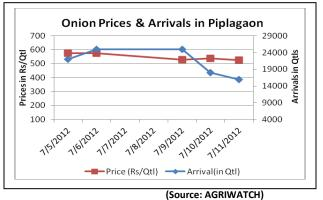
- Onion prices are expected to increase in coming days as local arrivals in various growing regions have reduced and stored onion of Rabi season in Maharashtra and MP is in demand everywhere.
- In Jaipur 65% onion is coming from Jodhpur, Kota and Mathania whereas rest of the onion is coming from Indore. Currently the prices are hovering between Rs700- Rs750 per quintal and further likely to increase.
- In Belgaum (Karnataka) 30 % of total arrival is coming from local region whereas rest of 70% is coming from Maharashtra region. As per the traders farmers have hoarded the onion in hope of rise in prices. Release of onion in market might increase after 2-3 weeks.
- Meanwhile, retail prices of onion in various cities are hovering between Rs. 700-1700/Qtl. The highest price is recorded in Guwahati and Trivendrum as these cities are situated very far from producing region.

Onion Prices & Arrivals in Producing & Consumption Centers









Onion Prices & Arrivals in Major Mandis as on 11/07/2012

omen inces a various in major manais as on 22, 67, 2022							
Mandi	Lasalgaon	Piplagaon	Pune	Mumbai	Indore	Bangalore	Belgaun
Price (in Qtl)	350-600	500-550	700-900	700-850	300-650	800-940	400-850
Arrivals (in Qtl)	8000	16000	1250	15000	12000	16000	3500

Onion Prices & Arrivals in Major Mandis as on 10/07/2012

Mand	ik	Lasalgaon	Piplagaon	Pune	Mumbai	Indore	Bangalore	Belgaun
Price (in	Qtl)	400-700	525-550	600-700	700-850	300-700	800-900	500-850
Arrivals (i	n Qtl)	12000	18000	3000	15000	10000	18000	3500

(Source: AGRIWATCH)





Market Intelligence System

Daily Onion Report

12 July 2012

Onion Prices in major markets – Mandi vs. Retail as on 11th July 2012

Centre Name	Min. Price (Rs/Qtl)	Max. Price (Rs/Qtl)	Model Price (Rs/Qtl)	Arrival (MT.)	Retail Price (Rs/Qtl)
AGRA	470	580	525	96	1000
AHMEDABAD	500	650	550	210	900
AMRITSAR	700	900	800	160	1500
BARAUT	1300	1400	1350	6	1700
BHOPAL	500	600	550	70	800
CHANDIGARH	950	1150	1050	55	1600
CHENNAI	900	1100	1000	500	1500
DEHRADUN	772	880	815	25	1500
GANGATOK	1200	1500	1400	3	1500
GUWAHATI	1100	1300	1200	140	1700
JAIPUR	600	700	660	361	1100
JAMMU	800	900	850	200	1300
KANPUR	550	750	650	540	1200
LASALGAON	450	500	480	300	700
LUCKNOW	720	800	760	40	1100
NAGPUR	575	675	625	230	1000
NASIK	500	600	560	240	800
PATNA	800	900	850	15	1500
PIMALGAON	475	525	510	260	725
PUNE	700	900	800	1250	1100
RAIPUR	575	725	650	43	1200
RANCHI	765	890	875	260	1100
SHIMLA	1100	1300	1200	14	1500
SRINAGAR	950	1000	980	170	1500
SURAT	500	600	550	250	1000
TRIVENDRUM	1000	1200	1100	55	1700

(Source: NHB)

Disclaime

The information contained in this document has been compiled by Agriwatch from sources believed to be reliable, such as NHB, Agmarknet, etc. and directly from traders in mandis. However, users of this data are requested to use the information with due caution and crosscheck with other sources. This document is not, and should not be construed as an offer to sell or buy any commodities. This document may not be reproduced, distributed or published without the express consent of SFAC



