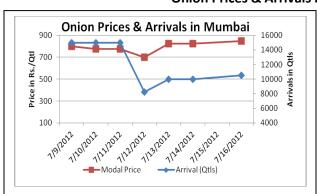
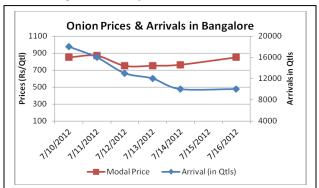
17 July 2012

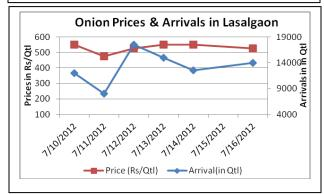
Onion Fundamentals:

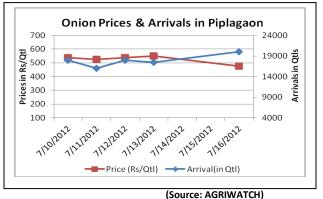
- In Nasik, prices are hovering between Rs 500- Rs600 per quintal. Last year at this particular time prices were more as compare to this year and moving around Rs850-Rs950/quintal. As Per the trader prices are expected to increase after the monsoon.
- In Piplagaon arrivals are continuously increasing from last 3-4 days. The reason behind increased arrivals is the pre monsoonal rains which have led to farmers fear that their crops may spoil. Increased arrivals have adversely affected the prices which have decreased from Rs575/qtl to Rs475 quintals.
- In Jaipur, 65% onion is coming from Jodhpur, Kota and Mathania whereas rest of the onion is coming from Indore. Currently the prices are hovering between Rs800- Rs850 per quintal which has increased by Rs100/quintal in compared to last one week. Further, prices are likely to touch Rs1000/quintal.
- Meanwhile, retail prices in different cities were reported between Rs. 900-1800/Qtl. The highest prices of Rs. 1800 were recorded in Guwahati followed by Chennai, Shimla, Gangtok, Delhi, Patna at Rs. 1500

Onion Prices & Arrivals in Producing & Consumption Centers









Onion Prices & Arrivals in Major Mandis as on 16/07/2012

Mandi	Lasalgaon	Piplagaon	Pune	Mumbai	Indore	Bangalore	Belgaun
Price (in Qtl)	450-600	450-500	700-750	750-950	300-600	800-900	400-850
Arrivals (in Qtl)	14000	20000	5000	10500	15000	10000	3500

Onion Prices & Arrivals in Major Mandis as on 14/07/2012

Mandi	Lasalgaon	Piplagaon	Pune	Mumbai	Indore	Bangalore	Belgaun
Price (in Qtl)	500-600	-	-	700-950	300-600	700-825	400-850
Arrivals (in Qtl)	12500	-	-	10000	15000	10000	3500





Market Intelligence System

Daily Onion Report

17 July 2012 (Source: AGRIWATCH)

Onion Prices in major markets – Mandi vs. Retail as on 16th July 2012

Centre	Min. Price	Max. Price	Model Price	Arrival	Retail Price
Name	(Rs/Qtl)	(Rs/QtI)	(Rs/QtI)	(MT.)	(Rs/QtI)
AGRA	600	800	700	90	1200
AHMEDABAD	550	700	620	270	900
BHOPAL	600	700	650	34	800
CHENNAI	900	1100	1000	450	1500
DEHRADUN	807	870	827	25	1500
DELHI	700	850	775	687	1500
GANGATOK	1200	1400	1300	2	1500
GUWAHATI	1200	1500	1400	120	1800
JAIPUR	700	800	760	248	1200
JAMMU	800	1000	900	127	1500
KANPUR	550	750	650	414	1200
KOLKATA	950	1100	1025	480	1500
LUCKNOW	700	800	750	42	1000
MUMBAI	600	840	700	1005	1000
NAGPUR	575	675	625	200	1000
PATNA	800	900	850	20	1500
PUNE	600	750	675	916	900
RANCHI	775	960	890	260	1100
SHIMLA	1000	1200	1100	14	1500
SURAT	500	700	600	200	1200

(Source: NHB)

Disclaimer

The information contained in this document has been compiled by Agriwatch from sources believed to be reliable, such as NHB, Agmarknet, etc. and directly from traders in mandis. However, users of this data are requested to use the information with due caution and crosscheck with other sources. This document is not, and should not be construed as an offer to sell or buy any commodities. This document may not be reproduced, distributed or published without the express consent of SFAC





Market Intelligence System

Daily Onion Report

17 July 2012



