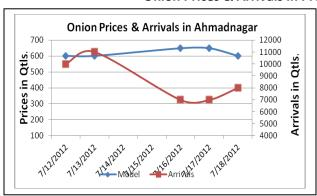
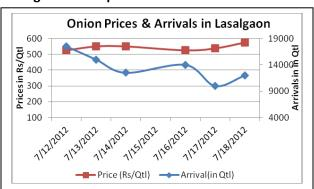
19 July 2012

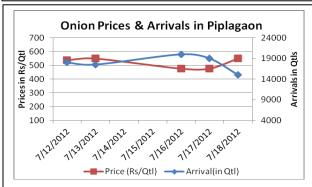
#### **Onion Fundamentals:**

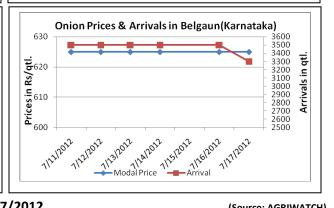
- As per the state Agri. Dept of Andhra Pradesh, so far 15% of onion sowing is completed which was done by 28% last year at this particular period of time. This delay in sowing is due to late arrival of
- In Belgaun (Karnataka) market is stable from starting of this month. Traders are expecting increase in prices and cross Rs 1000 per quintal this year. Currently the arrivals are low because it's raining in the local region from where onion comes.
- In Belgaun (Karnataka) currently the onion is coming from Maharashtra and local region (Bagwadi) which are supplying 32% and 68% of the total arrival in Belgaun market. Last year prices were almost same hovering between Rs650- Rs700/qtl but this year they are expecting the prices to increase.
- In Piplagaon arrivals have decreased due to decrease in exports which had pushed the mandi prices from Rs 475/quintal to Rs550/quintals in last two-three weeks.

# **Onion Prices & Arrivals in Producing & Consumption Centers**









### Onion Prices & Arrivals in Major Mandis as on 18/07/2012

(Source: AGRIWATCH)

Mandi	Lasalgaon	Piplagaon	Pune	Mumbai	Indore	Bangalore	Belgaun
Price (in Qtl)	550-600	500-600	700-800	600-820	300-600	800-1000	400-850
Arrivals (in Qtl)	12000	15000	8930	7700	10000	7000	3300

#### Onion Prices & Arrivals in Major Mandis as on 17/07/2012

Mandi	Lasalgaon	Piplagaon	Pune	Mumbai	Indore	Bangalore	Belgaun
Price (in Qtl)	500-575	450-500	650-700	600-820	300-600	800-900	400-850
Arrivals (in Qtl)	10000	19000	4000	8000	10000	8000	3500

(Source: AGRIWATCH)





# **Market Intelligence System**

# **Daily Onion Report**

19 July 2012

Onion Prices in major markets – Mandi vs. Retail as on 18<sup>th</sup> July 2012

Centre Name	Min. Price (Rs/Qtl)	Max. Price (Rs/Qtl)	Model Price (Rs/Qtl)	Arrival (MT.)	Retail Price (Rs/Qtl)
AGRA	680	725	700	70	1200
AMRITSAR	750	850	800	160	1500
BARAUT	1200	1300	1250	6	1600
BHOPAL	650	750	700	36	900
CHANDIGARH	800	1000	900	65	1300
CHENNAI	1000	1200	1100	450	1600
DEHRADUN	816	888	827	25	1500
GANGATOK	1200	1500	1400	2	1500
GUWAHATI	1000	1200	1100	150	1800
JAIPUR	600	700	660	435	1100
JAMMU	800	900	850	130	1400
KANPUR	500	700	600	624	1200
KOLKATA	900	1050	975	320	1500
LUCKNOW	750	800	775	45	1000
MUMBAI	600	850	750	920	1000
NAGPUR	575	675	625	220	1000
PATNA	750	850	800	30	1500
PUNE	700	800	750	893	1000
RANCHI	750	918	850	240	1100
SHIMLA	1000	1200	1100	14	1500
SRINAGAR	1250	1500	1350	80	2000
SURAT	600	650	625	218	1000

(Source: NHB)

# Disclaimer

The information contained in this document has been compiled by Agriwatch from sources believed to be reliable, such as NHB, Agmarknet, etc. and directly from traders in mandis. However, users of this data are requested to use the information with due caution and crosscheck with other sources. This document is not, and should not be construed as an offer to sell or buy any commodities. This document may not be reproduced, distributed or published without the express consent of SFAC



