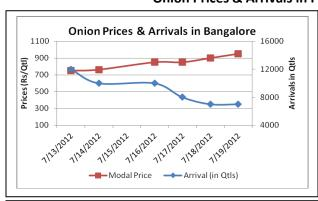
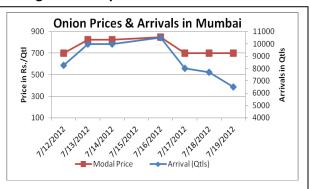
20 July 2012

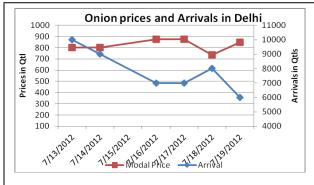
Onion Fundamentals:

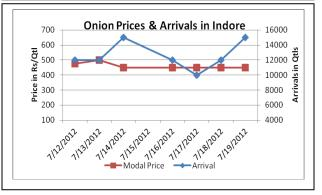
- In Indore, local produced onion is coming in market. This local produced will be available till September-October. Prices are likely to increase in coming days, currently they are hovering between Rs450- Rs 500/ quintal.
- In Bangalore, onion is majorly coming from Maharashtra region only as local produced onion from Bijapur is completely over now. Prices have continuously increased in last 4-5 days from Rs 780 to Rs 870/ quintal because of the low arrivals.
- In Ahmedabad, onion is coming from Maharashtra region only. Rarely 1-2 truck per day is coming from local region. As per the traders prices are constant at Rs600/quintal from last two week and expected to increase from next week onward.
- Meanwhile, retail prices are hovering in between Rs. 700-2000/ quintal. The highest prices of Rs. 2000/ qtl were recorded in Trivandrum and Srinagar followed by Guwahati and Bhubaneswar at Rs 1800 and Rs1600 respectively.

Onion Prices & Arrivals in Producing & Consumption Centers









(Source: AGRIWATCH)

Onion Prices & Arrivals in Major Mandis as on 19/07/2012

Mandi	Lasalgaon	Piplagaon	Pune	Mumbai	Indore	Bangalore	Belgaun
Price (in Qtl)	550-600	-	650-750	600-800	300-600	900-1000	400-850
Arrivals (in Qtl)	10000	-	4000	6500	15000	7000	3300

Onion Prices & Arrivals in Major Mandis as on 18/07/2012

Mandi	Lasalgaon	Piplagaon	Pune	Mumbai	Indore	Bangalore	Belgaun
Price (in Qtl)	550-600	500-600	700-800	600-820	300-600	800-1000	400-850
Arrivals (in Qtl)	12000	15000	8930	7700	10000	7000	3300

(Source: AGRIWATCH)





Market Intelligence System

Daily Onion Report

20 July 2012

Onion Prices in major markets – Mandi vs. Retail as on 19th July 2012

Centre	Min. Price	Max. Price	Model Price	Arrival	Retail Price
Name	(Rs/QtI)	(Rs/QtI)	(Rs/QtI)	(MT.)	(Rs/QtI)
ABOHAR	640	750	695	115	1200
AGRA	650	740	695	80	1200
AHMEDABAD	550	700	620	273	1200
AMRITSAR	650	850	700	170	1500
BARAUT	1100	1200	1150	6	1500
BHOPAL	600	800	700	40	1000
BHUBANESHWAR	900	1000	950	400	1250
CHANDIGARH	1000	1200	1100	63	1600
CHENNAI	1000	1200	1100	450	1600
DELHI	650	775	712	1051	1400
GANGATOK	1200	1500	1400	2	1500
GUWAHATI	1000	1200	1100	130	1800
JAIPUR	700	800	755	344	1200
JAMMU	900	1000	950	110	1500
KANPUR	500	700	600	516	1200
LASALGAON	450	550	520	270	700
LUCKNOW	760	800	780	38	1000
MUMBAI	600	800	700	650	1000
NAGPUR	550	675	613	250	1000
NASIK	500	600	560	260	800
PATNA	750	850	800	40	1500
PIMALGAON	600	650	620	235	800
PUNE	700	800	750	788	1000
RAIPUR	600	750	700	40	1200
RANCHI	800	950	850	245	1100
SHIMLA	1100	1300	1200	13	1500
SRINAGAR	1300	1500	1400	75	2000
SURAT	500	600	550	240	1000
TRIVENDRUM	1200	1400	1300	55	2000

(Source: NHB)

Disclaime

The information contained in this document has been compiled by Agriwatch from sources believed to be reliable, such as NHB, Agmarknet, etc. and directly from traders in mandis. However, users of this data are requested to use the information with due caution and crosscheck with other sources. This document is not, and should not be construed as an offer to sell or buy any commodities. This document may not be reproduced, distributed or published without the express consent of SFAC



