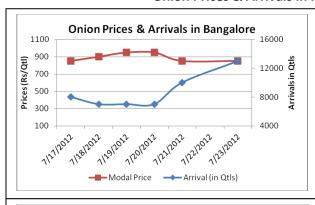
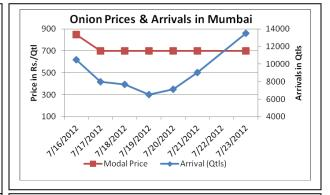
24 July 2012

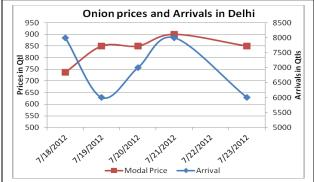
Onion Fundamentals:

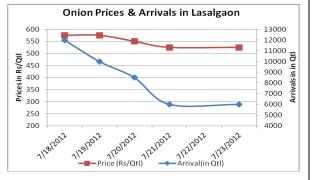
- As per the trader from Lasalgaon, arrivals are falling continuously because of the rain, low quality of onion in market and less export demand. In last 4 days arrivals have declined to 6000-7000 quintal from 11000 quintal few days back. Arrivals may decline further if prices do not increase from here.
- In Lasalgaon export demand is less because Dubai and far Middle East countries are importing from China and Egypt. Export demand is expected to increase from August end only as per the trader from Lasalgaon.
- According to Delhi Agriculture Marketing Board prices of onion are expected to increase further because major producing states like Karnataka and Maharashtra are not expecting a good crop this season because of low rainfall.
- As per the trader deficit rainfall over the major growing region like Karnataka and Maharashtra has affected the sowing to a very large extent. Rains in August are very crucial as still large part of area is unsown and shortfall could makeup if rain comes in good amount in these areas.

Onion Prices & Arrivals in Producing & Consumption Centers









(Source: AGRIWATCH)

Onion Prices & Arrivals in Major Mandis as on 23/07/2012

Mandi	Lasalgaon	Piplagaon	Pune	Mumbai	Indore	Bangalore	Belgaun
Price (in Qtl)	500-550	-	750-850	600-800	700	800-900	350-850
Arrivals (in Qtl)	8000	-	7000	13500	15000	13000	3500

Onion Prices & Arrivals in Major Mandis as on 21/07/2012

Mandi	Lasalgaon	Piplagaon	Pune	Mumbai	Indore	Bangalore	Belgaun
Price (in Qtl)	500-550	-	-	640-840	300-700	800-900	350-850
Arrivals (in Qtl)	6000	-	-	9050	11000	10000	3500

(Source: AGRIWATCH)





Market Intelligence System

Daily Onion Report

24 July 2012

Onion Prices in major markets – Mandi vs. Retail as on 23rd July 2012

Centre Name	Min. Price (Rs/Qtl)	Max. Price (Rs/QtI)	Model Price (Rs/Qtl)	Arrival (MT.)	Retail Price (Rs/Qtl)
ABOHAR	650	840	745	125	1200
AHMEDABAD	500	700	600	257	900
AMRITSAR	600	800	750	180	1200
BARAUT	1200	1300	1250	4	1600
BHOPAL	700	800	750	35	900
CHANDIGARH	875	1000	938	70	1400
CHENNAI	1000	1200	1100	480	1600
DELHI	675	775	725	170	1400
GANGATOK	1000	1400	1200	3	1500
GUWAHATI	1250	1350	1300	100	1800
HYDERABAD	800	1000	900	83	1200
JAIPUR	700	800	755	330	1200
JAMMU	900	1000	950	150	1400
KOLKATA	750	850	800	6080	1300
LUCKNOW	900	1000	950	30	1300
MUMBAI	600	800	700	1350	1200
NAGPUR	550	675	613	290	900
PATNA	700	900	800	60	1400
PUNE	600	750	675	935	900
RAIPUR	600	7500	700	40	1200
RANCHI	805	918	890	245	1100
SHIMLA	1050	1150	1100	16	1500
SRINAGAR	1350	1500	1400	90	2000
SURAT	500	600	550	210	1000
TRIVENDRUM	1200	1400	1300	55	2000

(Source: NHB)

Disclaimer

The information contained in this document has been compiled by Agriwatch from sources believed to be reliable, such as NHB, Agmarknet, etc. and directly from traders in mandis. However, users of this data are requested to use the information with due caution and crosscheck with other sources. This document is not, and should not be construed as an offer to sell or buy any commodities. This document may not be reproduced, distributed or published without the express consent of SFAC



