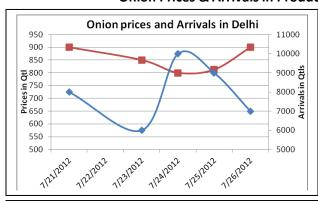
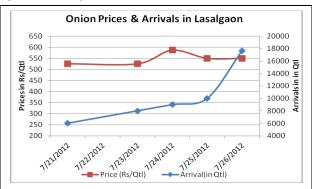
26 July 2012

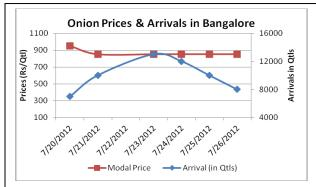
Onion Fundamentals:

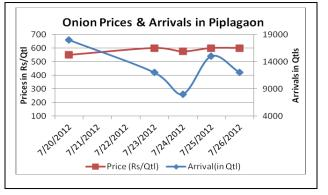
- In Indore, locally produced onion is arriving in the market. This local produce will be available till September-October. Prices are currently hovering between Rs 450 to Rs 500/ quintal but are likely to increase in the coming days.
- In Delhi's Azadpur market, onion is mainly coming from Madhya Pradesh and Rajasthan which are contributing 70% and 30% respectively to the total arrival. As per a trader, prices are expected to remain firm till mid of August.
- As per the State Agriculture Department of Andhra Pradesh, so far 20% of onion sowing is completed as compared to 36% at the same time last year. This delay in sowing is due to late arrival of monsoon.
- Meanwhile, retail prices are hovering in the range of Rs. 500-1500/Qtl. The highest prices were recorded in Trivandrum followed by Guwahati and Chennai at Rs2000, Rs1800 and Rs1600 /quintal respectively.

Onion Prices & Arrivals in Producing & Consumption Centers









(Source: AGRIWATCH)

Onion Prices & Arrivals in Major Mandis as on 26/07/2012

Mandi	Lasalgaon	Pimplagaon	Pune	Mumbai	Indore	Bangalore	Belgaum
Price (in Qtl)	200-691	550-650	600-800	600-850	300-600	800-900	300-750
Arrivals (in Qtl)	17650	12000	8800	8700	12000	8000	5000

Onion Prices & Arrivals in Major Mandis as on 25/07/2012

Mandi	Lasalgaon	Pimplagaon	Pune	Mumbai	Indore	Bangalore	Belgaum
Price (in Qtl)	450-650	550-650	650-775	600-820	300-700	800-900	300-750
Arrivals (in Qtl)	10000	15000	4500	8900	15000	10000	5000

(Source: AGRIWATCH)







Market Intelligence System

Daily Onion Report

26 July 2012

Onion Prices in major markets – Mandi vs. Retail as on 26th July 2012

Centre Name	Min. Price (Rs/Qtl)	Max. Price (Rs/Qtl)	Modal Price (Rs/Qtl)	Arrival (MT.)	Retail Price (Rs/Qtl)
ABOHAR	650	830	740	115	1500
AGRA	650	750	700	85	1000
AHMEDABAD	500	700	600	243	900
AMRITSAR	650	750	700	190	1200
BARAUT	1000	1100	1050	4	1400
BHUBANESHWAR	850	950	900	250	1400
CHANDIGARH	800	1000	900	80	1400
CHENNAI	900	1100	1000	600	1600
GANGATOK	1200	1500	1400	2	1600
GUWAHATI	1300	1400	1350	110	1800
HYDERABAD	700	900	800	79	1200
JAIPUR	700	800	760	356	1200
JAMMU	900	1100	1000	127	1500
LASALGAON	500	600	560	180	800
LUCKNOW	1000	1050	1025	35	1200
MUMBAI	600	820	700	890	1200
NASIK	600	700	660	150	900
PATNA	700	900	800	15	1400
PIMALGAON	550	650	610	170	850
PUNE	700	800	750	970	1000
RAIPUR	600	750	700	40	1200
SHIMLA	1100	1200	1150	14	1500
SRINAGAR	1050	1150	1100	150	1500
SURAT	500	700	650	200	1100
TRIVENDRUM	1000	1200	1100	55	1700

(Source: NHB)

Disclaime

The information contained in this document has been compiled by Agriwatch from sources believed to be reliable, such as NHB, Agmarknet, etc. and directly from traders in mandis. However, users of this data are requested to use the information with due caution and crosscheck with other sources. This document is not, and should not be construed as an offer to sell or buy any commodities. This document may not be reproduced, distributed or published without the express consent of SFAC



