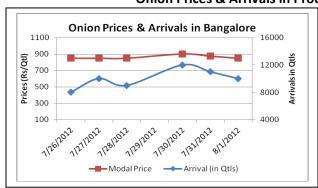
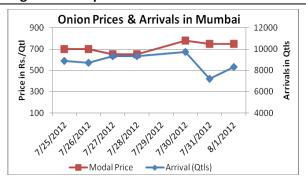
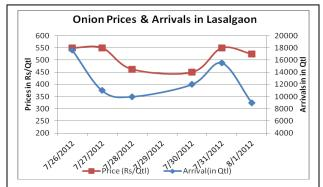
Onion Fundamentals:

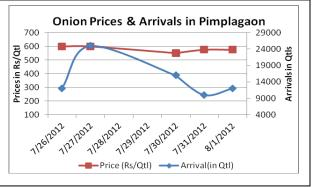
- In Lasalgaon and Pimplagaon, onion sowing has not been affected much by weak monsoon in those areas where farmers have proper arrangements for irrigation and there will be no decrease in area or yield. However, farmers who do not have irrigation facility are shifting to other crops. Therefore, area under onion crop is likely to be lower as compared to last year.
- In Gujarat, only 10 % of last year's Kharif area has been sown so far. As per trade sources, if it rains in August and September, than 50%-60% of last year's area would be covered. Now sowing completely depends upon the rainfall.
- As per a trader, the price trend is still bearish in Lasalgaon and Pimplagaon. Farmers are bringing to the market the produce they had harvested in April and May. Thinking that prices will pick up by July, they had stored a large part of their produce which has now started spoiling. Prices are likely to remain steady for next two weeks which are hovering in the range of Rs 500/quintal to Rs 650/quintal.

Onion Prices & Arrivals in Producing & Consumption Centers









(Source: AGRIWATCH)

Onion Prices & Arrivals in Major Mandis as on 1/08/2012

Mandi	Lasalgaon	Pimplagaon	Pune	Mumbai	Indore	Bangalore	Belgaum
Price (in Qtl)	183-649	550-600	450-800	650-800	300-650	800-900	400-850
Arrivals (in Qtl)	9000	12000	4835	8320	17000	10000	6000

Onion Prices & Arrivals in Major Mandis as on 31/07/2012

Mandi	Lasalgaon	Pimplagaon	Pune	Mumbai	Indore	Bangalore	Belgaum
Price (in Qtl)	221-657	550-600	400-750	660-850	300-700	800-950	300-750
Arrivals (in Qtl)	15500	10000	7172	7200	11000	11000	6500

(Source: AGRIWATCH)





3 August 2012

Onion Prices in major markets – Mandi vs. Retail as on 1st August 2012

Centre Name	Min. Price (Rs/Qtl)	Max. Price (Rs/Qtl)	Modal Price (Rs/Qtl)	Arrival (MT.)	Retail Price (Rs/Qtl)
ABOHAR	650	820	735	120	1200
AHMEDABAD	500	700	600	267	900
AMRITSAR	650	875	825	175	1200
BHOPAL	600	800	700	50	900
CHANDIGARH	850	1000	900	80	1400
CHENNAI	1000	1200	1100	420	1600
DELHI	750	875	812	607	1500
GANGATOK	1200	1600	1400	2	1700
JAIPUR	600	700	660	364	1100
JAMMU	1000	1200	1100	200	1500
KANPUR	600	800	700	400	1500
KOLKATA	700	950	825	324	1400
LASALGAON	600	650	630	120	850
LUCKNOW	900	1000	950	50	1400
MUMBAI	650	800	750	832	1000
NASIK	700	800	760	90	1000
PATNA	700	900	800	15	1400
PIMALGAON	600	700	660	100	900
PUNE	600	800	700	875	1000
RAIPUR	650	725	700	32	1200
RANCHI	790	800	795	260	1100
SRINAGAR	1050	1150	1100	130	1500

(Source: NHB)

Disclaimer

The information contained in this document has been compiled by Agriwatch from sources believed to be reliable, such as NHB, Agmarknet, etc. and directly from traders in mandis. However, users of this data are requested to use the information with due caution and crosscheck with other sources. This document is not, and should not be construed as an offer to sell or buy any commodities. This document may not be reproduced, distributed or published without the express consent of SFAC



