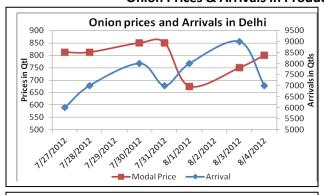
6 August 2012

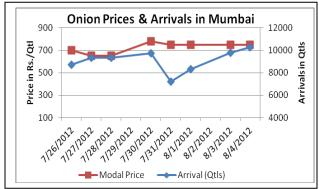
Onion Fundamentals:

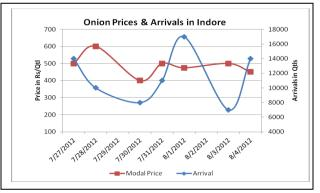
- Prices of onion have stabilized after growing regions received adequate rains. Also, demand from export market and north-eastern parts are good.
- In Nasik, as per a trader still the prices of onion are hovering in the range of Rs 450/quintal to Rs600/quintal. The reason behind low prices is that farmers are releasing low quality onion whose demand is less. They have kept the good quality onion with them in hope of high prices in coming month.
- In Kurnool (A.P) 25% sowing is completed of the total Kharif area. This year sowing is completed approximately in 6000 hectare which is 8% more compared to last year's sowing at this time.

Onion Prices & Arrivals in Producing & Consumption Centers









(Source: AGRIWATCH)

Onion Prices & Arrivals in Major Mandis as on 4/08/2012

Mandi	Lasalgaon	Pimplagaon	Pune	Mumbai	Indore	Bangalore	Belgaum
Price (in Qtl)	190-678	-	-	640-850	300-600	800-900	300-850
Arrivals (in Qtl)	19000	-	1	10250	14000	7000	4000

(Source: AGRIWATCH)

Onion Prices & Arrivals in Major Mandis as on 3/08/2012

Mandi	Lasalgaon	Pimplagaon	Pune	Mumbai	Indore	Bangalore	Belgaum
Price (in Qtl)	190-678	500-550	700-800	600-850	300-700	800-900	400-850
Arrivals (in Qtl)	19840	17500	4900	9800	7000	10000	6000

(Source: AGRIWATCH)





Market Intelligence System

Daily Onion Report

6 August 2012

Onion Prices in major markets – Mandi vs. Retail as on 4thAugust 2012

	lees in major markets		l us on 4 hugu			Retail Price
S.No.	Centre Name	Min Price	Max Price	Avg Price	Arrivals	(Rs/QtI)
		(Rs/QtI)	(Rs/QtI)	(Rs/QtI)	(MT)	
1	ABOHAR	540	680	610	135	1200
2	AGRA	550	650	600	60	1000
3	AHMEDABAD	500	700	600	227	900
4	AMRITSAR	600	850	750	180	1200
5	BARAUT	1000	1100	1050	3	1500
6	BHUBANESHWAR	900	1000	950	300	1200
7	CHANDIGARH	800	900	850	80	1200
8	CHENNAI	1000	1200	1100	450	1600
9	DEHRADUN	812	893	852	25	1500
10	DELHI	750	875	812	520	1500
11	GANGATOK	1000	1400	1200	3	1500
12	GUWAHATI	1100	1300	1200	120	1800
13	HYDERABAD	500	800	700	53	1000
14	JAIPUR	700	800	755	158	1200
15	JAMMU	800	900	850	240	1200
16	KOLKATA	750	925	838	1648	1300
17	LUCKNOW	750	900	825	60	1200
18	MUMBAI	600	850	750	980	1000
19	PATNA	700	900	800	10	1400
20	PUNE	700	800	750	490	1000
21	RAIPUR	640	725	700	33	1200
22	RANCHI	710	875	840	220	1100
23	SHIMLA	1100	1150	1125	18	1500
24	SRINAGAR	1050	1100	1080	130	1500
25	SURAT	500	600	550	250	1000
26	TRIVENDRUM	1000	1200	1100	45	1550

(Source: NHB)

Disclaimer

The information contained in this document has been compiled by Agriwatch from sources believed to be reliable, such as NHB, Agmarknet, etc. and directly from traders in mandis. However, users of this data are requested to use the information with due caution and crosscheck with other sources. This document is not, and should not be construed as an offer to sell or buy any commodities. This document may not be reproduced, distributed or published without the express consent of SFAC



