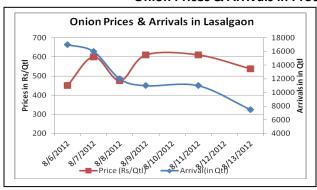
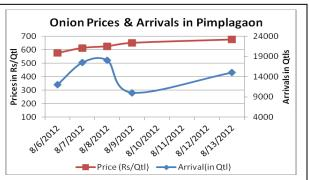
13 August 2012

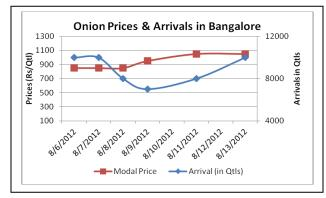
Onion Fundamentals:

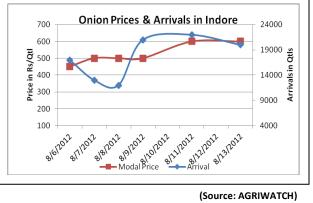
- In Lasalgaon and Pimplagaon prices are steady and ranging between Rs 500/ quintal- Rs 600/ quintal. As per trader prices are likely to increase because of rain Nasik, Ahmednagar and Pune which may lead to decrease in arrival in Mandis.
- In Gujarat, only 10 % of last year's Kharif area has been sown so far. As per trade sources, if it rains in August and September, than 50%-60% of last year's area would be covered. Now sowing completely depends upon the rainfall.
- In Indore market, onion is mainly arriving from local regions. Major demand for Indore side onions is from North India, especially Delhi and U.P. Prices are moving in the range Rs 500/quintal to Rs 700/ quintal. As per traders, prices are expected to touch Rs 800/quintal in the next coming days.

Onion Prices & Arrivals in Producing & Consumption Centers









(Source: AGRIWATCH)

Onion Prices & Arrivals in Major Mandis as on 13/08/2012

Mandi	Lasalgaon	Pimplagaon	Pune	Mumbai	Indore	Bangalore	Belgaum
Price (in Qtl)	250-825	650-700	650-800	600-900	500-700	1000-1100	400-950
Arrivals (in Qtl)	7500	15000	1600	10000	20000	10000	3500

Onion Prices & Arrivals in Major Mandis as on 11/08/2012

Mandi	Lasalgaon	Pimplagaon	Pune	Mumbai	Indore	Bangalore	Belgaum
Price (in Qtl)	150-750	-	-	650-850	500-700	1000-1100	400-950
Arrivals (in Qtl)	11000	-	-	10440	22000	8000	3500

*Pimplagaon & Pune market remain closed on Saturday (Source: AGRIWATCH)





13 August 2012

Onion Prices in major markets – Mandi vs. Retail as on 13th August 2012

Centre Name	Min. Price (Rs/QtI)	Max. Price (Rs/Qtl)	Modal Price (Rs/Qtl)	Arrival (MT.)	Retail Price (Rs/Qtl)
ABOHAR	560	680	620	125	1200
AHMEDABAD	550	800	675	261	1000
AMRITSAR	800	900	850	170	1500
BARAUT	900	1000	950	3	1300
BHOPAL	550	650	600	62	750
CHENNAI	1200	1400	1300	460	1600
DELHI	650	875	765	381	1400
GANGATOK	1200	1400	1300	2	1700
GUWAHATI	1000	1300	1150	130	1800
JAIPUR	750	850	805	462	1200
JAMMU	900	1000	950	110	1400
LUCKNOW	750	875	800	24	1200
PATNA	800	900	850	10	1400
PUNE	700	900	800	728	1100
RAIPUR	750	850	800	27	1400
RANCHI	750	900	800	240	1100
SHIMLA	1050	1150	1100	18	1500
SRINAGAR	1200	1300	1250	40	1800
SURAT	500	650	600	240	1000
TRIVANDRUM	1100	1250	1200	55	1650

(Source: NHB)

Disclaimer

The information contained in this document has been compiled by Agriwatch from sources believed to be reliable, such as NHB, Agmarknet, etc. and directly from traders in mandis. However, users of this data are requested to use the information with due caution and crosscheck with other sources. This document is not, and should not be construed as an offer to sell or buy any commodities. This document may not be reproduced, distributed or published without the express consent of SFAC



