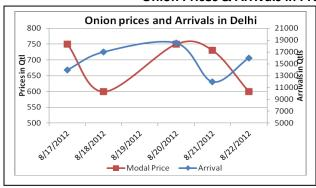
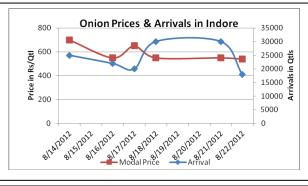
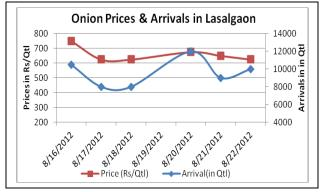
Onion Fundamentals:

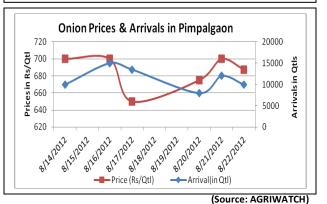
- In Maharashtra, approximately 40%-50% sowing is completed this year. Last year around 90% of the total kharif area was completed at this time. Further sowing is completely dependent on rainfalls.
- In Delhi, prices of onion in retail market are hovering in the range of Rs 18-Rs 20 /kg compared to last year Rs 22- Rs 25/ kg at this time. According to trade sources, prices are expected to pick up in a couple of days.
- According to trade sources in Tamil Nadu approximately 70-80% of sowing is completed. Last year sowing was almost completed in total Kharif area at this time.
- In retail market, prices are hovering in the range of Rs900 to Rs1800 /quintal. Maximum prices were seen in Guwahati followed by Kolkata and Shimla at Rs 1800, Rs 1700 and Rs1600 / quintal respectively.

Onion Prices & Arrivals in Producing & Consumption Centers









Onion Prices & Arrivals in Major Mandis as on 22/08/2012

Mandi	Lasalgaon	Pimpalgaon	Pune	Mumbai	Indore	Bangalore	Belgaum
Price (in Qtl)	450-800	650-725	800-900	650-950	540	1100-1200	800-900
Arrivals (in Qtl)	10000	10000	12420	14000	18000	16000	7500

Onion Prices & Arrivals in Major Mandis as on 21/08/2012

Mandi	Lasalgaon	Pimpalgaon	Pune	Mumbai	Indore	Bangalore	Belgaum
Price (in Qtl)	625-675	675-725	800-900	700-950	500-600	900-1100	1000-1100
Arrivals (in Qtl)	9000	12000	7400	12400	30000	10000	4000

(Source: AGRIWATCH)





Onion Prices in major markets – Mandi vs. Retail as on 22nd August 2012

Centre	Min. Price	Max. Price	Modal Price	Arrival	Retail Price
Name	(Rs/QtI)	(Rs/QtI)	(Rs/QtI)	(MT.)	(Rs/QtI)
ABOHAR	550	670	620	25	1000
AHMEDABAD	700	850	725	267	1100
BANGALORE	900	1100	1000	950	1500
BARAUT	900	1000	950	2	1400
BHOPAL	700	800	750	62	900
BHUBANESHWAR	1150	1200	1175	200	1500
CHANDIGARH	750	1000	875	63	1200
CHENNAI	1000	1200	1100	460	1500
DEHRADUN	914	977	943	27	1500
DELHI	725	900	825	1293	1500
GANGATOK	1000	1200	1100	3	1500
GUWAHATI	1050	1200	1120	110	1800
HYDERABAD	500	700	600	71	900
JAIPUR	675	725	705	294	1100
JAMMU	1100	1200	1150	200	1500
KOLKATA	1000	1375	1188	1776	1700
LUCKNOW	700	775	750	27	1000
MUMBAI	650	950	800	1400	1600
NAGPUR	600	800	700	300	1000
PATNA	800	900	850	30	1400
PUNE	800	900	850	1242	1100
RAIPUR	850	950	920	33	1500
RANCHI	1100	1230	1180	200	1400
SHIMLA	1100	1300	1200	17	1600
SRINAGAR	1300	1400	1350	60	1800
SURAT	500	600	550	200	1000

(Source: NHB)

Disclaimer

The information contained in this document has been compiled by Agriwatch from sources believed to be reliable, such as NHB, Agmarknet, etc. and directly from traders in mandis. However, users of this data are requested to use the information with due caution and crosscheck with other sources. This document is not, and should not be construed as an offer to sell or buy any commodities. This document may not be reproduced, distributed or published without the express consent of SFAC



