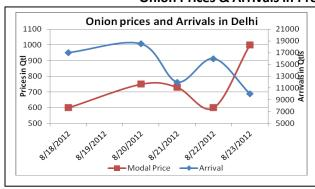
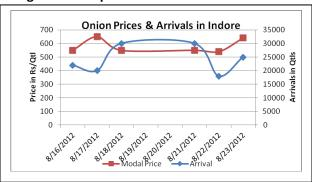
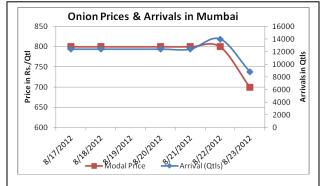
Onion Fundamentals:

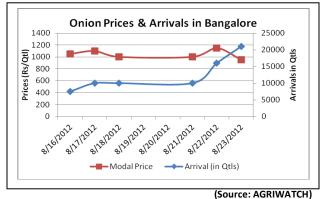
- According to sources in Delhi market, onion is mainly coming from Maharashtra, Madhya Pradesh and Indore which are contributing approximately 50%, 25% and 25% respectively to the total arrival.
- As per traders, Onion prices are likely to rise from current levels of Rs 6- 10 per kilo in the Azadpur wholesale market in Delhi to about Rs 14-15 /kg after August end. Last year at this time onions were selling near Rs5-6/Kg in Azadpur Mandi.
- In all the major onion growing regions like Maharashtra, Rajasthan, and Gujarat, sowing is completed in less than 50% of normal sowing area. Farmers are expecting to recover the sowing area of Kharif season in late kharif.
- In Pimpalgaon (Maharashtra) average prices are hovering in the range of Rs675/quintal to Rs 725/quintal in this month. According to trade sources, usually onion prices increases at this time but this year they haven't even touch a range of Rs 750/quintal.

Onion Prices & Arrivals in Producing & Consumption Centers









Onion Prices & Arrivals in Major Mandis as on 23/08/2012

Mandi Lasalgaon Pipalgaon Pune Mumbai Indore Bangalore Belgaum 750-800 650-725 800 600-950 640 900-1000 800-900 Price (in Qtl) 12000 10000 3000 8850 25000 21000 7500 Arrivals (in Qtl)

Onion Prices & Arrivals in Major Mandis as on 22/08/2012

| Mandi | Lasalgaon | Pimpalgaon | Pune | Mumbai | Indore | Bangalore | Belgaum |
|-------------------|-----------|------------|---------|---------|--------|-----------|---------|
| Price (in Qtl) | 450-800 | 650-725 | 800-900 | 650-950 | 540 | 1100-1200 | 800-900 |
| Arrivals (in Qtl) | 10000 | 10000 | 12420 | 14000 | 18000 | 16000 | 7500 |

(Source: AGRIWATCH)





Onion Prices in major markets – Mandi vs. Retail as on 23rd August 2012

| Centre | Min. Price | Max. Price | Modal Price | Arrival | Retail Price |
|--------------|------------|------------|-------------|---------|--------------|
| Name | (Rs/QtI) | (Rs/Qtl) | (Rs/Qtl) | (MT.) | (Rs/QtI) |
| ABOHAR | 620 | 780 | 700 | 135 | 1200 |
| AGRA | 600 | 800 | 700 | 80 | 1400 |
| AHMEDABAD | 700 | 850 | 725 | 247 | 1100 |
| AMRITSAR | 750 | 875 | 825 | 165 | 1200 |
| BHOPAL | 600 | 700 | 650 | 84 | 800 |
| BHUBANESHWAR | 1000 | 1100 | 1050 | 300 | 1300 |
| CHANDIGARH | 750 | 1000 | 875 | 65 | 1000 |
| CHENNAI | 1000 | 1200 | 1100 | 450 | 1500 |
| DELHI | 725 | 875 | 800 | 727 | 1500 |
| GANGATOK | 1000 | 1200 | 1100 | 3 | 1500 |
| JAIPUR | 650 | 750 | 705 | 244 | 1200 |
| JAMMU | 1100 | 1200 | 1150 | 170 | 1500 |
| KOLKATA | 1125 | 1375 | 1250 | 208 | 1450 |
| LUCKNOW | 700 | 800 | 750 | 35 | 1000 |
| MUMBAI | 600 | 950 | 700 | 885 | 1600 |
| NAGPUR | 600 | 800 | 700 | 320 | 1000 |
| PATNA | 800 | 900 | 850 | 30 | 1400 |
| PUNE | 800 | 900 | 850 | 1183 | 1000 |
| RAIPUR | 800 | 950 | 900 | 37 | 1400 |
| RANCHI | 1100 | 1250 | 1165 | 220 | 1400 |
| SHIMLA | 1200 | 1400 | 1300 | 18 | 1600 |
| SRINAGAR | 1300 | 1500 | 1400 | 50 | 1800 |
| SURAT | 550 | 650 | 600 | 210 | 1000 |
| TRIVANDRUM | 1200 | 1400 | 1300 | 50 | 1800 |

(Source: NHB)

Disclaime

The information contained in this document has been compiled by Agriwatch from sources believed to be reliable, such as NHB, Agmarknet, etc. and directly from traders in mandis. However, users of this data are requested to use the information with due caution and crosscheck with other sources. This document is not, and should not be construed as an offer to sell or buy any commodities. This document may not be reproduced, distributed or published without the express consent of SFAC



