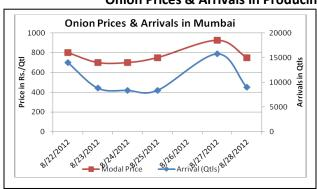
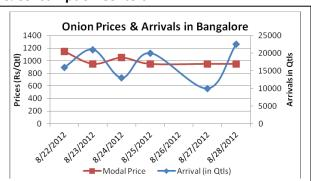
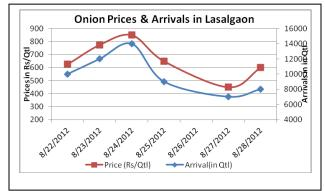
Onion Fundamentals:

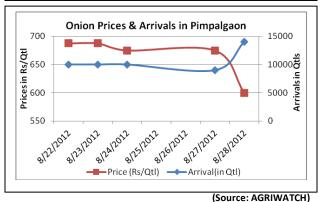
- In Lasalgaon, prices are hovering in the range of Rs 600 to Rs 750 / quintal. According to trade sources, prices are low because stocked onion is getting spoiled as rain is falling there. The other reason is that traders are not getting the NOC for exports from administration though the MEP has completely removed.
- According to trade sources, onion prices are likely to rise to Rs 14 –Rs 15/ kg from current levels of Rs 6- 10 per kilo in the Azadpur wholesale market in Delhi after August. Last year at this time onions were selling near Rs5-6/Kg in Azadpur Mandi.
- According to trade sources in Andhra Pradesh, total kharif sowing is completed by 60 % as compared to last year's 70% sowing. Total Kharif area for onion in Andhra Pradesh is approximately 25000-30000 hactares.

Onion Prices & Arrivals in Producing & Consumption Centers









Di Cari I i sa i sa li conforte

Onion Prices & Arrivals in Major Mandis as on 28/08/2012

| Mandi | Lasalgaon | Pipalgaon | Pune | Mumbai | Indore | Bangalore | Belgaum |
|-------------------|-----------|-----------|---------|---------|--------|-----------|---------|
| Price (in Qtl) | 550-650 | 550-650 | 800-850 | 600-900 | - | 900-1000 | 300-800 |
| Arrivals (in Qtl) | 8000 | 14000 | 7680 | 4850 | - | 22500 | 5500 |

Onion Prices & Arrivals in Major Mandis as on 27/08/2012

| Mandi | Lasalgaon | Pimpalgaon | Pune | Mumbai | Indore | Bangalore | Belgaum |
|-------------------|-----------|------------|---------|---------|--------|-----------|---------|
| Price (in Qtl) | 350-550 | 650-700 | 700-900 | 900-950 | - | 900-1000 | 300-800 |
| Arrivals (in Qtl) | 7000 | 9000 | 10830 | 15750 | - | 10000 | 5500 |

(Source: AGRIWATCH)





Onion Prices in major markets – Mandi vs. Retail as on 28th August 2012

| Centre | Min. Price | Max. Price | Modal Price | Arrival | Retail Price |
|--------------|------------|------------|--------------------|---------|--------------|
| Name | (Rs/Qtl) | (Rs/QtI) | (Rs/QtI) | (MT.) | (Rs/QtI) |
| ABOHAR | 620 | 780 | 700 | 118 | 1200 |
| AGRA | 700 | 800 | 750 | 65 | 1200 |
| AHMEDABAD | 600 | 800 | 700 | 264 | 1000 |
| AMRITSAR | 700 | 900 | 800 | 170 | 1500 |
| BANGALORE | 900 | 1100 | 1000 | 1300 | 1500 |
| BARAUT | 800 | 900 | 850 | 2 | 1300 |
| BHOPAL | 650 | 750 | 700 | 70 | 900 |
| BHUBANESHWAR | 900 | 1000 | 950 | 400 | 1300 |
| CHANDIGARH | 800 | 1000 | 900 | 60 | 1500 |
| CHENNAI | 1000 | 1400 | 1200 | 420 | 1600 |
| DEHRADUN | 925 | 998 | 960 | 25 | 1500 |
| DELHI | 750 | 900 | 825 | 1635 | 1500 |
| GANGATOK | 1000 | 1500 | 1400 | 3 | 1600 |
| GUWAHATI | 1000 | 1300 | 1160 | 100 | 1800 |
| JAIPUR | 700 | 800 | 760 | 260 | 1200 |
| JAMMU | 1100 | 1300 | 1200 | 180 | 1600 |
| LUCKNOW | 750 | 850 | 800 | 26 | 1000 |
| MUMBAI | 600 | 900 | 700 | 485 | 1200 |
| NAGPUR | 500 | 800 | 650 | 200 | 1000 |
| PATNA | 800 | 900 | 850 | 30 | 1400 |
| PUNE | 800 | 850 | 830 | 768 | 1000 |
| RAIPUR | 750 | 900 | 850 | 47 | 1300 |
| RANCHI | 800 | 1000 | 900 | 270 | 1200 |
| SHIMLA | 1150 | 1200 | 1175 | 16 | 1600 |
| SRINAGAR | 1300 | 1500 | 1400 | 75 | 1800 |
| SURAT | 500 | 600 | 550 | 220 | 1000 |
| TRIVANDRUM | 1100 | 1300 | 1200 | 60 | 1800 |

(Source: NHB)

Disclaimer

The information contained in this document has been compiled by Agriwatch from sources believed to be reliable, such as NHB, Agmarknet, etc. and directly from traders in mandis. However, users of this data are requested to use the information with due caution and crosscheck with other sources. This document is not, and should not be construed as an offer to sell or buy any commodities. This document may not be reproduced, distributed or published without the express consent of SFAC



