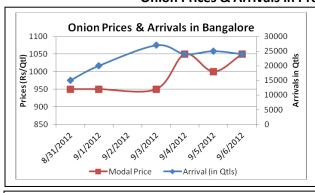
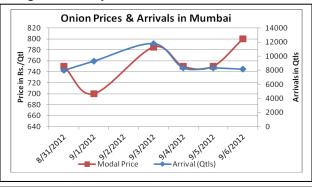
7 September 2012

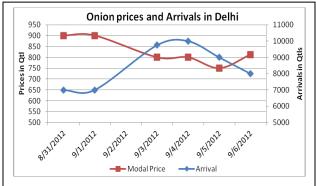
## **Onion Fundamentals:**

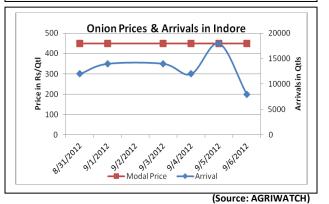
- In Pimplagaon (Maharashtra) market, average prices have fallen from Rs 650/quintal to approximately Rs 575/ quintal in last few days. According to trade sources, farmers/traders are bringing their low quality or damaged stocks to market which is much lower than anticipated. So, it results into decline in prices.
- In Indore, arrivals have declined because of heavy rainfall as farmers are not releasing much of their stocked onions. Presently prices are hovering in the range of Rs 450 to Rs500 /quintal and expected to increase in coming days.
- According to trade sources, prices of onion are expected to rise from month of October as a short full
  could occur between October and November as early kharif and kharif crop of onion is delayed by one
  month.

## **Onion Prices & Arrivals in Producing & Consumption Centers**









#### Onion Prices & Arrivals in Major Mandis as on 6/09/2012

Mandi	Lasalgaon	Pimpalgaon	Pune	Mumbai	Indore	Bangalore	Belgaum
Price (in Qtl)	550-600	550-700	750-800	550-950	300-600	1000-1100	500-950
Arrivals (in Qtl)	10000	12000	2000	8150	8000	24000	2200

### Onion Prices & Arrivals in Major Mandis as on 6/09/2012

omon rices a rantals in major manais as on 6/05/2012							
Mandi	Lasalgaon	Pimpalgaon	Pune	Mumbai	Indore	Bangalore	Belgaum
Price (in Qtl)	550-600	550-700	700-800	600-900	300-600	900-1100	500-950
Arrivals (in Qtl)	15000	16000	2500	9350	18000	25000	2200

(Source: AGRIWATCH)





# Onion Prices in major markets – Mandi vs. Retail as on 6<sup>th</sup> September 2012

Centre Name	Min. Price (Rs/Qtl)	Max. Price (Rs/Qtl)	Modal Price (Rs/Qtl)	Arrival (MT.)	Retail Price (Rs/Qtl)
	540	720	630	109	1200
ABOHAR					
AMRITSAR	625	825	775	170	1200
BARAUT	900	1000	950	2	1300
BHOPAL	600	700	650	54	800
BHUBANESHWAR	800	900	850	500	1300
CHANDIGARH	750	950	850	85	1200
CHENNAI	1000	1200	1100	500	1600
DEHRADUN	1100	1217	1153	25	1500
DELHI	700	900	800	889	1500
GANGATOK	1200	1600	1500	2	1700
GUWAHATI	1060	1350	1220	110	1800
JAIPUR	650	750	705	330	1200
JAMMU	1100	1200	1150	180	1500
KOLKATA	750	1125	938	1696	1400
LASALGAON	650	750	710	100	950
LUCKNOW	600	800	700	36	1000
MUMBAI	600	950	775	815	1200
NASIK	750	800	780	80	1000
PATNA	700	800	750	15	1300
PIMALGAON	675	725	710	90	925
PUNE	700	800	750	1071	900
RAIPUR	700	800	750	50	1200
RANCHI	780	900	850	265	1200
SHIMLA	1150	1250	1200	18	1600
TRIVANDRUM	1250	1400	1350	45	180

(Source: NHB)

#### Disclaimer

The information contained in this document has been compiled by Agriwatch from sources believed to be reliable, such as NHB, Agmarknet, etc. and directly from traders in mandis. However, users of this data are requested to use the information with due caution and crosscheck with other sources. This document is not, and should not be construed as an offer to sell or buy any commodities. This document may not be reproduced, distributed or published without the express consent of SFAC



