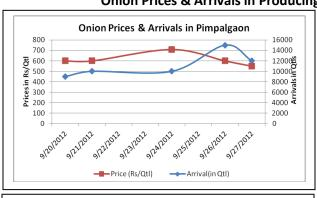
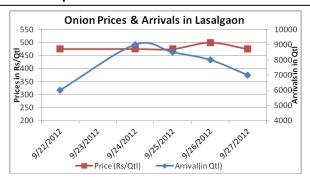
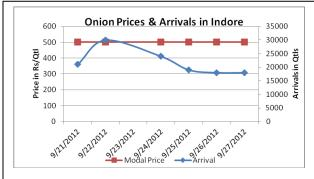
#### **Onion Fundamentals:**

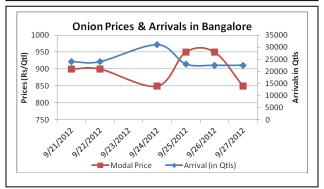
- In Bangalore, arrivals are constantly moving around 22000 quintals to 23000 quintals from last three days whereas prices have fallen to Rs 850/quintal from Rs 950/quintal. The reason behind high arrival and low price is that local produce onion is arriving in market.
- According to trade sources, newly-harvested crop is now available in Karnataka and Andhra Pradesh.
  Southern states are also Supplying to West Bengal and Orissa, replacing the Maharashtra onion, which has also affected the decline in prices in Maharashtra state.
- In Lasalgaon, arrivals have fallen to 7000 quintals per day from 8500 quintals per day in last 3-4 days because of low demand and stable prices. At present prices are hovering in the range of Rs 475/ quintal to Rs 500/ quintal.

### **Onion Prices & Arrivals in Producing & Consumption Centers**









(Source: AGRIWATCH)

### Onion Prices & Arrivals in Major Mandis as on 27/9/2012

Mandi	Lasalgaon	Pimpalgaon	Pune	Mumbai	Indore	Bangalore	Belgaum
Ivialiai							
Price (in Qtl)	450-500	400-700	600-700	500-900	300-700	700-1000	350-950
Arrivals (in Qtl)	7000	12000	9600	9600	18000	22500	7000

## Onion Prices & Arrivals in Major Mandis as on 26/9/2012

Mandi	Lasalgaon	Pimpalgaon	Pune	Mumbai	Indore	Bangalore	Belgaum
Price (in Qtl)	475-525	550-650	500-800	550-900	300-700	800-1100	350-950
Arrivals (in Qtl)	8000	15000	8000	11300	18000	22500	7000

(Source: AGRIWATCH)





# Onion Prices in major markets – Mandi vs. Retail as on 27<sup>th</sup> September 2012

Centre Name	Min. Price (Rs/QtI)	Max. Price (Rs/Qtl)	Modal Price (Rs/Qtl)	Arrival (MT.)	Retail Price (Rs/Qtl)
ABOHAR	550	720	635	120	1200
AGRA	630	760	695	110	1500
AHMEDABAD	500	650	570	270	900
AMRITSAR	700	800	750	160	1000
BARAUT	1100	1200	1150	2	1600
CHANDIGARH	850	950	900	72	1200
CHENNAI	1100	1300	1200	450	1600
DELHI	700	950	825	963	1500
GANGATOK	1200	1600	1500	1	1700
GUWAHATI	900	1200	1050	100	1800
JAIPUR	700	800	755	298	1200
JAMMU	1000	1100	1050	127	1400
KOLKATA	1200	1375	1288	176	1900
LASALGAON	650	750	710	110	950
LUCKNOW	575	700	630	32	900
MUMBAI	500	900	700	960	1200
NASIK	700	800	760	90	1000
PATNA	700	800	750	20	1300
PIMALGAON	675	725	710	90	925
PUNE	600	700	650	960	800
RAIPUR	700	800	750	45	1300
RANCHI	855	980	937	245	1200
SHIMLA	1200	1300	1250	16	1500
SRINAGAR	1650	1750	1700	50	2000
SURAT	500	700	600	200	1200
TRIVANDRUM	1200	1400	1300	40	1800

(Source: NHB)

#### Disclaimer

The information contained in this document has been compiled by Agriwatch from sources believed to be reliable, such as NHB, Agmarknet, etc. and directly from traders in mandis. However, users of this data are requested to use the information with due caution and crosscheck with other sources. This document is not, and should not be construed as an offer to sell or buy any commodities. This document may not be reproduced, distributed or published without the express consent of SFAC



