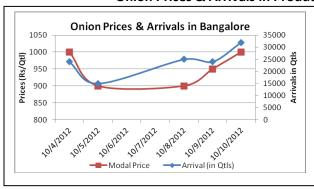
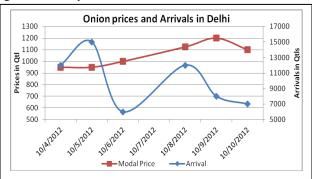
11 October, 2012

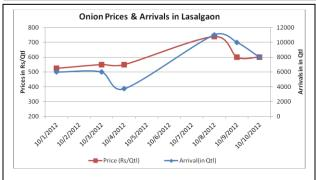
Onion Fundamentals:

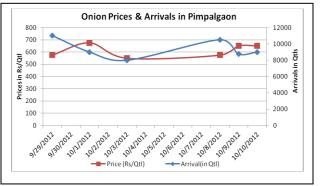
- In Bangalore, onion is coming from local region only. Approximately 80% of onions arriving in market are fresh whereas rests 20% are stored onion. Prices are hovering in the range of Rs 900- Rs1100/ quintal and expected to increase further due to delay in kharif crop arrival.
- In Nasik, since the auction was resumed without any agreement between traders and so a committee has formed to study the functioning of onion markets.
- Meanwhile in retail market, onion prices are hovering in the range of Rs 900- Rs2000/ quintal across the country. Maximum prices were seen in Guwahati at Rs 2000/ quintal followed by Srinagar and Trivandrum at Rs 1800 and Rs 1700/ quintal respectively. Prices are expected to increase further.

Onion Prices & Arrivals in Producing & Consumption Centers









(Source: AGRIWATCH)

Onion Prices & Arrivals in Major Mandis as on 09/10/2012

Mandi	Lasalgaon	Pimpalgaon	Pune	Mumbai	Indore	Bangalore	Belgaum
Price (in Qtl)	500-600	600-700	700-800	500-900	500-1000	900-1100	300-850
Arrivals (in Qtl)	8000	9000	1150	6800	12000	32000	9730

Onion Prices & Arrivals in Major Mandis as on 09/10/2012

Mandi	Lasalgaon	Pimpalgaon	Pune	Mumbai	Indore	Bangalore	Belgaum
Price (in Qtl)	550-600	600-700	700-800	500-900	500-900	900-1000	300-850
Arrivals (in Qtl)	10000	8750	1162	6750	12000	24000	7500

(Source: AGRIWATCH)





Market Intelligence System

Daily Onion Report

11 October, 2012

Onion Prices in major markets – Mandi vs. Retail as on 10th October 2012

Centre Name	Min. Price (Rs/Qtl)	Max. Price (Rs/Qtl)	Modal Price (Rs/Qtl)	Arrival (MT.)	Retail Price (Rs/Qtl)
ABOHAR	640	850	745	128	1200
AGRA	500	700	600	70	1200
AHMEDABAD	500	700	600	258	900
AMRITSAR	775	875	825	160	1200
CHANDIGARH	750	900	825	65	1300
CHENNAI	1000	1200	1100	450	1600
DELHI	825	1300	1065	932	1600
GANGATOK	1500	1700	1600	2	2000
GUWAHATI	1100	1400	1200	130	2000
HYDERABAD	600	800	700	31	1000
JAIPUR	1050	1150	1105	377	1600
JAMMU	1000	1100	1050	150	1500
LUCKNOW	750	850	800	22	1000
MUMBAI	500	900	750	680	1200
PATNA	700	800	750	15	1400
PUNE	700	800	750	1150	1000
RAIPUR	650	800	725	48	1300
RANCHI	880	1010	990	220	1200
SHIMLA	1100	1200	1150	17	1500
SRINAGAR	1050	1250	1150	180	1800
SURAT	500	600	550	250	1200
TRIVANDRUM	1100	1300	1200	35	1700

(Source: NHB)

Disclaime

The information contained in this document has been compiled by Agriwatch from sources believed to be reliable, such as NHB, Agmarknet, etc. and directly from traders in mandis. However, users of this data are requested to use the information with due caution and crosscheck with other sources. This document is not, and should not be construed as an offer to sell or buy any commodities. This document may not be reproduced, distributed or published without the express consent of SFAC



