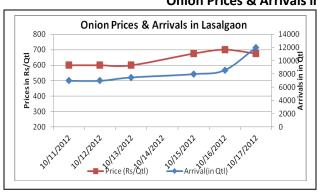
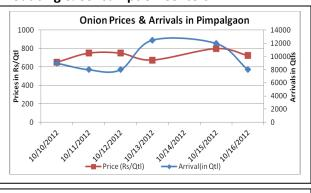
18 October, 2012

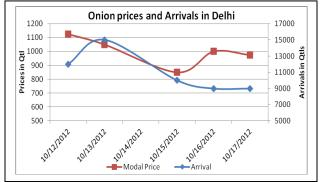
Onion Fundamentals:

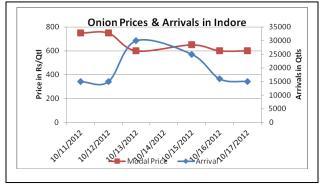
- According to news sources, NHRDF is planning to focus on new areas across in the country to
 enhance onion production and aims to meet 25% of production demand through these new onion
 growing pockets which are Bihar, Orissa and Punjab.
- In Bangalore arrivals are hovering in the range of 26000-32000/quintal from last 4-5 days whereas prices are stable in the range of Rs 850- Rs1000/ quintal. The reason for high arrivals and stable prices is the local region onion available in market.
- In major markets across the country prices have increased and arrivals have declined due to non availability of good quality of onion in market. Maximum prices were seen in Guwahati, Gangatok and Kolkata at Rs 2000, Rs 1800 and Rs 1900/ quintal respectively.
- In Lasalgaon, average arrivals have increased to 9500 quintals from 7000 quintals in last 4-5 days because they are able to fetch high prices and their limitation to store the crop.

Onion Prices & Arrivals in Producing & Consumption Centers









(Source: AGRIWATCH)

Onion Prices & Arrivals in Major Mandis as on 17/10/2012

| Mandi | Lasalgaon | Pimpalgaon | Pune | Mumbai | Indore | Bangalore | Belgaum |
|-------------------|-----------|------------|---------|----------|---------|-----------|---------|
| Price (in Qtl) | 500-850 | 600-850 | 750-800 | 600-1100 | 300-900 | 900-1000 | 400-900 |
| Arrivals (in Qtl) | 12000 | 8000 | 5000 | 7050 | 15000 | 32000 | 11250 |

Onion Prices & Arrivals in Major Mandis as on 16/10/2012

| Mandi | Lasalgaon | Pimpalgaon | Pune | Mumbai | Indore | Bangalore | Belgaum |
|-------------------|-----------|------------|---------|----------|---------|-----------|---------|
| Price (in Qtl) | 300-850 | 775-825 | 750-850 | 600-1100 | 300-900 | 700-900 | 400-900 |
| Arrivals (in Qtl) | 8600 | 12000 | 5500 | 5800 | 16000 | 26000 | 11250 |

(Source: AGRIWATCH)





Onion Prices in major markets – Mandi vs. Retail as on 17th October 2012

| Centre Name | Min. Price (Rs/Qtl) | Max. Price (Rs/Qtl) | Modal Price (Rs/Qtl) | Arrival (MT.) | Retail Price (Rs/Qtl) |
|----------------|------------------------|------------------------|-------------------------|------------------|--------------------------|
| ABOHAR | 540 | 760 | 650 | 112 | 1200 |
| AGRA | 600 | 800 | 700 | 74 | 1400 |
| AHMEDABAD | 600 | 950 | 775 | 201 | 1200 |
| AMRITSAR | 900 | 1000 | 950 | 160 | 1500 |
| BANGALORE | 800 | 1000 | 900 | 1700 | 1400 |
| BHUBANESHWAR | 1050 | 1100 | 1075 | 200 | 1400 |
| CHANDIGARH | 950 | 1050 | 1000 | 85 | 1500 |
| CHENNAI | 1000 | 1200 | 1100 | 500 | 1600 |
| DELHI | 750 | 1400 | 1025 | 797 | 1800 |
| GANGATOK | 1200 | 1400 | 1300 | 2.5 | 1800 |
| GUWAHATI | 1350 | 1450 | 1400 | 100 | 2000 |
| HYDERABAD | 500 | 700 | 600 | 46 | 900 |
| JAIPUR | 1100 | 1200 | 1160 | 266 | 1600 |
| JAMMU | 1000 | 1100 | 1050 | 120 | 1500 |
| KOLKATA | 1000 | 1500 | 1250 | 4896 | 2000 |
| LUCKNOW | 900 | 1000 | 950 | 20 | 1200 |
| MUMBAI | 600 | 1000 | 800 | 528 | 1200 |
| NAGPUR | 600 | 900 | 750 | 240 | 1500 |
| PATNA | 1100 | 1200 | 1150 | 145 | 1700 |
| PUNE | 700 | 900 | 800 | 916 | 1100 |
| RAIPUR | 750 | 875 | 800 | 41 | 1400 |
| RANCHI | 1000 | 1100 | 1065 | 225 | 1400 |
| SRINAGAR | 1250 | 1300 | 1280 | 180 | 1800 |
| SURAT | 600 | 950 | 775 | 201 | 1200 |

(Source: NHB)

Disclaimer

The information contained in this document has been compiled by Agriwatch from sources believed to be reliable, such as NHB, Agmarknet, etc. and directly from traders in mandis. However, users of this data are requested to use the information with due caution and crosscheck with other sources. This document is not, and should not be construed as an offer to sell or buy any commodities. This document may not be reproduced, distributed or published without the express consent of SFAC



