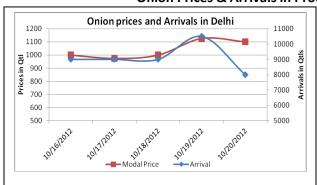
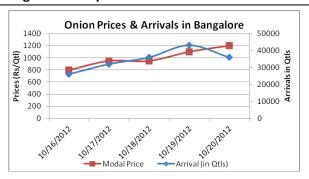
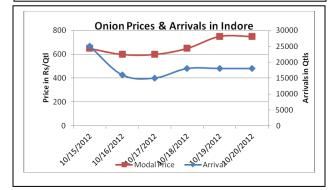
#### **Onion Fundamentals:**

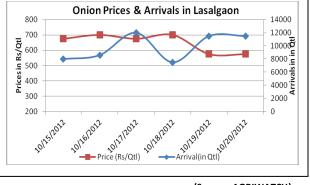
- Prices have increased across markets in major producing regions as the auspicious festival season is going when consumption decreases to some extent which shows further firmness in market
- In Indore local produced onion is available in market. According to traders usually onion last till Diwali but this year it may go till November last because of higher stock as compared to previous years. Prices are expected to increase ahead.
- In Hyderabad, onion is arriving from Kurnool (Local region) and Maharashtra region which are contributing approximately 85% and 15%. According to trade sources, demand of fresh onion comes from Kolkata side and fresh onion is able to fetch high prices.
- Across the country, prices were hovering in the range of Rs 1100 to Rs 2000/ quintal. Maximum
  prices were seen in Dehradun at Rs2000/quintal followed by Gangatok and Ranchi at Rs 1800 and Rs
  1600/ quintal.

## **Onion Prices & Arrivals in Producing & Consumption Centers**









(Source: AGRIWATCH)

# Onion Prices & Arrivals in Major Mandis as on 20/10/2012

Mandi	Lasalgaon	Pimpalgaon	Pune	Mumbai	Indore	Bangalore	Belgaum
Price (in Qtl)	250-900	-	-	800-1200	500-1000	1000-1400	400-900
Arrivals (in Qtl)	11500	-	-	9300	18000	36000	11250

\*Pimpalgaon and Pune market remains close on Saturday

### Onion Prices & Arrivals in Major Mandis as on 19/10/2012

Mandi	Lasalgaon	Pimpalgaon	Pune	Mumbai	Indore	Bangalore	Belgaum
Price (in Qtl)	250-900	850-1200	700-800	800-1200	500-1000	1000-1200	-
Arrivals (in Qtl)	11500	7500	3000	8200	18000	43200	-

(Source: AGRIWATCH)







Onion Prices in major markets – Mandi vs. Retail as on 20<sup>th</sup> October 2012

Centre Name	Min. Price (Rs/Qtl)	Max. Price (Rs/Qtl)	Model Price (Rs/Qtl)	Arrival (MT.)	Retail Price (Rs/Qtl)
AHMEDABAD	500	800	650	240	1400
BARAUT	900	1000	950	3	1400
BHUBANESHWAR	1100	1200	1150	250	1400
CHANDIGARH	750	950	850	60	1500
CHENNAI	1100	1300	1200	400	1600
DEHRADUN	1170	12162	1228	27	2000
GANGATOK	1200	1300	1250	2	1800
GUWAHATI	1400	1450	1425	100	2000
JAIPUR	1000	1100	1055	258	1500
JAMMU	1000	1100	1050	108	1500
PUNE	700	900	800	890	1100
RANCHI	1050	1200	1185	220	1600
SHIMLA	1100	1300	1200	14	1500
SRINAGAR	1000	1200	1100	180	1800
SURAT	1200	1400	1300	210	2000

(Source: NHB)

#### Disclaimer

The information contained in this document has been compiled by Agriwatch from sources believed to be reliable, such as NHB, Agmarknet, etc. and directly from traders in mandis. However, users of this data are requested to use the information with due caution and crosscheck with other sources. This document is not, and should not be construed as an offer to sell or buy any commodities. This document may not be reproduced, distributed or published without the express consent of SFAC



