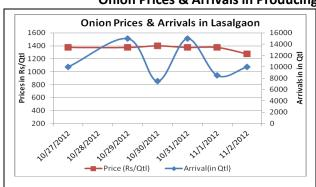
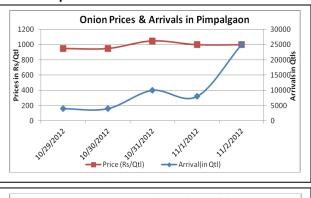
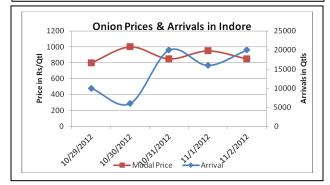
Onion Fundamentals:

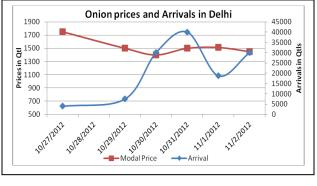
- In Delhi, onion prices are hovering between Rs 1400 to Rs 1625/ quintal. Onion from Jamnagar origin which is contributing 25-30% of total arrival is fetching highest prices of Rs 1700/ quintal
- According to trade sources in Lasalgaon, export demand is mainly coming from Bangladesh and Pakistan. On an average per day 400-500 ton of onion is supplied to these countries.
- In Lasalgaon and Pimpalgaon market of Maharashtra region prices have almost doubled in last one week because of low arrival and high demand. Average prices are hovering in the range of Rs 1375/ quintal and Rs 100/ quintal in Lasalgaon and Pimpalgaon market respectively.
- Export of onion in October month was approximately 177239 MT as compared to previous month which was108387 MT. This increase in arrival was due to lower prices of onion which were ranging between Rs500/ quintal to Rs700/ quintal till last week.

Onion Prices & Arrivals in Producing & Consumption Centers









(Source: AGRIWATCH)

Onion Prices & Arrivals in Major Mandis as on 2/11/2012

Mandi	Lasalgaon	Pimpalgaon	Pune	Mumbai	Indore	Bangalore	Belgaum
Price (in Qtl)	1250-1300	800-1200	1200-1400	1000-1600	500-1200	1600-1800	-
Arrivals (in Qtl)	10000	25000	8750	9340	20000	14000	-

*Belgaum market was closed due to weekly holiday

Onion Prices & Arrivals in Major Mandis as on 1/11/2012

Mandi	Lasalgaon	Pimpalgaon	Pune	Mumbai	Indore	Bangalore	Belgaum
Price (in Qtl)	1350-1400	800-1200	1300-1500	1100-1400	500-1400	Closed	700-1500
Arrivals (in Qtl)	8500	8000	8160	7640	16000	Closed	20000

(Source: AGRIWATCH)







Onion Prices in major markets – Mandi vs. Retail as on 2nd November 2012

Centre Name	Min. Price (Rs/Qtl)	Max. Price (Rs/Qtl)	Modal Price (Rs/Qtl)	Arrival (MT.)	Retail Price (Rs/Qtl)
ABOHAR	740	970	850	98	1500
AMRITSAR	1400	1700	1500	150	2000
BANGALORE	1300	1500	1400	3500	2000
BARAUT	1200	1300	1250	2	1700
BHUBANESHWAR	1550	1650	1600	250	1850
CHANDIGARH	800	1000	900	70	1400
CHENNAI	1800	2000	1900	420	2400
DEHRADUN	1200	1300	1250	20	2000
DELHI	950	1750	1350	1551	2000
GANGATOK	1500	1700	1600	3	2200
GUWAHATI	1500	1580	1540	100	2000
JAIPUR	1200	1300	1260	257	1800
JAMMU	1400	1800	1700	63	2200
KOLKATA	1450	1875	1663	1744	2300
LUCKNOW	1000	1200	1100	16	1600
MUMBAI	1000	1600	1400	934	2000
PATNA	1100	1150	1125	20	1900
PUNE	1200	1400	1300	875	1600
RAIPUR	1000	1300	1250	33	1800
RANCHI	1200	1400	1365	200	1600
SHIMLA	1100	1200	1150	17	1500
SRINAGAR	1200	1400	1300	150	2000
SURAT	1200	1300	1250	220	2000

(Source: NHB)

Disclaimer

The information contained in this document has been compiled by Agriwatch from sources believed to be reliable, such as NHB, Agmarknet, etc. and directly from traders in mandis. However, users of this data are requested to use the information with due caution and crosscheck with other sources. This document is not, and should not be construed as an offer to sell or buy any commodities. This document may not be reproduced, distributed or published without the express consent of SFAC



