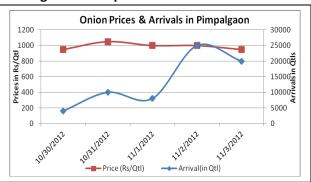
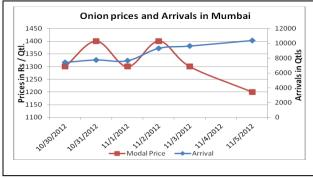
Onion Fundamentals:

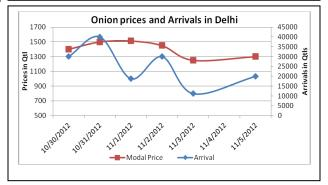
- In Hyderabad, onion is arriving in market from local region, Karnataka and Maharashtra region which are contributing approximately 20%, 25% and 55% to the total arrival.
- According to trade sources, harvesting of sets planted crop in few pockets of Khairthal, Alwar area of Rajasthan, Kaithal and Ferozpur Jhirka area of Haryana has started. Harvesting in other northern states expected to be started from December onwards.
- The arrivals of fresh kharif crop are expected to be started from mid-November onwards. Late kharif crop is taken mainly in Maharashtra and Gujarat states and onion demand of the country during mid-January to mid-March is met by this produce, which is expected to be less compared to last year.
- Meanwhile in retail market, prices are hovering in the range of Rs 900 to Rs 2400/ quintal. Maximum prices were seen in Chennai at Rs2400/ quintal followed by Bangalore and Ranchi at Rs 2200 and Rs 2000/ quintal respectively.

Onion Prices & Arrivals in Producing & Consumption Centers









(Source: AGRIWATCH)

Onion Prices & Arrivals in Major Mandis as on 5/11/2012

Mandi	Lasalgaon	Pimpalgaon	Pune	Mumbai	Indore	Bangalore	Belgaum
Price (in Qtl)	1350-1400	750-1150	1000-1400	800-1400	500-1100	1600-1800	500-1500
Arrivals (in Qtl)	40000	20000	8160	10400	25000	30000	12000

Onion Prices & Arrivals in Major Mandis as on 3/11/2012

Mandi	Lasalgaon	Pimpalgaon	Pune	Mumbai	Indore	Bangalore	Belgaum
Price (in Qtl)	1250-1300	-	-	1000-1600	500-1200	1700-2000	500-1500
Arrivals (in Qtl)	30000	-	-	9650	20000	37500	12000

*Pune and Pimpalgaon market remains close on Saturday (Source: AGRIWATCH)





Onion Prices in major markets – Mandi vs. Retail as on 5th November 2012

Centre Name	Min. Price (Rs/Qtl)	Max. Price (Rs/Qtl)	Modal Price (Rs/Qtl)	Arrival (MT.)	Retail Price (Rs/Qtl)
ABOHAR	670	840	750	92	1500
AGRA	800	950	875	110	1500
AMRITSAR	1050	1300	1200	170	1800
BANGALORE	1500	1700	1600	4000	2200
BARAUT	1400	1500	1450	2	1900
BHOPAL	750	850	800	35	900
CHANDIGARH	750	1000	875	80	1500
CHENNAI	1900	2100	2000	450	2400
GUWAHATI	1550	1650	1600	90	2000
JAMMU	1200	1500	1300	120	1800
LUCKNOW	1050	1200	1125	18	1600
MUMBAI	800	1400	1200	1040	2000
PATNA	1100	1150	1125	15	1900
PUNE	1000	1400	1200	816	1600
RAIPUR	1000	1350	1250	32	1800
RANCHI	1300	1650	1500	180	2000
SHIMLA	1100	1200	1150	16	1500
SRINAGAR	1200	1350	1300	110	1800
TRIVANDRUM	1500	1800	1650	35	2200

(Source: NHB)

Disclaimer

The information contained in this document has been compiled by Agriwatch from sources believed to be reliable, such as NHB, Agmarknet, etc. and directly from traders in mandis. However, users of this data are requested to use the information with due caution and crosscheck with other sources. This document is not, and should not be construed as an offer to sell or buy any commodities. This document may not be reproduced, distributed or published without the express consent of SFAC



