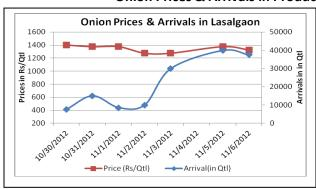
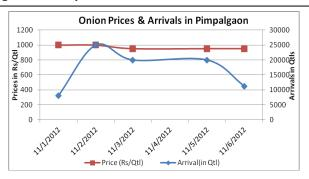
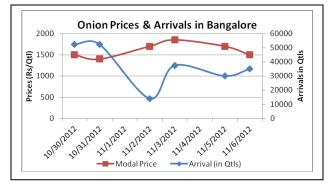
Onion Fundamentals:

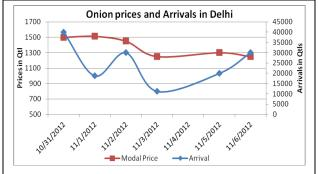
- In Karnataka onion is expected to last by end of this month whereas kharif onion arrival is late, so prices are likely to cross the range of Rs 1800/ quintal.
- In Kanpur, approximately 15% of onion is arriving from Rajasthan which is able to fetch a price of Rs 1000- Rs 1200/ quintal.
- In Belgaum (Karnataka) local produced is expected to last for next couple of weeks. Prices are hovering in the range of Rs 1000 to Rs1100/ quintal and expected to increase further.
- In Indore, locally produced fresh and stored onion is arriving in market which is contributing approximately 30% and 70% to the total arrival. Prices are expected to increase ahead as kharif crop is delayed in other parts of country.

Onion Prices & Arrivals in Producing & Consumption Centers









(Source: AGRIWATCH)

Onion Prices & Arrivals in Major Mandis as on 6/11/2012

Mandi	Lasalgaon	Pimpalgaon	Pune	Mumbai	Indore	Bangalore	Belgaum
Price (in Qtl)	1300-1350	800-1100	1000-1200	1000-1500	500-1500	1400-1600	500-1500
Arrivals (in Qtl)	37500	11250	9000	8350	30000	35000	12000

Onion Prices & Arrivals in Major Mandis as on 5/11/2012

Mandi	Lasalgaon	Pimpalgaon	Pune	Mumbai	Indore	Bangalore	Belgaum
Price (in Qtl)	1350-1400	750-1150	1000-1400	800-1400	500-1100	1600-1800	500-1500
Arrivals (in Qtl)	40000	20000	8160	10400	25000	30000	12000

(Source: AGRIWATCH)





Onion Prices in major markets – Mandi vs. Retail as on 6th November 2012

Centre Name	Min. Price (Rs/Qtl)	Max. Price (Rs/Qtl)	Modal Price (Rs/Qtl)	Arrival (MT.)	Retail Price (Rs/Qtl)
ABOHAR	780	1030	900	85	1800
AGRA	800	930	865	122	1500
AHMEDABAD	650	1000	800	173	1600
AMRITSAR	900	1200	1100	160	1800
BANGALORE	1500	1700	1600	3800	2200
BHOPAL	700	800	750	32	900
BHUBANESHWAR	1600	1700	1650	180	1900
CHANDIGARH	800	1050	925	70	1800
CHENNAI	1800	2200	2000	560	2400
DELHI	625	1650	1140	1424	2000
GUWAHATI	1600	1700	1650	80	2200
JAIPUR	1300	1400	1360	266	2000
JAMMU	1400	1700	1500	110	2000
KOLKATA	1450	2125	1788	1840	2500
LUCKNOW	1100	1300	1200	22	1600
MUMBAI	1000	1500	1300	835	2000
NAGPUR	1125	1625	1375	200	1800
PATNA	1100	1550	1325	45	2100
PUNE	1100	1500	1300	825	1600
RAIPUR	1000	1300	1200	35	1800
RANCHI	1500	1700	1580	190	2000
SHIMLA	1500	1700	1600	10	2000
SRINAGAR	1250	1350	1300	170	2000
SURAT	1100	1200	1150	240	1800
TRIVANDRUM	1700	2000	1850	30	2400

(Source: NHB)

Disclaimer

The information contained in this document has been compiled by Agriwatch from sources believed to be reliable, such as NHB, Agmarknet, etc. and directly from traders in mandis. However, users of this data are requested to use the information with due caution and crosscheck with other sources. This document is not, and should not be construed as an offer to sell or buy any commodities. This document may not be reproduced, distributed or published without the express consent of SFAC



