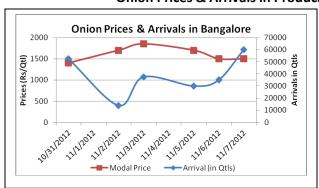
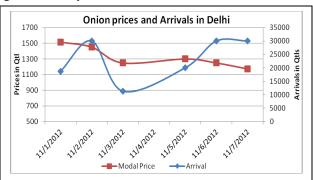
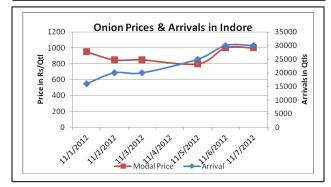
Onion Fundamentals:

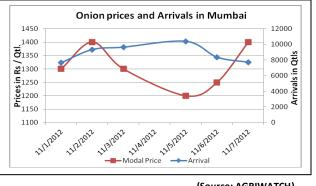
- In Delhi, onion prices are hovering in the range of Rs 850 to Rs 1500/ quintal in last few days. According to trade sources fresh onion from Kolhapur (Maharashtra) is able to fetch a price of Rs 1500/ quintal which are contributing approximately 5% to the total arrival.
- In Kanpur, onion is coming from M.P., Nasik and Rajasthan which are contributing approximately 60%, 25% and 15% to the total arrivals. According to trade sources, fresh onion is arriving from Alwar and M.P with a contribution of 20% to the total arrival.
- In Indore onion is arriving in market from local region Khandwa and from 'Dhule' district of Maharashtra region.
- In Ludhiana, onion is arriving in market from Rajasthan, Nasik and Indore. Prices are hovering in the range of Rs 950 to Rs 1050/ quintal from last 4-5 days.

Onion Prices & Arrivals in Producing & Consumption Centers









(Source: AGRIWATCH)

Onion Prices & Arrivals in Major Mandis as on 7/11/2012

Mandi	Lasalgaon	Pimpalgaon	Pune	Mumbai	Indore	Bangalore	Belgaum
Price (in Qtl)	1350-1400	800-1100	1000-1400	1000-1600	500-1500	1400-1600	500-1000
Arrivals (in Qtl)	40000	17500	8150	7700	30000	60000	7500

Onion Prices & Arrivals in Major Mandis as on 6/11/2012

Mandi	Lasalgaon	Pimpalgaon	Pune	Mumbai	Indore	Bangalore	Belgaum
Price (in Qtl)	1300-1350	800-1100	1000-1200	1000-1500	500-1500	1400-1600	500-1500
Arrivals (in Qtl)	37500	11250	9000	8350	30000	35000	12000

(Source: AGRIWATCH)





Onion Prices in major markets – Mandi vs. Retail as on 7th November 2012

Centre Name	Min. Price (Rs/QtI)	Max. Price (Rs/Qtl)	Modal Price (Rs/Qtl)	Arrival (MT.)	Retail Price (Rs/Qtl)
AGRA	820	910	865	130	1500
BARAUT	1200	1300	1250	2	1700
BHUBANESHWAR	1500	1700	1600	200	1900
CHANDIGARH	900	1100	1000	70	1800
CHENNAI	1900	2100	2000	460	2400
DELHI	625	1650	1140	1241	2000
GANGATOK	1200	1600	1500	2	1700
GUWAHATI	1650	1750	1700	80	2200
JAIPUR	1200	1300	1255	220	1800
JAMMU	1400	1500	1450	90	2000
KOLKATA	1500	2125	1813	448	2600
LUCKNOW	1000	1200	1100	24	1600
MUMBAI	1000	1600	1400	770	2000
NAGPUR	1125	1625	1375	220	1800
PATNA	1100	1550	1325	30	2100
PUNE	1000	1400	1200	815	1700
RAIPUR	1000	1300	1240	37	1800
RANCHI	1500	1680	1550	200	2000
SRINAGAR	1300	1400	1350	130	2000
TRIVANDRUM	1800	2000	1900	35	2500

(Source: NHB)

Disclaimer

The information contained in this document has been compiled by Agriwatch from sources believed to be reliable, such as NHB, Agmarknet, etc. and directly from traders in mandis. However, users of this data are requested to use the information with due caution and crosscheck with other sources. This document is not, and should not be construed as an offer to sell or buy any commodities. This document may not be reproduced, distributed or published without the express consent of SFAC



