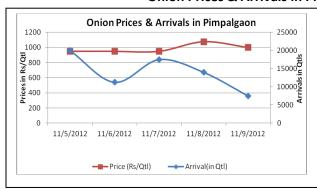
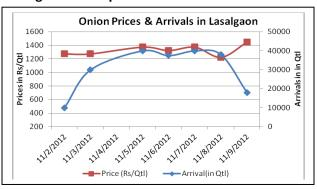
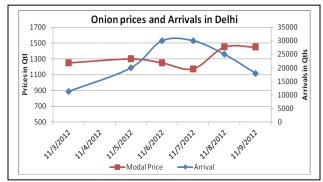
Onion Fundamentals:

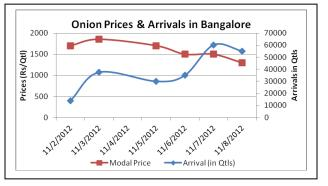
- In Hyderabad, onion is arriving in market from Bangalore and Maharashtra which are contributing 70% and 30% to the total arrival. According to trade sources, fresh onion from Bagalkot (Karnataka) is able to fetch Rs 1150/ quintal.
- In Kanpur, approximately 15% of onion is arriving from Rajasthan which is able to fetch a price of Rs 1000- Rs 1200/ quintal.
- In Belgaum (Karnataka) local produced is expected to last for next couple of weeks. Prices are hovering in the range of Rs 1000 to Rs1100/ quintal and expected to increase further.
- Meanwhile in retail market, prices are hovering in the range of Rs 1400 to Rs 2400 / quintal. Maximum prices were seen in Chennai at Rs 2400 / quintal.

Onion Prices & Arrivals in Producing & Consumption Centers









(Source: AGRIWATCH)

Onion Prices & Arrivals in Major Mandis as on 9/11/2012

Mandi	Lasalgaon	Pimpalgaon	Pune	Mumbai	Indore	Bangalore	Belgaum
Price (in Qtl)	1250-1300	900-1100	1100-1250	900-1300	300-1100	1200-1400	-
Arrivals (in Qtl)	26000	7500	8000	10550	48000	55000	-

Onion Prices & Arrivals in Major Mandis as on 8/11/2012

Mandi	Lasalgaon	Pimpalgaon	Pune	Mumbai	Indore	Bangalore	Belgaum
Price (in Qtl)	1200-1250	1000-1150	1000-1300	900-1400	500-1100	1200-1400	500-1000
Arrivals (in Qtl)	38000	14000	8650	6000	32500	72000	7500

(Source: AGRIWATCH)





Onion Prices in major markets – Mandi vs. Retail as on 9th November 2012:

	Centre		Min Price	Max Price	Modal Price	Arrival	Retail Price
S.No.	Name	Variety	(Rs/QtI)	(Rs/QtI)	(Rs/Qtl)	(MT.)	(Rs/QtI)
1	AGRA	ONION	800	960	880	125	1500
2	BANGALORE	ONION	1300	1500	1400	3200	2000
3	BARAUT	ONION	1000	1100	1050	2	1500
4	BHOPAL	ONION	700	800	750	32	900
5	BHUBANESHWAR	ONION	1550	1650	1600	300	1850
6	CHANDIGARH	ONION	1000	1150	1075	80	1500
7	CHENNAI	ONION	1900	2100	2000	500	2400
8	DEHRADUN	ONION	1225	1450	1400	25	2000
9	DELHI	ONION	625	1625	1125	971	2000
10	GANGATOK	ONION	1200	1500	1400	4	1600
11	GUWAHATI	ONION	1600	1700	1650	100	2200
12	HYDERABAD	ONION	900	1100	1000	160	1400
13	JAIPUR	ONION	1200	1300	1255	264	1700
14	JAMMU	ONION	1400	1600	1500	108	2000
15	KOLKATA	ONION	1125	1563	1345	240	2000
16	LUCKNOW	ONION	1000	1200	1100	20	1500
17	PUNE	ONION	1000	1400	1200	840	1600
18	RAIPUR	ONION	950	1300	1200	38	1800
19	RANCHI	ONION	1660	1700	1675	220	2000
20	SHIMLA	ONION	1600	1700	1650	14	2000
21	SRINAGAR	ONION	1150	1400	1250	180	2000

(Source: NHB)

Disclaimer

The information contained in this document has been compiled by Agriwatch from sources believed to be reliable, such as NHB, Agmarknet, etc. and directly from traders in mandis. However, users of this data are requested to use the information with due caution and crosscheck with other sources. This document is not, and should not be construed as an offer to sell or buy any commodities. This document may not be reproduced, distributed or published without the express consent of SFAC



