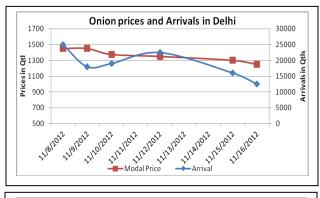
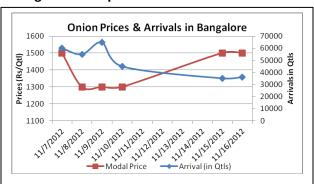
17 November, 2012

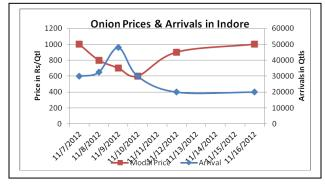
Onion Fundamentals:

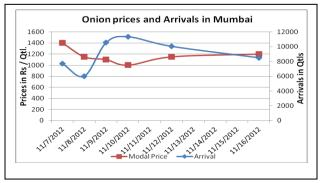
- In Delhi, approximately 60 % of fresh onion is arriving in market whereas rest 40% is stored onion. According to trade sources, onion is arriving in market from Rajasthan, Gujarat and Nasik.
- According to trade sources, harvesting of kharif onion in Ferozpur Jhirka area of Haryana and some parts of Odisha has also started and coming in the markets.
- According to NAFED, till now around 95% stored stock of onion is over and remaining stored stock is mainly available in Maharashtra & Gujarat, which may continue till end of November 2012.
- According to trade sources, Harvesting of kharif onion in some pockets of Nasik & Dhule district of Maharashtra and also in Gujarat and M.P. started from 1st week of November and expected to be in full swing during December 2012.

Onion Prices & Arrivals in Producing & Consumption Centers









(Source: AGRIWATCH)

Onion Prices & Arrivals in Major Mandis as on 16/11/2012

Mandi	Lasalgaon	Pimpalgaon	Pune	Mumbai	Indore	Bangalore	Belgaum
Price (in Qtl)	-	-	-	800-1400	500-1500	1400-1600	-
Arrivals (in Qtl)	-	-	-	3400	20000	36000	-

Onion Prices & Arrivals in Major Mandis as on 15/11/2012

Mandi	Lasalgaon	Pimpalgaon	Pune	Mumbai	Indore	Bangalore	Belgaum
Price (in Qtl)	-	-	-	-	-	-	500-1300
Arrivals (in Qtl)	-	-	-	-	-	-	6000

(Source: AGRIWATCH)





Market Intelligence System

Daily Onion Report

17 November, 2012

Onion Prices in major markets – Mandi vs. Retail as on 16th November 2012:

Centre	Min. Price	Max. Price	Model Price	Arrival	Retail Price
Name	(Rs/QtI)	(Rs/Qtl)	(Rs/Qtl)	(MT.)	(Rs/QtI)
AGRA	950	1050	1000	110	1400
AMRITSAR	800	1000	900	140	1500
BANGALORE	1600	1800	1700	1500	2200
CHANDIGARH	900	1100	1000	65	1500
CHENNAI	1800	2000	1900	410	2400
DEHRADUN	1275	1390	1374	27	2000
DELHI	650	1625	1140	950	2000
GANGATOK	1500	1700	1600	2	2200
GUWAHATI	1600	1800	1700	80	2200
JAIPUR	1200	1300	1260	140	1600
JAMMU	1400	1500	1450	72	2000
KOLKATA	1250	1815	1532	152	2300
LUCKNOW	1100	1200	1150	45	1600
MUMBAI	800	1400	1200	340	2000
PATNA	1100	1200	1150	20	1900
RANCHI	1118	1600	1400	215	2000
SHIMLA	1700	1800	1750	14	2000
SRINAGAR	1500	1600	1550	90	2000
SURAT	1100	1200	1150	240	1800

(Source: NHB)

Disclaimer

The information contained in this document has been compiled by Agriwatch from sources believed to be reliable, such as NHB, Agmarknet, etc. and directly from traders in mandis. However, users of this data are requested to use the information with due caution and crosscheck with other sources. This document is not, and should not be construed as an offer to sell or buy any commodities. This document may not be reproduced, distributed or published without the express consent of SFAC



