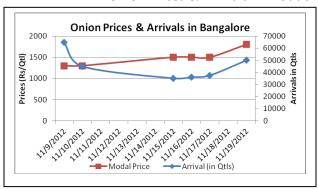
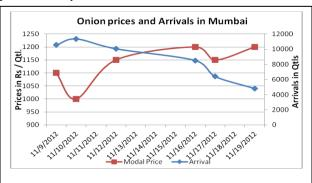
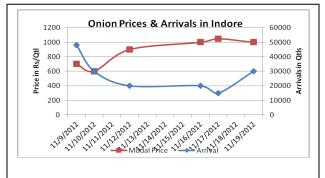
Onion Fundamentals:

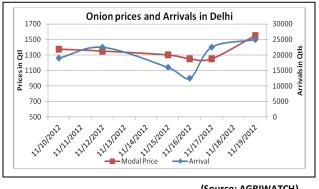
- In Delhi, fresh onion is coming from Alwar (Rajasthan) and Bangalore. Fresh onions are contributing 75% to the total arrival and able to fetch price of Rs 1000-1500/ quintal.
- In Indore, onion is coming from local region only. Both fresh and stored onions are available in markets which are contributing approximately 75% and 25% respectively to the total arrival.
- The harvesting of kharif onion in States like Punjab, U.P., Bihar and West Bengal are expected to be started in December 2012.
- Onion from Pakistan has made global market tough as they are available at a competitive prices compared to Indian onion. In this respect Pakistan cargos are easily finding their way to counties such as Malaysia that had been buying from India so far.

Onion Prices & Arrivals in Producing & Consumption Centers









(Source: AGRIWATCH)

Onion Prices & Arrivals in Major Mandis as on 19/11/2012

Mandi	Lasalgaon	Pimpalgaon	Pune	Mumbai	Indore	Bangalore	Belgaum
Price (in Qtl)	-	-	1000-1500	1000-1400	500-1500	1600-2000	500-1500
Arrivals (in Qtl)	-	-	6830	4800	30000	50000	6500

Onion Prices & Arrivals in Major Mandis as on 17/11/2012

Mandi	Lasalgaon	Pimpalgaon	Pune	Mumbai	Indore	Bangalore	Belgaum
Price (in Qtl)	-	-	-	900-1400	500-1600	1400-1600	500-1500
Arrivals (in Qtl)	-	-	-	6400	15000	37500	6500

(Source: AGRIWATCH)





Onion Prices in major markets – Mandi vs. Retail as on 19th November 2012:

Centre Name	Min. Price (Rs/QtI)	Max. Price (Rs/Qtl)	Modal Price (Rs/Qtl)	Arrival (MT.)	Retail Price (Rs/Qtl)
AGRA	700	900	800	110	1400
AMRITSAR	800	1000	900	17	1500
BANGALORE	1600	1800	1700	1600	2200
CHANDIGARH	875	1125	1000	55	1600
CHENNAI	1800	2000	1900	420	2400
DELHI	650	1625	1140	452	2000
GANGATOK	1300	1500	1400	5	2500
GUWAHATI	1800	2000	1900	70	2400
HYDERABAD	600	800	700	90	1000
JAMMU	1600	1800	1700	54	2200
LASALGAON	1100	1300	1210	50	1500
MUMBAI	1000	1400	1200	480	2000
NASIK	1300	1400	1360	40	1600
PATNA	1100	1200	1150	30	1900
PIMALGAON	1150	1350	1260	45	1550
PUNE	1000	1500	1300	683	1800
RAIPUR	950	1325	1250	39	1800
SHIMLA	1500	1900	1700	13	2000
SRINAGAR	1500	1600	1550	100	2000
TRIVANDRUM	1500	1700	1600	3500	2200

(Source: NHB)

Disclaimer

The information contained in this document has been compiled by Agriwatch from sources believed to be reliable, such as NHB, Agmarknet, etc. and directly from traders in mandis. However, users of this data are requested to use the information with due caution and crosscheck with other sources. This document is not, and should not be construed as an offer to sell or buy any commodities. This document may not be reproduced, distributed or published without the express consent of SFAC



