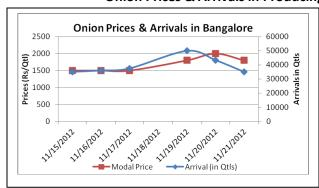
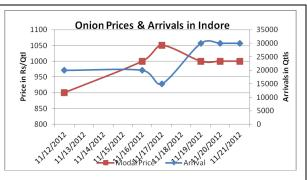
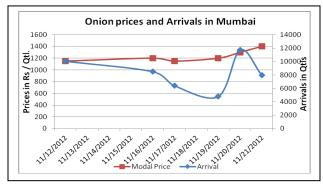
Onion Fundamentals:

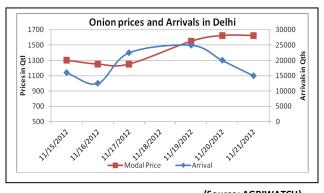
- In Lasalgaon, supply of kharif onion has increased and expected to pick up pace further in a couple of weeks.
- In Lasalgaon, kharif onion acreage has decreased upto 40-50% due to delay in monsoon this year. It has also effected the arrival of crop in the market with an average wholesale price of Rs 1100-Rs1150/ quintal.
- Average arrivals have fallen to 17500 quintals from 23700 quintals in last 3-4 days because of lower arrival from producing regions. Prices have increased to 1625 from 1400/ quintal.
- In Delhi, onion is arriving in market from Maharashtra, Gujarat and Rajasthan. The contribution of fresh and stored onion is 80% and 20% respectively to the total arrival.

Onion Prices & Arrivals in Producing & Consumption Centers









(Source: AGRIWATCH)

Onion Prices & Arrivals in Major Mandis as on 21/11/2012

Mandi	Lasalgaon	Pimpalgaon	Pune	Mumbai	Indore	Bangalore	Belgaum
Price (in Qtl)	1100-1150	800-1200	1100-1400	1200-1600	500-1500	1600-2000	500-1700
Arrivals (in Qtl)	12000	10000	5000	7950	30000	35000	11000

Onion Prices & Arrivals in Major Mandis as on 20/11/2012

Mandi	Lasalgaon	Pimpalgaon	Pune	Mumbai	Indore	Bangalore	Belgaum
Price (in Qtl)	-	-	1000-1500	1000-1600	500-1500	1800-2200	500-1500
Arrivals (in Qtl)	-	-	6830	11750	30000	43400	6500

(Source: AGRIWATCH)





Onion Prices in major markets – Mandi vs. Retail as on 21st November 2012:

·	ilon Frices in major markets – iviandi vs. Retail as on 21 November 2012.						
Centre Name	Min. Price	Max. Price	Avg. Price	Arrivals	Retail Price		
	(Rs/QtI)	(Rs/QtI)	(Rs/QtI)	(MT)	(Rs/QtI)		
AGRA	900	1110	1005	80	1600		
AMRITSAR	750	950	850	170	1500		
BANGALORE	1600	1800	1700	12000	2200		
BARAUT	1100	1200	1150	3	1600		
BHUBANESHWAR	1500	1600	1550	350	1900		
CHANDIGARH	1100	1300	1200	70	1800		
CHENNAI	1800	2000	1900	430	2400		
DELHI	650	1625	1140	1694	2000		
GANGATOK	1500	1700	1600	2	2200		
GUWAHATI	1800	1900	1850	80	2400		
JAMMU	1600	1800	1700	63	2200		
KOLKATA	1625	2000	1813	368	2500		
LUCKNOW	1100	1250	1175	18	1500		
MUMBAI	1000	1600	1400	795	2000		
PATNA	1200	1600	1400	15	2200		
PUNE	1000	1400	1200	650	1600		
RAIPUR	1000	1360	1300	33	2000		
RANCHI	1300	1685	1560	205	2000		
SHIMLA	1400	1700	1500	14	2000		
SRINAGAR	1400	1650	1550	130	2200		
SURAT	1000	1200	1100	270	2000		
TRIVANDRUM	1800	2200	2000	10	2700		

(Source: NHB)

Disclaimer

The information contained in this document has been compiled by Agriwatch from sources believed to be reliable, such as NHB, Agmarknet, etc. and directly from traders in mandis. However, users of this data are requested to use the information with due caution and crosscheck with other sources. This document is not, and should not be construed as an offer to sell or buy any commodities. This document may not be reproduced, distributed or published without the express consent of SFAC



