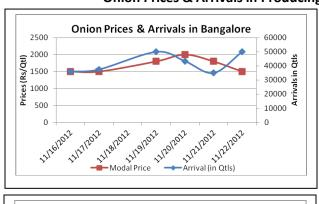
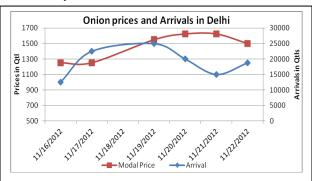
23 November, 2012

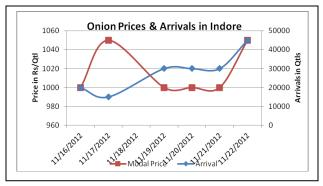
Onion Fundamentals:

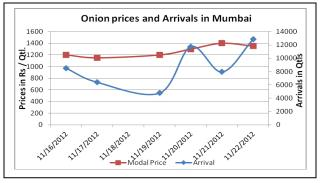
- In Maharashtra, arrivals are expected to be low till mid of December and prices which are hovering in the range of Rs 1100 to Rs 1200/Qtl, are expected to increase further by Rs 100 to Rs 150 / quintal.
- Export demand from Maharashtra region has increased especially from Bangladesh. According to trade sources, approximately 4 wagons (160 Ton each) twice a week are supplied to Bangladesh.
- In Bangalore, arrivals have increased to 50000 quintals from 39200 quintals in last 3 days. Prices have fallen down to Rs 1500/ quintal from Rs 1800/ quintal.
- Meanwhile in market, kharif onion has started arriving from different producing regions like Maharashtra, Gujarat and Rajasthan. Prices are hovering between Rs 1100 to Rs 2750/ quintal across the country.

Onion Prices & Arrivals in Producing & Consumption Centers









(Source: AGRIWATCH)

Onion Prices & Arrivals in Major Mandis as on 22/11/2012

Mandi	Lasalgaon	Pimpalgaon	Pune	Mumbai	Indore	Bangalore	Belgaum
Price (in Qtl)	1150-1200	900-1100	1100-1500	1100-1600	600-1500	1200-1800	500-1700
Arrivals (in Qtl)	12000	11000	6750	12850	45000	50000	11000

Onion Prices & Arrivals in Major Mandis as on 21/11/2012

Mandi	Lasalgaon	Pimpalgaon	Pune	Mumbai	Indore	Bangalore	Belgaum
Price (in Qtl)	1100-1150	800-1200	1100-1400	1200-1600	500-1500	1600-2000	500-1700
Arrivals (in Qtl)	12000	10000	5000	7950	30000	35000	11000

(Source: AGRIWATCH)





23 November, 2012

Onion Prices in major markets – Mandi vs. Retail as on 22nd November 2012:

Centre Name	Min. Price (Rs/Qtl)	Max. Price (Rs/Qtl)	Modal Price (Rs/Qtl)	Arrival (MT.)	Retail Price (Rs/Qtl)
AGRA	950	1050	1000	95	1600
AHMEDABAD	650	1200	925	240	1700
AMRITSAR	800	1000	900	160	1500
BARAUT	1000	1100	1050	2	1500
BHOPAL	800	900	850	32	1100
BHUBANESHWAR	1550	1650	1600	300	1800
CHANDIGARH	1200	1300	1250	65	2000
CHENNAI	1800	2000	1900	450	2400
DELHI	650	1625	1137	1212	2000
GANGATOK	1500	1700	1600	3	2200
GUWAHATI	1700	1900	1800	90	2400
JAMMU	1500	1800	1600	72	2200
KOLKATA	1750	2125	1938	240	2600
LUCKNOW	1125	1275	1200	20	1600
MUMBAI	1200	1600	1400	1285	2000
PATNA	1200	1600	1400	15	2200
PUNE	1100	1500	1300	675	1800
RAIPUR	1200	1500	1400	30	2000
SHIMLA	1500	1700	1600	13	2000
SRINAGAR	1400	1800	1600	100	2000
SURAT	1100	1200	1150	240	2000
TRIVANDRUM	1850	2200	2000	30	2750

(Source: NHB)

Disclaimer

The information contained in this document has been compiled by Agriwatch from sources believed to be reliable, such as NHB, Agmarknet, etc. and directly from traders in mandis. However, users of this data are requested to use the information with due caution and crosscheck with other sources. This document is not, and should not be construed as an offer to sell or buy any commodities. This document may not be reproduced, distributed or published without the express consent of SFAC



