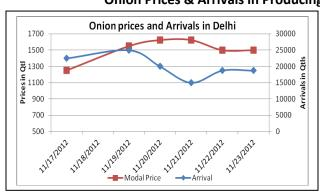
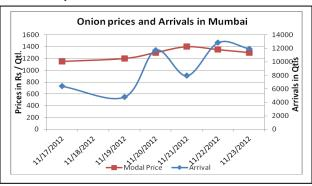
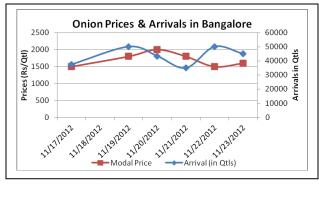
Onion Fundamentals:

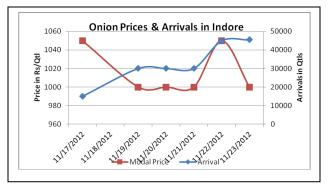
- In Belgaum (Karnataka), 95% of onion is from local region only whereas rest 5% of onion arrives in market from Maharashtra region.
- In Belgaum it is expected that pace of arrival of fresh onion in market may decrease after 2-3 weeks which may result into increase in prices.
- In Delhi, onion prices are hovering in the range of Rs 1400 to Rs 1800/ quintal. According to trade sources, approximately 70% of fresh onion is arriving in market and rest 30% is stored onion.
- In Lasalgaon, supply of kharif onion has increased and expected to pick up pace further in a couple of weeks.

Onion Prices & Arrivals in Producing & Consumption Centers









(Source: AGRIWATCH)

Onion Prices & Arrivals in Major Mandis as on 23/11/2012

Mandi	Lasalgaon	Pimpalgaon	Pune	Mumbai	Indore	Bangalore	Belgaum
Price (in Qtl)	1100-1180	900-1100	1000-1400	1000-1600	500-1500	1400-1800	-
Arrivals (in Qtl)	10000	11000	6670	11950	45500	45000	-

Onion Prices & Arrivals in Major Mandis as on 22/11/2012

Mandi	Lasalgaon	Pimpalgaon	Pune	Mumbai	Indore	Bangalore	Belgaum
Price (in Qtl)	1150-1200	900-1100	1100-1500	1100-1600	600-1500	1200-1800	500-1700
Arrivals (in Qtl)	12000	11000	6750	12850	45000	50000	11000

(Source: AGRIWATCH)





Onion Prices in major markets – Mandi vs. Retail as on 23rd November 2012

Centre Name	Min. Price (Rs/Qtl)	Max. Price (Rs/Qtl)	Modal Price (Rs/Qtl)	Arrival (MT.)	Retail Price (Rs/Qtl)
AHMEDABAD	500	1100	800	211	1700
AMRITSAR	900	1100	1000	140	1500
BANGALORE	1400	1600	1500	2500	2000
BARAUT	1100	1200	1150	2	1500
BHUBANESHWAR	1400	1500	1450	350	1750
CHANDIGARH	1150	1250	1200	70	1800
CHENNAI	1800	2000	1900	450	2400
DEHRADUN	1657	1780	1715	25	2500
DELHI	625	1625	1125	1502	2000
GANGATOK	1600	1800	1700	2	2600
GUWAHATI	1700	1900	1800	100	2400
HYDERABAD	600	800	700	139	1100
JAMMU	1600	1800	1700	81	2200
KOLKATA	1750	2000	1875	304	2500
LUCKNOW	1100	1200	1150	16	1600
MUMBAI	1000	1600	1300	1195	2000
PATNA	1300	1700	1500	15	2300
PUNE	1000	1400	1200	667	1600
RAIPUR	1200	1550	1500	30	2000
RANCHI	1500	1800	1700	200	2000
SHIMLA	1500	1600	1550	14	2000
SRINAGAR	1600	1900	1800	80	2500
SURAT	1000	1200	1100	230	1800
TRIVANDRUM	2000	2300	2150	20	2800

(Source: NHB)

The information contained in this document has been compiled by Agriwatch from sources believed to be reliable, such as NHB, Agmarknet, etc. and directly from traders in mandis. However, users of this data are requested to use the information with due caution and crosscheck with other sources. This document is not, and should not be construed as an offer to sell or buy any commodities. This document may not be reproduced, distributed or published without the express consent of SFAC



