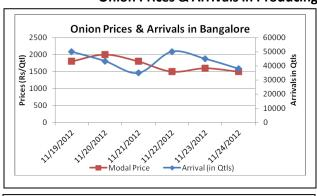
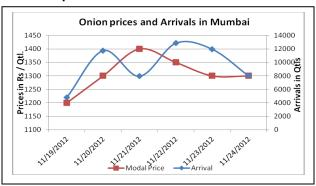
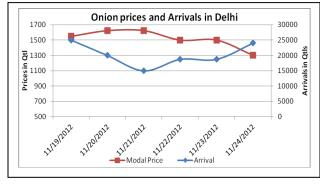
Onion Fundamentals:

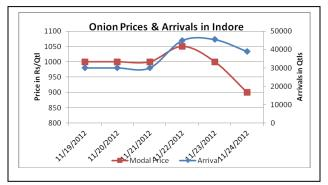
- In Belgaum (Karnataka), 95% of onion is from local region only whereas rest 5% of onion arrives in market from Maharashtra region.
- In Belgaum, most of the onion is arriving in market from local region only and it is expected that pace of arrival of fresh onion in market may decrease after 2-3 weeks which may increase the prices of onion in near future.
- In Bangalore, arrivals have decreased to 38000 quintals from 45000 quintals in last 2-3 days. Prices are irrespective of the arrivals and are hovering in the range of Rs1400-Rs 1600/ quintal.
- Meanwhile in market, kharif onion has started arriving from different producing regions like Maharashtra, Gujarat and Rajasthan. Prices are hovering between Rs 1100 to Rs 2750/ quintal across the country.

Onion Prices & Arrivals in Producing & Consumption Centers









(Source: AGRIWATCH)

Onion Prices & Arrivals in Major Mandis as on 24/11/2012

Mandi	Lasalgaon	Pimpalgaon	Pune	Mumbai	Indore	Bangalore	Belgaum
Price (in Qtl)	800-1000	-	-	1000-1600	500-1300	1400-1600	600-1700
Arrivals (in Qtl)	12000	-	-	8000	39000	38000	12750

Onion Prices & Arrivals in Major Mandis as on 23/11/2012

					,		
Mandi	Lasalgaon	Pimpalgaon	Pune	Mumbai	Indore	Bangalore	Belgaum
Price (in Qtl)	1100-1180	900-1100	1000-1400	1000-1600	500-1500	1400-1800	-
Arrivals (in Qtl)	10000	11000	6670	11950	45500	45000	-

(Source: AGRIWATCH)





Onion Prices in major markets – Mandi vs. Retail as on 24th November 2012

Centre Name	Min. Price (Rs/Qtl)	Max. Price (Rs/Qtl)	Model Price (Rs/Qtl)	Arrival (MT.)	Retail Price (Rs/Qtl)
AGRA	1000	1200	1100	25	2000
AHMEDABAD	750	1150	950	243	1700
BANGALORE	1500	1700	1600	2800	2200
BARAUT	1000	1100	1050	2	1500
BHUBANESHWAR	1500	1600	1550	250	1800
CHANDIGARH	1000	1200	1100	60	2000
CHENNAI	1800	2000	1900	480	2400
DEHRADUN	1650	1750	1725	28	2500
DELHI	625	1625	1125	1291	2000
GANGATOK	1600	1800	1700	3	2600
GUWAHATI	1800	2000	1900	80	2400
JAMMU	1600	1800	1700	108	2200
LUCKNOW	1200	1400	1300	10	1800
MUMBAI	1000	1600	1300	800	2000
PATNA	1300	1650	1575	24	2200
RAIPUR	1300	1600	1500	28	2000
RANCHI	1550	1700	1575	215	2000
SHIMLA	1400	1700	1500	14	2000
SRINAGAR	1500	1900	1700	130	2200
SURAT	1000	1200	1100	240	1800

(Source: NHB)

Disclaimer

The information contained in this document has been compiled by Agriwatch from sources believed to be reliable, such as NHB, Agmarknet, etc. and directly from traders in mandis. However, users of this data are requested to use the information with due caution and crosscheck with other sources. This document is not, and should not be construed as an offer to sell or buy any commodities. This document may not be reproduced, distributed or published without the express consent of SFAC



