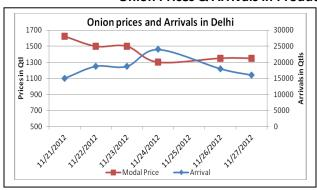
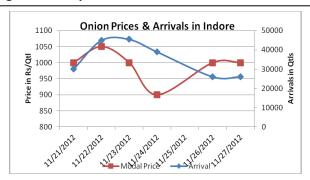
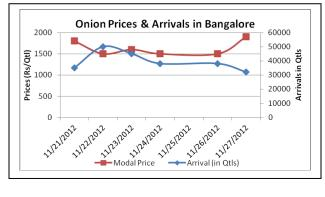
Onion Fundamentals:

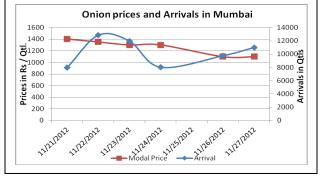
- Harvesting of kharif onion in Maharashtra, Gujarat and M.P has already started from 1st week of November and arrivals are increasing day by day and expected to be in full swing from mid December 2012.
- Maharashtra and Gujarat are late kharif onion growing areas. According to NAFED late kharif area is expected to reduced by 15- 20% in Maharashtra and 60-70% in Gujarat due to less irrigation water. Harvesting is expected from mid January 2013.
- The harvesting of kharif onion in northern states like Punjab, U.P, Bihar and West Bengal is expected to be start from December 2012.
- In Delhi, onions are hovering in the range of Rs 1250 to Rs 1600/ quintal. Fresh onions are able to fetch a price of Rs 1600/ quintal.

Onion Prices & Arrivals in Producing & Consumption Centers









(Source: AGRIWATCH)

Onion Prices & Arrivals in Major Mandis as on 27/11/2012

Mandi	Lasalgaon	Pimpalgaon	Pune	Mumbai	Indore	Bangalore	Belgaum
Price (in Qtl)	900-1000	800-1250	1100-1600	700-1500	500-1500	1600-2200	600-1700
Arrivals (in Qtl)	8000	10000	5000	11000	26000	32000	12750

Onion Prices & Arrivals in Major Mandis as on 26/11/2012

Mandi	Lasalgaon	Pimpalgaon	Pune	Mumbai	Indore	Bangalore	Belgaum
Price (in Qtl)	850-900	800-1000	1200-1700	800-1400	500-1500	1400-1600	600-1700
Arrivals (in Qtl)	7000	9000	6500	9750	26000	38000	12750

(Source: AGRIWATCH)





Onion Prices in major markets – Mandi vs. Retail as on 27th November 2012

Centre Name	Min. Price (Rs/Qtl)	Max. Price (Rs/Qtl)	Modal Price (Rs/Qtl)	Arrival (MT.)	Retail Price (Rs/Qtl)
ABOHAR	670	830	750	95	1500
AHMEDABAD	500	1000	750	242	1600
AMRITSAR	1200	1600	1400	110	2000
BARAUT	1000	1100	1050	2	1500
BHUBANESHWAR	1500	1600	1550	300	1900
CHANDIGARH	1050	1250	1150	60	2200
CHENNAI	1600	2200	1800	500	2600
GANGATOK	1500	1700	1600	3	2200
JAMMU	1600	1800	1700	108	2200
KOLKATA	1750	2000	1875	320	2700
LUCKNOW	1000	1100	1050	30	1500
MUMBAI	700	1500	1100	1100	2000
NAGPUR	1000	1625	1312	340	1800
PATNA	1400	1800	1600	75	2200
RAIPUR	1250	1600	1400	36	2000
SHIMLA	1900	2100	2000	10	2500
SRINAGAR	1700	1900	1800	130	2200
SURAT	1100	1200	1150	200	1800
TRIVANDRUM	1800	2200	2000	23	2800

(Source: NHB)

Disclaimer

The information contained in this document has been compiled by Agriwatch from sources believed to be reliable, such as NHB, Agmarknet, etc. and directly from traders in mandis. However, users of this data are requested to use the information with due caution and crosscheck with other sources. This document is not, and should not be construed as an offer to sell or buy any commodities. This document may not be reproduced, distributed or published without the express consent of SFAC



