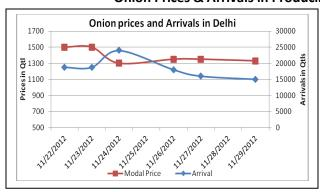
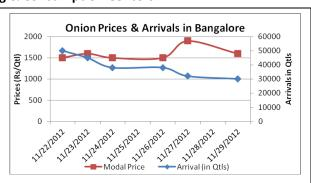
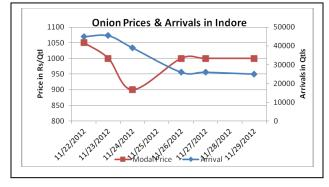
Onion Fundamentals:

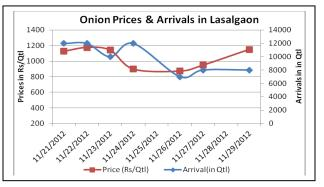
- In Delhi, approximately 80% of total arrival is fresh onion. Prices and arrivals are hovering in the range of Rs 1300- 1350/ quintal and 15000 to 18000 quintals respectively.
- In Bangalore, onion is arriving in market from local region only. 95% of onion is fresh onion whereas 5% of onion is stored onion. Prices are hovering in the range of Rs 1400 to Rs 1800/ quintal and are likely to remain stable for next few weeks.
- In Lasalgaon, average arrivals have decreased to 7500 quintal compared to 11300 quintals in last 3-4 days. According to trade sources, arrivals are expected to increase after mid December.
- The harvesting of kharif onion in northern states like Punjab, U.P, Bihar and West Bengal is expected to be start from December 2012.

Onion Prices & Arrivals in Producing & Consumption Centers









(Source: AGRIWATCH)

Onion Prices & Arrivals in Major Mandis as on 29/11/2012

Mandi	Lasalgaon	Pimpalgaon	Pune	Mumbai	Indore	Bangalore	Belgaum
Price (in Qtl)	1000-1300	1000-1350	1200-1600	900-1350	500-1500	1400-1800	600-1600
Arrivals (in Qtl)	8000	11000	5500	6550	25000	30000	10500

Onion Prices & Arrivals in Major Mandis as on 27/11/2012

Mandi	Lasalgaon	Pimpalgaon	Pune	Mumbai	Indore	Bangalore	Belgaum
Price (in Qtl)	900-1000	800-1250	1100-1600	700-1500	500-1500	1600-2200	600-1700
Arrivals (in Qtl)	8000	10000	5000	11000	26000	32000	12750

(Source: AGRIWATCH)





Onion Prices in major markets – Mandi vs. Retail as on 29th November 2012

Centre	Min. Price	Max. Price	Modal Price	Arrival	Retail Price
Name	(Rs/QtI)	(Rs/QtI)	(Rs/QtI)	(MT.)	(Rs/QtI)
ABOHAR	750	1030	890	92	1800
AGRA	1000	1200	1100	126	1800
AHMEDABAD	500	1100	800	280	1500
AMRITSAR	1100	1400	1300	120	2000
BHOPAL	700	800	750	65	900
BHUBANESHWAR	1500	1600	1550	250	1800
CHANDIGARH	800	1000	900	65	1500
CHENNAI	1800	2200	2000	450	2400
DEHRADUN	1536	1675	1625	30	2500
DELHI	1000	1625	1315	1207	2000
GANGATOK	1400	1600	1500	3	1900
GUWAHATI	1900	2100	2000	60	2600
HYDERABAD	700	900	800	112	1200
JAMMU	1600	1700	1650	81	2200
LASALGAON	1100	1300	1210	60	1500
LUCKNOW	900	1000	950	36	1400
MUMBAI	900	1350	1125	655	2000
NAGPUR	1000	1500	1250	270	1800
NASIK	1200	1400	1310	40	1600
PATNA	1300	1800	1550	45	2200
PIMALGAON	1150	1250	1210	50	1450
PUNE	1200	1500	1400	826	1800
RAIPUR	1200	1600	1400	33	2000
RANCHI	1300	1600	1500	160	2000
SHIMLA	1800	2000	1900	14	2500
SRINAGAR	1500	1900	1750	150	2200
SURAT	1000	1200	1100	210	1800
TRIVANDRUM	2000	2200	2100	35	2700

(Source: NHB)

Disclaimer

The information contained in this document has been compiled by Agriwatch from sources believed to be reliable, such as NHB, Agmarknet, etc. and directly from traders in mandis. However, users of this data are requested to use the information with due caution and crosscheck with other sources. This document is not, and should not be construed as an offer to sell or buy any commodities. This document may not be reproduced, distributed or published without the express consent of SFAC



