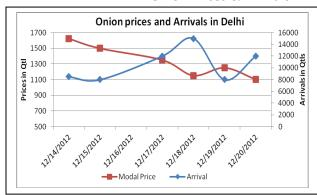
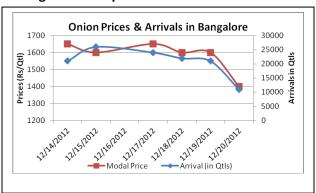
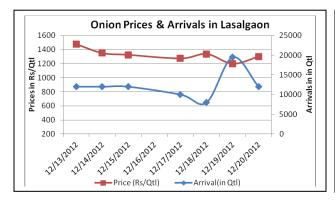
### **Onion Fundamentals:**

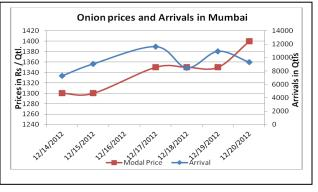
- In Bangalore, onion is arriving in market from local region and Maharashtra region (Solapur, Ahmednagar and Nasik) which are contributing approximately 30% and 70% respectively.
- In Hyderabad, onion is coming from Karnataka and Maharashtra region which are contributing approximately 15% and 85% respectively. According to trade sources, premium quality onion from Solapur (Maharashtra) is fetching highest prices of Rs 1700/ quintal.
- In Delhi Azadpur market, arrivals have increased almost by 50% compared to previous day arrivals. But the prices were drop down by Rs 150/ quintal compared to previous day price.
- Meanwhile in retail market maximum prices were seen in Portblair, followed by Dimapur and Agartala at Rs 3400, Rs 3000 and rs 2800/ quintal respectively.

## **Onion Prices & Arrivals in Producing & Consumption Centers**









(Source: AGRIWATCH)

# Onion Prices & Arrivals in Major Mandis as on 19/12/2012

Mandi	Lasalgaon	Pimpalgaon	Pune	Mumbai	Indore	Bangalore	Belgaum
Price (in Qtl)	900-1400	1000-1150	1400-1700	1200-1600	-	1200-1600	900-1900
Arrivals (in Qtl)	17000	25000	7000	9300	-	11000	5000

#### Onion Prices & Arrivals in Major Mandis as on 19/12/2012

Mandi	Lasalgaon	Pimpalgaon	Pune	Mumbai	Indore	Bangalore	Belgaum
Price (in Qtl)	1000-1400	1000-1150	1200-1300	1100-1600	500-1300	1400-1800	900-1900
Arrivals (in Qtl)	19500	25000	7000	10950	36000	21000	5000

(Source: AGRIWATCH)







Onion Prices in major markets – Wholesale vs. Retail as on 20<sup>th</sup> December 2012

Centre	Wholesale Prices (Rs/	Retail Price	Centre	Wholesale Prices (Rs/	Retail Price (Rs/ kg)	
NORTH ZONE	qtl)	(Rs/kg)	EAST ZONE	qtl)		
	1200	1.1		ND	ND	
CHANDIGARH	1300	14	PATNA	NR 1000	NR	
DELHI	1000	20	BHAGALPUR	1000	12	
HISAR	1800	20	RANCHI	NR	NR	
KARNAL	1300	15	BHUBANESHWAR	1850	22	
SHIMLA	NR	22	CUTTACK	1800	22	
MANDI	NR	18	SAMBALPUR	1700	20	
SRINAGAR	NR	20	KOLKATA	1600	22	
JAMMU	1700	20	SILIGURI	1900	22	
AMRITSAR	1700	21	NORTH-EAST ZONE			
LUDHIANA	1500	20	ITANAGAR	NR	NR	
BATHINDA	1200	18	GUWAHATI	1800	24	
LUCKNOW	NR	NR	SHILLONG	2400	26	
KANPUR	NR	NR	AIZWAL	NR	30	
VARANASI	NR	NR	DIMAPUR	2300	30	
AGRA	NR	NR	AGARTALA	2300	28	
DEHRADUN	1500	21	SOUTH ZONE			
WEST ZONE			PORT BLAIR	2850	34	
RAIPUR	1300	15	HYDERABAD	1700	19	
PANAJI	NR	NR	VIJAYWADA	1750	19	
AHMEDABAD	NR	NR	BENGALURU	1900	21	
RAJKOT	NR	NR	DHARWAD	1900	21	
BHOPAL	1000	12	T.PURAM	NR	NR	
INDORE	NR	NR	ERNAKULAM	NR	NR	
GWALIOR	1000	12	KOZHIKODE	NR	NR	
JABALPUR	NR	NR	PUDUCHERRY	2000	22	
MUMBAI	1350	19	CHENNAI	1800	22	
NAGPUR	933	20	DINDIGUL	1700	20	
JAIPUR	1000	18	THIRUCHIRAPALLI	NR	NR	

(Source: State Civil Supplies Dept)

#### Disclaime

The information contained in this document has been compiled by Agriwatch from sources believed to be reliable, such as NHB, Agmarknet, etc. and directly from traders in mandis. However, users of this data are requested to use the information with due caution and crosscheck with other sources. This document is not, and should not be construed as an offer to sell or buy any commodities. This document may not be reproduced, distributed or published without the express consent of SFAC



