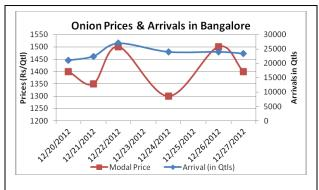
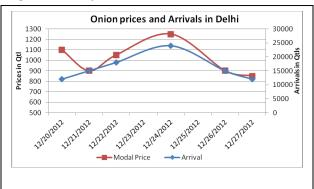
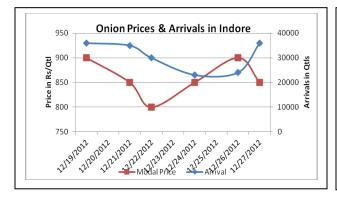
Onion Fundamentals:

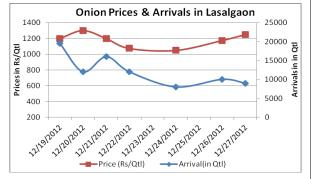
- According to trade sources, wholesale prices in Chennai hovered above Rs 2,000 per quintal with retail prices between Rs 2600-3000/ quintal.
- In Delhi, the price of onion in retail market ranged between Rs 20-25 per kg. According to trade sources, difference between retail and wholesale price is approximately 100%-150% which means consumer is paying almost double in retail market.
- In Delhi, wholesale prices are around Rs 1100/ quintal which is almost 60-70% higher compared to previous year whole sale prices at same time. This increase in price is due to less production in kharif season because of less rain this year.
- In Lasalgaon, arrivals are hovering around 10000-14000 quintals in last 2-3 days but average prices have increased to Rs 1250/ quintal from 1140/ quintal.

Onion Prices & Arrivals in Producing & Consumption Centers









(Source: AGRIWATCH)

Onion Prices & Arrivals in Major Mandis as on 27/12/2012

Mandi	Lasalgaon	Pimpalgaon	Pune	Mumbai	Indore	Bangalore	Belgaum
Price (in Qtl)	1100-1400	1150-1200	1000-1300	1100-1500	500-1200	1200-1600	500-1600
Arrivals (in Qtl)	14000	19000	8000	7400	36000	25000	5000

Onion Prices & Arrivals in Major Mandis as on 26/12/2012

Mandi	Lasalgaon	Pimpalgaon	Pune	Mumbai	Indore	Bangalore	Belgaum
Price (in Qtl)	1000-1350	1100-1130	800-1500	1100-1500	500-1300	1400-1600	500-1600
Arrivals (in Qtl)	10000	18000	6768	7650	24000	23400	5000

(Source: AGRIWATCH)





Onion Prices in major markets – Wholesale vs. Retail as on 27th December 2012

Centre	Wholesale Prices (Rs/ qtl)	Retail Price (Rs/ kg)	Centre	Wholesale Prices (Rs/ qtl)	Retail Price (Rs/ kg)
NORTH ZONE			EAST ZONE		
CHANDICADU	1222		5.4.7.1.4	1600	18
CHANDIGARH	1300	14	PATNA	1600	
DELHI	975	22	BHAGALPUR	1800	20
HISAR	1800	20	RANCHI	NR	22
KARNAL	1300	15	BHUBANESHWAR	1700	20
SHIMLA	1600	20	CUTTACK	1680	20
MANDI	1500	18	SAMBALPUR	1500	18
SRINAGAR	NR	25	KOLKATA	1300	18
JAMMU	1650	20	SILIGURI	1500	18
AMRITSAR	1600	20	NORTH-EAST ZONE		
LUDHIANA	NR	NR	ITANAGAR	NR	NR
BATHINDA	1200	18	GUWAHATI	1800	24
LUCKNOW	1200	15	SHILLONG	NR	NR
KANPUR	1400	16	AIZWAL	NR	NR
VARANASI	1800	20	DIMAPUR	NR	NR
AGRA	1300	15	AGARTALA	2300	22
DEHRADUN	1500	21	SOUTH ZONE		
WEST ZONE			PORT BLAIR	2500	36
RAIPUR	NR	NR	HYDERABAD	1600	18
PANAJI	NR	NR	VIJAYWADA	1733	19
AHMEDABAD	800	12	BENGALURU	2000	22
RAJKOT	1200	14	DHARWAD	1950	22
BHOPAL	1000	12	T.PURAM	4500	50
INDORE	NR	14	ERNAKULAM	4900	53
GWALIOR	NR	NR	KOZHIKODE	4200	50
JABALPUR	NR	NR	PUDUCHERRY	1800	20
MUMBAI	1300	18	CHENNAI	1600	20
NAGPUR	955	19	DINDIGUL	1700	20

(Source: State Civil Supplies Dept)

Disclaime

The information contained in this document has been compiled by Agriwatch from sources believed to be reliable, such as NHB, Agmarknet, etc. and directly from traders in mandis. However, users of this data are requested to use the information with due caution and crosscheck with other sources. This document is not, and should not be construed as an offer to sell or buy any commodities. This document may not be reproduced, distributed or published without the express consent of SFAC



