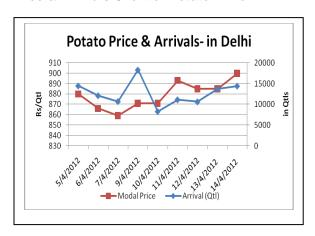
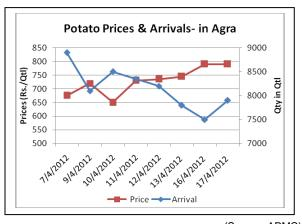
Potato Fundamentals:

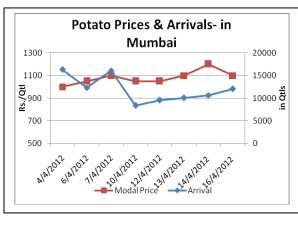
- Prices in metro cities like Delhi and Kolkata have increased 80-90% on a yearly basis. At present, in Delhi & Kolkata, potatoes are sold in the range of Rs 900-1000/Qtl which was available in the range of Rs 500-600/Qtl at the same time last year
- Demand is stable and expected to increase further.
- Farmers and cold store owners are selling potatoes in small quantity in anticipation further price rise.
- Farmers are interested to release their stocks in the range of 1200-1400/Qtl
- In Agra divison, cold storages have been filled up to 80-85% this year. In Agra divison, there are 440 potato cold stores with storage capacity of 38.5 Lakh tons.
- Meanwhile, the retail prices are hovering between Rs. 900 to Rs 2000/Qtl. The highest retail price of Rs. 2000/Qtl was recorded in Shimla and Gangtok.

Price & Arrivals Chart of Potato in Delhi



Prices & Arrivals Chart of Potato in Agra





(Source: APMC)

Outlook

Prices are likely to increase further due to lower supply from cold storages in UP. Looking at demand in summer season, farmers are expecting better realization in near future. As per technical price chart, prices in Agra Mandi could touch 900-1000/Qtl in the near future. At the MCX, potato futures prices for May delivery is already trading around 1100/Qtl

Potato Prices & Arrivals in UP Mandis as on 18/04/2012

| Mandi | Agra | Khandauli | Aligarh | Khair | Shikhohabad | Sirsaganj | Farrukhabad |
|-------------------|----------|---------------|---------------|--------------|-------------|-----------|-------------|
| Price (in QtI) | 700-1000 | 1000- 1100 | 1100- 1200 | 850- 1000 | 900-1100 | 900-1000 | 800-1000 |
| Arrivals (in Qtl) | 1500 | 3000 | 400 | NA | NA | 100 | 1600 |





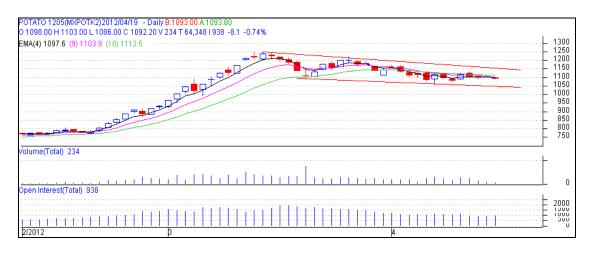
18 April, 2012

Potato Prices & Arrivals in UP Mandis as on 17/04/2012

| Mandi | Agra | Khandauli | Aligarh | Khair | Shikhohabad | Sirsaganj | Farrukhabad |
|-------------------|---------|-----------|---------------|---------|-------------|-----------|-------------|
| Price (in Qtl) | 700-900 | 950-1040 | 1000- 1200 | 850-900 | 900-1100 | 900-1000 | 750-900 |
| Arrivals (in Qtl) | 1800 | NA | 450 | 100 | NA | 200 | 4500 |

(Source: Agriwatch)

Technical Analysis- MCX Potato May Contract



As visible in above chart, May future at MCX is in consolidation phase and trading in range of Rs 1150-1050 in last 10-15 trading session. Volumes have also reduced as market is uncertain of further price direction at this level. Break of either side of above price range will decide further price movement

Potato Prices of Fresh Variety - Mandi vs. Retail as on 18 April 2012

| S. | Centre Name | Mandi Min Price | Mandi Max Price | Mandi Avg. Price | Arrival | Retail Price |
|-----|--------------|--------------------|--------------------|---------------------|---------|-----------------|
| No. | | (Rs/Qtl) | (Rs/QtI) | (Rs/QtI) | (MT.) | (Rs/QtI) |
| 1 | AGRA | 760 | 890 | 825 | 120 | 1200 |
| 2 | AHMEDABAD | 850 | 1150 | 1000 | 321 | 1300 |
| 3 | AMRITSAR | 600 | 700 | 650 | 38 | 1000 |
| 4 | BARAUT | 1000 | 1100 | 1050 | 18 | 1400 |
| 5 | BHOPAL | 650 | 750 | 700 | 140 | 900 |
| 6 | BHUBANESHWAR | 750 | 850 | 800 | 600 | 1050 |
| 7 | CHANDIGARH | 812 | 938 | 875 | 65 | 1500 |
| 8 | CHENNAI | 1200 | 1400 | 1300 | 300 | 1800 |
| 9 | GANGATOK | 750 | 1350 | 1050 | 2 | 2000 |
| 10 | GUWAHATI | 850 | 900 | 870 | 260 | 1200 |
| 11 | HYDERABAD | 800 | 1000 | 900 | 163 | 1400 |
| 12 | JAIPUR | 700 | 800 | 755 | 230 | 1200 |





Market Intelligence System

Daily Potato Report

18 April, 2012

| 13 | JAMMU | 1000 | 1200 | 1100 | 54 | 1400 |
|----|----------|------|------|------|------|------|
| 14 | KOLKATA | 1000 | 1020 | 1010 | 360 | 1200 |
| 15 | LUCKNOW | 750 | 850 | 800 | 36 | 1100 |
| 16 | MUMBAI | 1000 | 1250 | 1100 | 1120 | 1200 |
| 17 | MUMBAI | 1100 | 1350 | 1200 | 0 | 1500 |
| 18 | NAGPUR | 750 | 1050 | 900 | 280 | 1400 |
| 19 | SHIMLA | 1500 | 1700 | 1600 | 28 | 2000 |
| 20 | SRINAGAR | 1000 | 1150 | 1100 | 170 | 1700 |
| 21 | SURAT | 1000 | 1200 | 1100 | 200 | 1600 |

(Source: NHB)

Disclaime

The information contained in this document has been compiled by Agriwatch from sources believed to be reliable, such as NHB, Agmarknet, etc. and directly from traders in mandis. However, users of this data are requested to use the information with due caution and crosscheck with other sources. This document is not, and should not be construed as an offer to sell or buy any commodities. This document may not be reproduced, distributed or published without the express consent of SFAC



