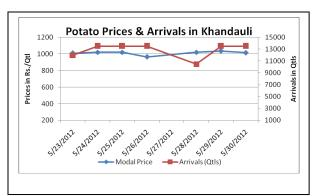
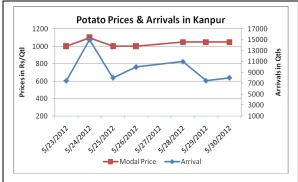
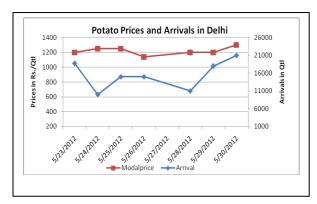
Potato Fundamentals:

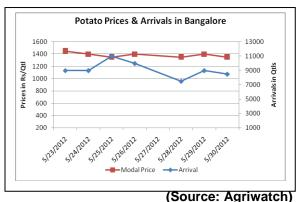
- In Delhi, potato prices and arrivals both have increased because of higher demand as prices of green vegetables have started rising.
- In Jalandhar, supply of fresh potato is almost over and around 20% cold storage potato is also released in the market.
- In Samastipur (Bihar) district 95% of potato is locally produced and are supplied to nearby area like Begusarai and Nepal border.
- As per trader's information, potato prices could rise in northern India due to additional demand during marriage season in June month.

Potato Prices & Arrivals in Producing & Consumption Centers









Potato Prices & Arrivals in UP Mandis as on 30/5/2012

Mandi	Agra	Khandauli	Aligarh	Sadabad	Shikhohabad	Kanpur	Farrukhabad
Price (in Qtl)	950-1050	1000-1030	1000- 1200	625-650	940-1080	1000-1100	980-1100
Arrivals (in Qtl)	600	13500	400	5000	350	8000	NA

Potato Prices & Arrivals in UP Mandis as on 29/5/2012

Mandi	Agra	Khandauli	Aligarh	Sadabad	Shikhohabad	Kanpur	Farrukhabad
Price (in Qtl)	800-1000	1035	900- 1000	650-700	900-1040	1000-1100	900-1000
Arrivals (in Qtl)	450	13500	350	5000	250	7500	NA

(Source: Agriwatch)





Potato Futures Prices at MCX as on 29th May 2012

Symbol	Exchange	Delivery Center	Expiry Date	Today's Close Price	Prev Close Price	Net Change	Today's Open Interest	Previous Day Open Interest	Change
POTATO	MCX	Agra	15-Jun-12	1066	1061.8	4.2	13020	13260	-240.00
POTATO	MCX	Agra	14-Jul-12	1100	1099.2	.8	12090	11550	540.00
POTATOTRWR	MCX	Tarkeshwar	15-Jun-12	929.9	918.4	11.5	7830	7560	270.00
POTATOTRWR	MCX	Tarkeshwar	14-Jul-12	967.6	950	17.6	4590	4890	-300.00
					Total		37530	37260	270.00

Potato Futures Prices at NCDEX as on 29th May 2012

Symbol	Exchange	Delivery Center	Expiry Date	Today's Close Price	Prev Close Price	Net Change	Today's Open Interest	Previous Day Open Interest	Change
POTATO	NCDEX	Agra	20-Jun-12	983.4	977	6.40	3645	4275	-630
POTATO	NCDEX	Agra	20-Jul-12	1053.1	1048.1	5.00	2730	2715	15
					Total		6375	6990	-615

Technical Analysis - Potato- June Contract at MCX



On the Futures market, MCX- June contract of Agra delivery still holds the level of 1050-60. Even, short covering is also seen at this level which is visible from decrease in Open interest and marginal increase in prices. It is likely that prices could find support here and increase further from here. Sentiment in spot market is also upbeat due to increase in demand for marriage season.





Potato Prices of Fresh Variety – Mandi vs. Retail as on 29th May 2012

	Centre Name	Mandi Min Price	Mandi Max Price	Mandi Avg. Price	Arrival	Retail Price
S. No.	Centre riume	(Rs/QtI)	(Rs/Qtl)	(Rs/Qtl)	(MT.)	(Rs/Qtl)
1	ABOHAR	830	1020	925	110	1500
2	AGRA	1050	1150	1100	80	1600
3	AMRITSAR	1100	1200	1150	38	1500
4	BARAUT	1200	1300	1250	17	1600
5	BHOPAL	1000	1200	1100	120	1400
6	BHUBANESHWAR	1000	1100	1050	200	1300
8	CHANDIGARH	900	1100	1000	55	1600
9	CHENNAI	1300	1500	1400	260	2000
10	DELHI	1000	1200	1100	1508	1400
12	GANGATOK	1400	1600	1500	4	1700
13	GUWAHATI	1300	1400	1360	230	1700
14	JAIPUR	850	950	905	290	1500
15	JAMMU	1200	1300	1250	54	1800
16	KANPUR	800	1000	900	1500	1500
17	KOLKATA	1040	1060	1050	459	1250
18	LUCKNOW	1000	1200	1100	34	1400
19	NAGPUR	1200	1300	1250	240	1800
20	NASIK	1100	1200	1160	80	1400
21	PATNA	1050	1150	1100	40	1500
22	PUNE	1300	1500	1400	610	1800
23	RAIPUR	1100	1200	1140	25	1500
24	RANCHI	880	1000	950	200	1300
25	SHIMLA	1300	1400	1350	20	2000
26	SRINAGAR	1170	1400	1250	120	1800
27	TRIVENDRUM	1700	2000	1850	20	2500

(Source: NHB)

Disclaimer

The information contained in this document has been compiled by Agriwatch from sources believed to be reliable, such as NHB, Agmarknet, etc. and directly from traders in mandis. However, users of this data are requested to use the information with due caution and crosscheck with other sources. This document is not, and should not be construed as an offer to sell or buy any commodities. This document may not be reproduced, distributed or published without the express consent of SFAC



